### Public Opinion Survey of Residents of Bilhorod-Dnistrovskyi

### Wave 1: May 13-28, 2019 Wave 2: August 10-September 2, 2019



### Methodology

- Both waves of this poll were conducted by <u>Rating Group Ukraine</u> on behalf of the International Republican Institute's <u>Center for Insights in Survey Research</u>.
- Both waves of this poll were conducted in Bilhorod-Dnistrovskyi through face-to-face interviews at respondents' homes May 13-28, 2019 (wave 1) and August 10-September 2, 2019 (wave 2).
- Both waves' samples consisted of 1,200 residents of Bilhorod-Dnistrovskyi aged 18 and older and eligible to vote. Samples are representative of the general population by gender and age.
- Both waves have a margin of error of  $\pm 2.8$  points. The response rate for wave one was 60.7%. The response for wave two was 59.8%.
- The distribution of the population by region of the city is based on statistical data from the Central Election Commission from the 2014 parliamentary elections, which divided the city into electoral districts.
- A multistage probability sampling method was used with the random route and last birthday methods for respondent selection.
- Both waves' samples are weighted to the distribution of Bilhorod-Dnistrovskyi's population by gender and age in accordance with data from the State Statistics Committee of Ukraine from January 1, 2018.
- Charts and graphs may not add up to 100 percent due to rounding.
- Cited bases are weighted.
- The survey was funded by the U.S. Agency for International Development (USAID).

### Frequently Cited Disaggregates

Disaggregate	Disaggregation Category	May 2019 Base	August 2019 Base
Age	18-35	n=351	n=338
	36-50	n=319	n=333
	51+	n=530	n=529
Sex	Male	n=526	n=526
	Female	n=674	n=674
Income	(6,5,4) Secure Income	n=151	n=189
	(3) Adequate Income	n=304	n=307
	(2) Subsistence Income	n=382	n=383
	(1) Food Insecure Income	n=335	n=308
Oct. 2019 Elections	Likely Voters	-	n=996

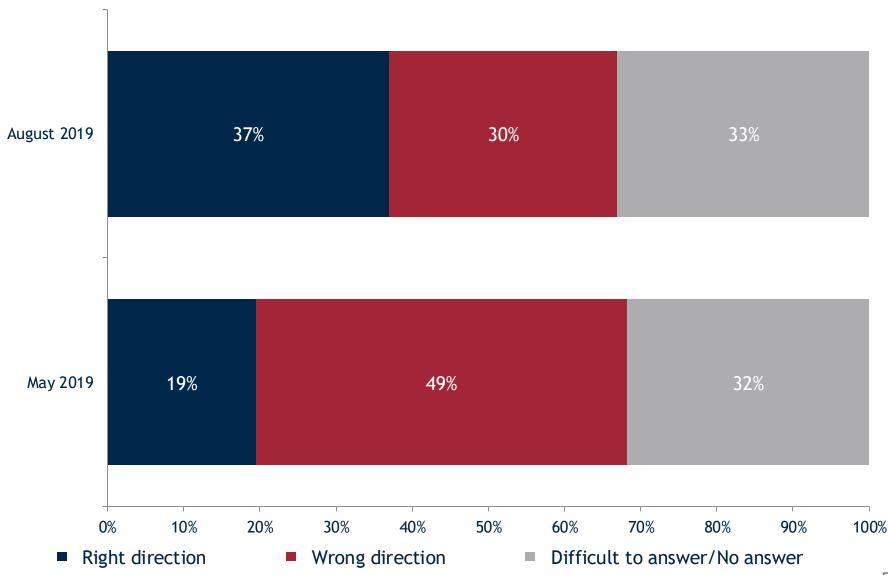
*Note:* Income descriptions are shortened response descriptions for the question "What can you say about the financial situation of your family?"

- (6) I can buy anything at any time.
- (5) We have enough money for food, clothes, shoes, and expensive purchases, but we need to save or borrow money for purchases like a car or an apartment.
- (4) We have enough money for food, clothing, shoes, and other purchases, but we need to save or borrow money for purchasing more expensive things (e.g., appliances).
- (3) We have enough money for food and necessary clothing and shoes, but we need to save or borrow money for other purchases like a good suit, a mobile phone, or a vacuum cleaner.
- (2) We have enough money for food, but we need to save or borrow money for buying clothes and shoes.
- (1) We need to save money for food.
- Difficult to answer/no answer

### **Moods and Attitudes**

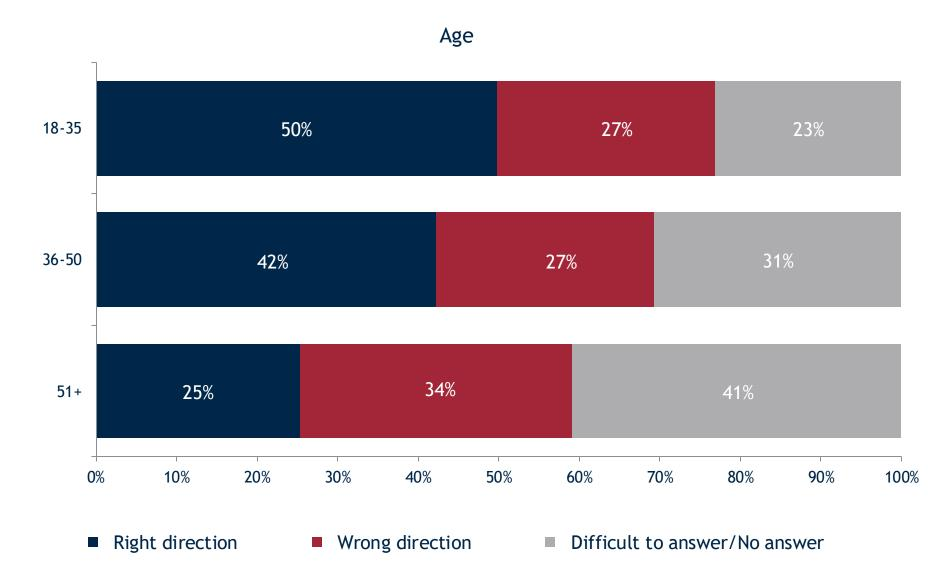


### Generally speaking, do you think that things in Ukraine are going in the right direction or wrong direction?



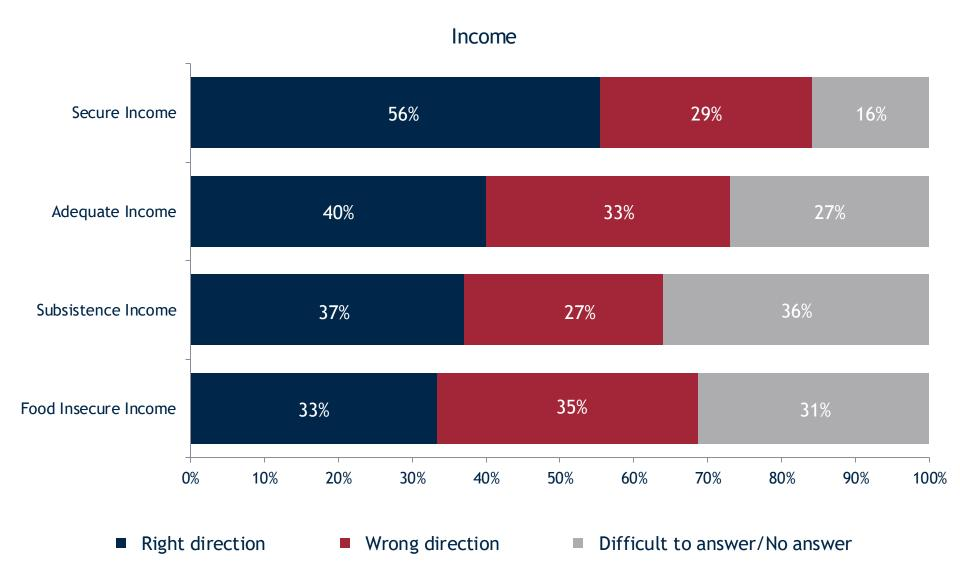
#### August 2019

## Generally speaking, do you think that things in Ukraine are going in the right direction or wrong direction?

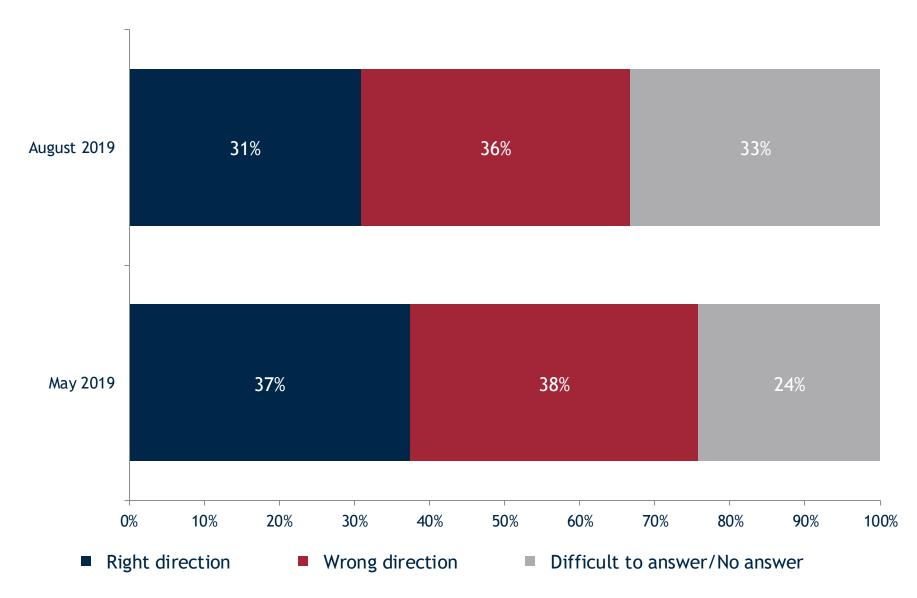


#### August 2019

## Generally speaking, do you think that things in Ukraine are going in the right direction or wrong direction?

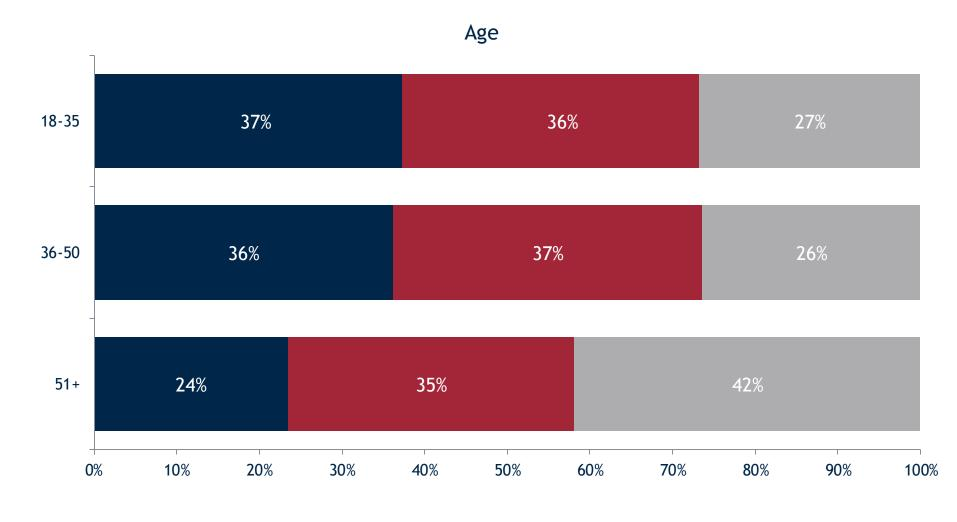


Generally speaking, do you think that things in Bilhorod-Dnistrovskyi are going in the right direction or wrong direction?



#### August 2019

Generally speaking, do you think that things in Bilhorod-Dnistrovskyi are going in the right direction or wrong direction?



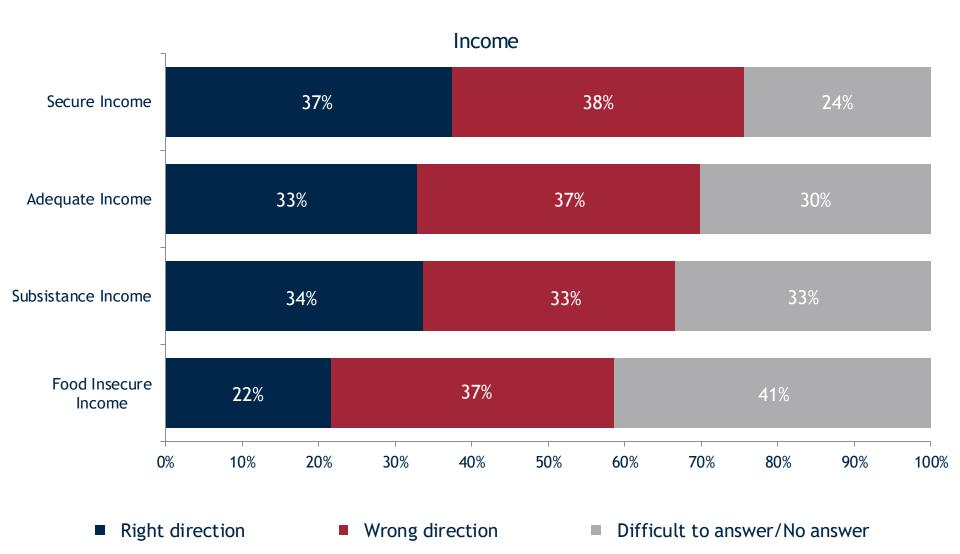
Right direction

Wrong direction

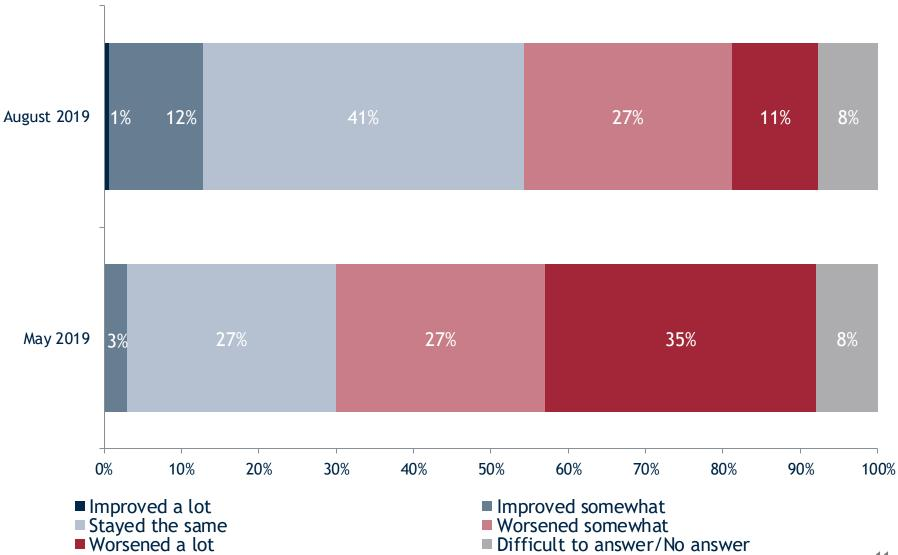
Difficult to answer/No answer

#### August 2019

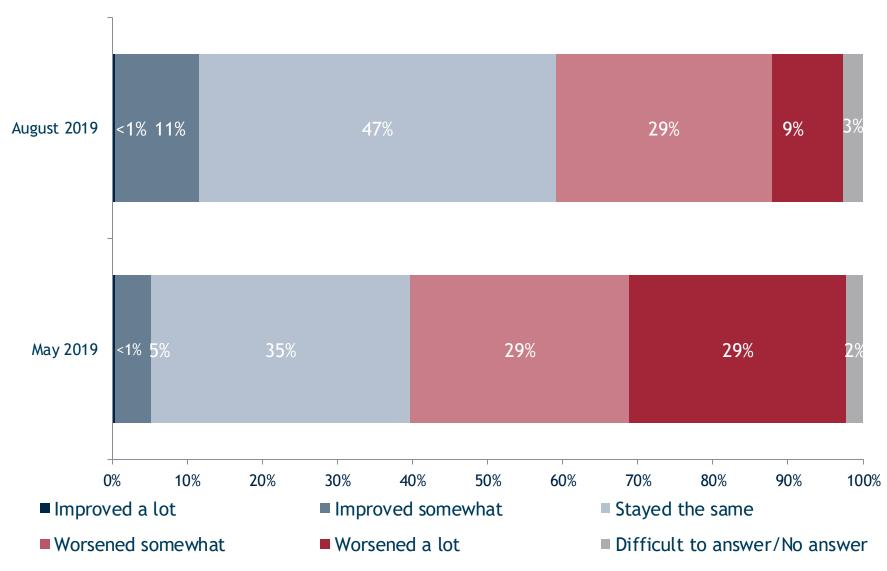
Generally speaking, do you think that things in Bilhorod-Dnistrovskyi are going in the right direction or wrong direction?



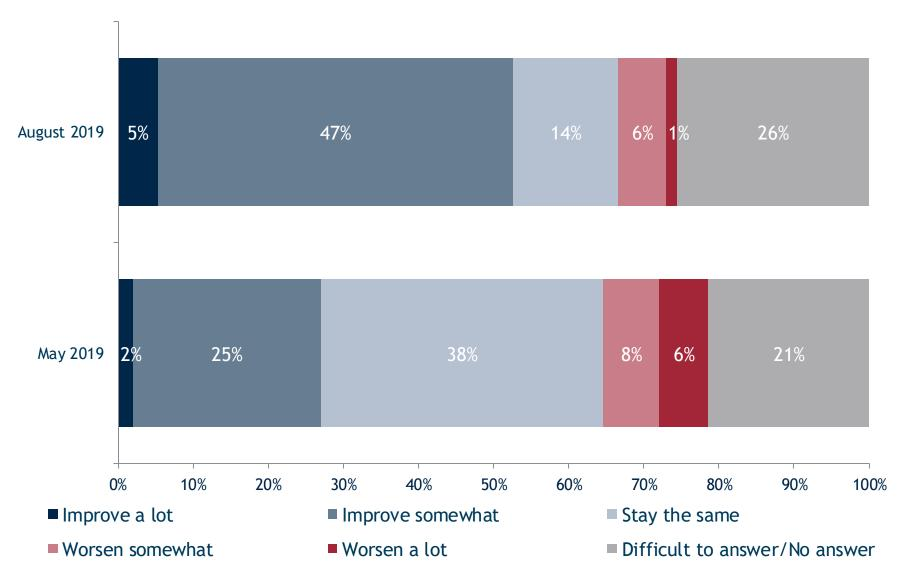
# Over the last 12 months, how has the economic situation in Ukraine changed?



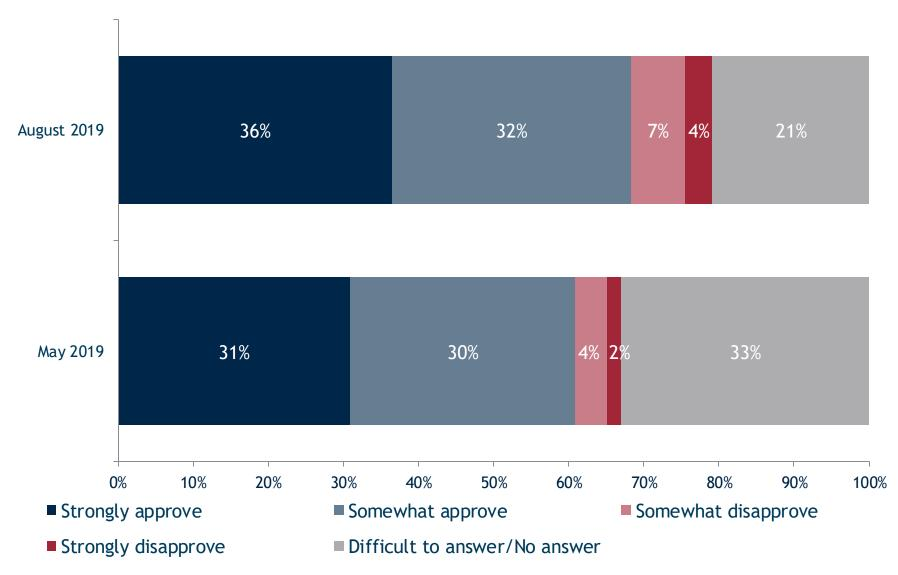
## Over the last 12 months, how has the economic situation of your household changed?



## In the next 12 months, how do you expect the economic situation in Ukraine to change?



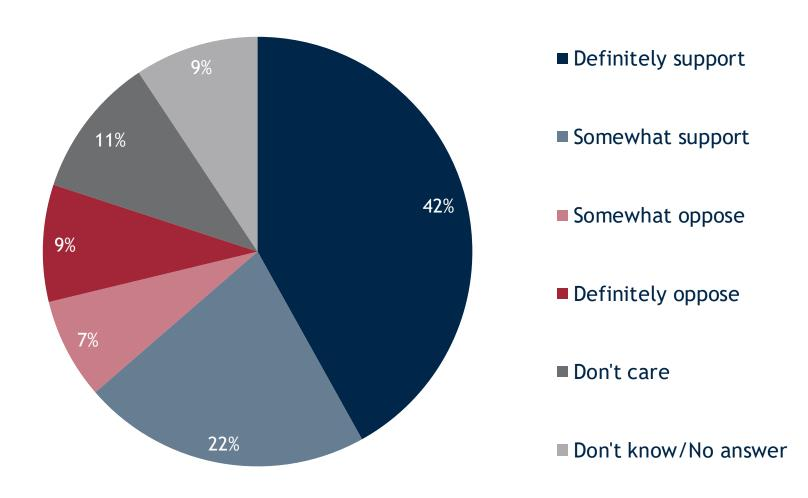
#### Do you approve or disapprove the activities of the newly elected President of Ukraine Volodymyr Zelenskyy?



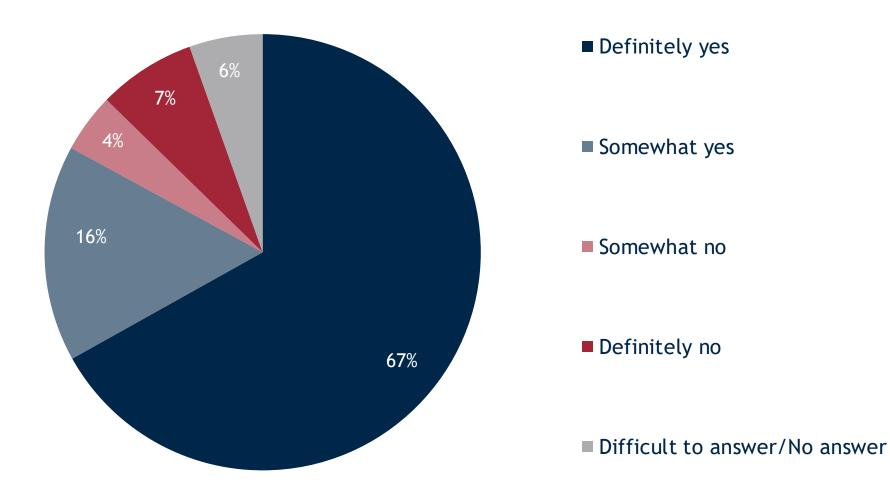
# Local Elections



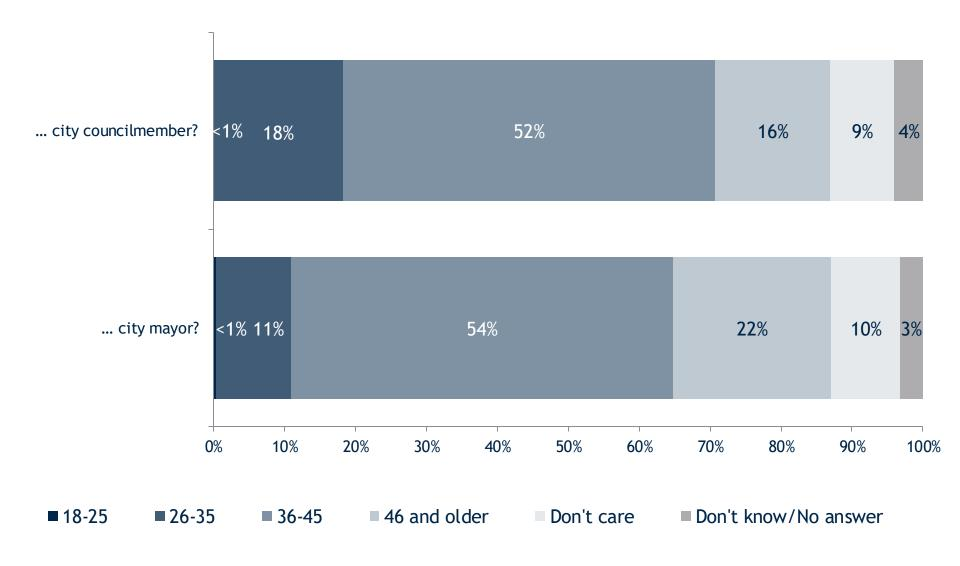
Do you support or oppose the idea of dissolving local councils and conducting early local elections in October of this year?



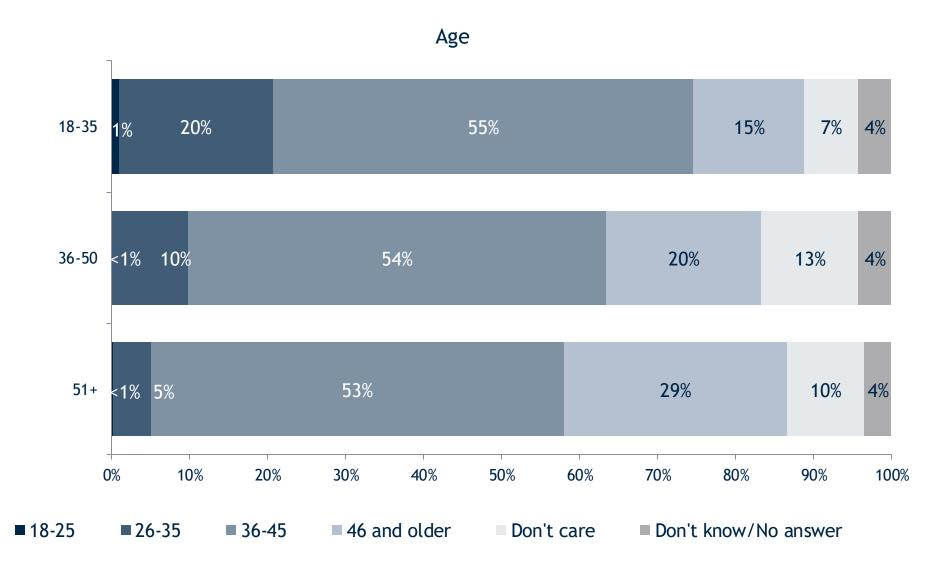
#### If early local elections are held in October 2019, do you intend to vote?



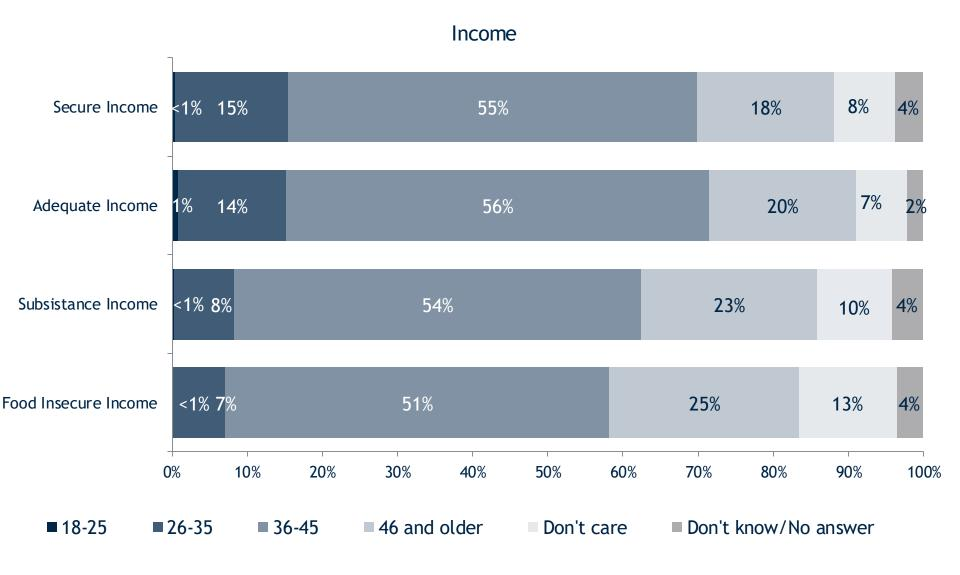
### In your opinion, which is the best age for being a ...



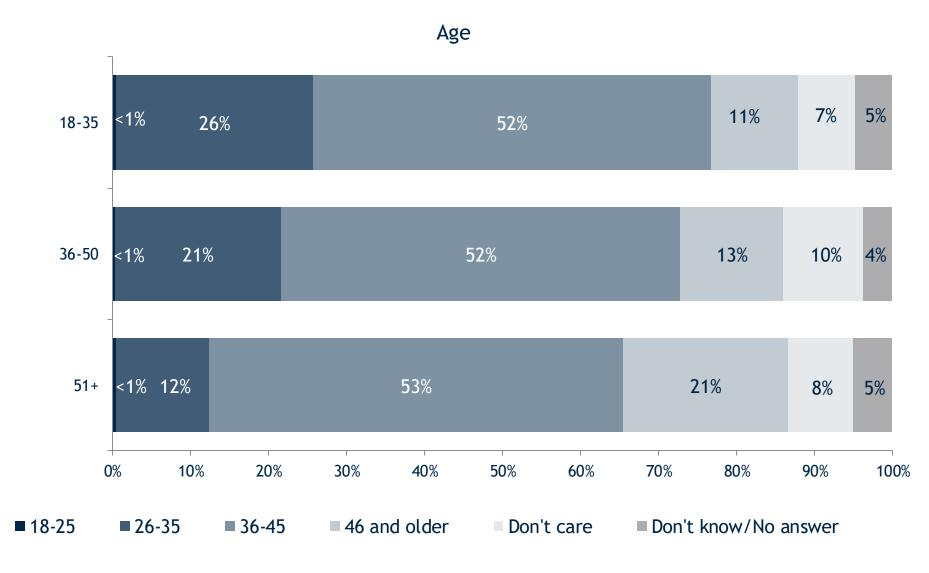
#### In your opinion, which is the best age for being a city mayor?



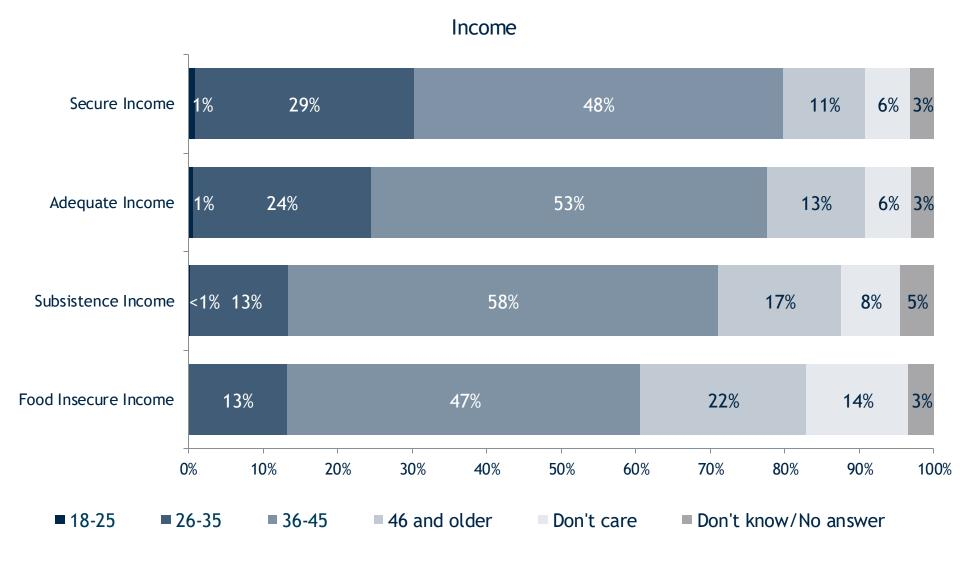
### In your opinion, which is the best age for being a city mayor?



#### In your opinion, which is the best age for being a city councilmember?



#### In your opinion, which is the best age for being a city councilmember?



#### 22

### Assessment of the Quality of Public Goods and Services



#### May 2019

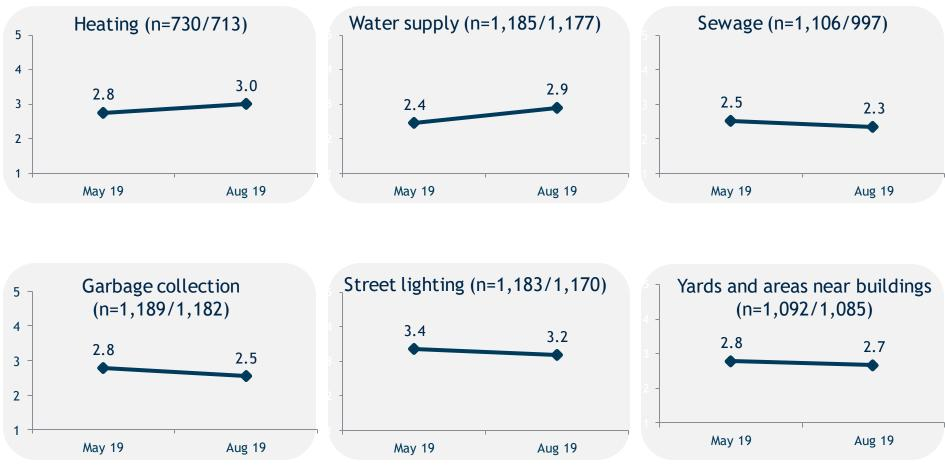
### How would you rate the quality of each of the following services and/or public goods that are available in your city?

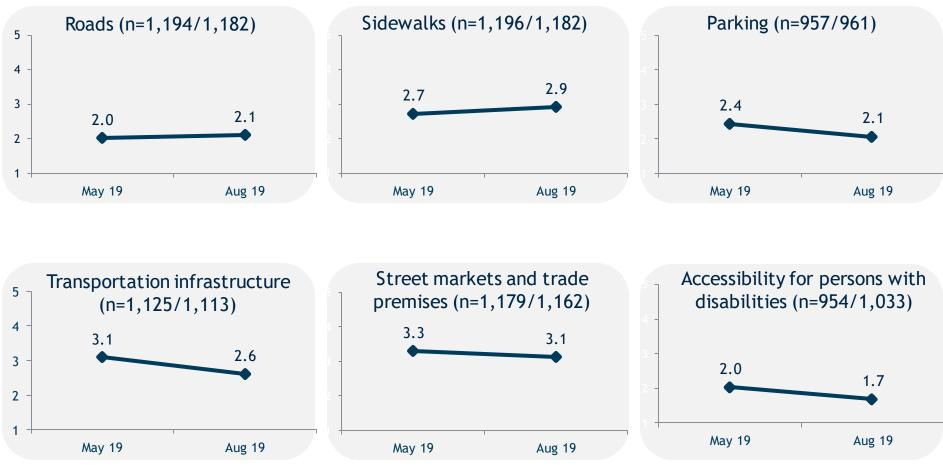
Street lighting	7%	6 37%		41%	12%	2% <mark>1</mark> %
Public parks and gardens	4%	34%		47%	10	9% 2 <mark>%</mark> 3%
Street markets and trade premises	5%	32%		52%		9%1% <mark>2</mark> %
Kindergartens	2%	24%	53%		<mark>6% 1</mark> %	13%
Transportation infrastructure/Public transport	3%	23%	50%		14% 4	% 6%
Schools	2%	24%	56%		5% <1%	12%
Trash collection	2%	20%	39%		31%	8% 1%
Universities, technical institutes, colleges	1%	20%	58%		6% <mark>1</mark> % 1	5%
Sport facilities (stadiums, sport clubs, etc.)	1%	18%	51%		12% <mark>2</mark> % 1	6%
Culture premises (concert halls, libraries, etc.)	<mark>1</mark> %	17%	54%		7% <mark>2</mark> % 19	9%
Sidewalks	1%	15%	48%		27%	8%<1%
Water supply	1%	14% 30%		39%		I6% 1%
Sewage	1%	12% 35%		<b>29</b> %	15%	8%
Yards and areas near buildings	-		49%	2	5% 4%	<b>9</b> %
Medical institutions	-			32%	11%	5%
Heating	· -	11% 27%		7%	39%	
Parking			33%			0%
Environment	-			35%	8%	8%
Police activities			39%	12		
Roads	-	5% 18%	49%		27%	1%
Accessibility for persons with disabilities	-	5% 14%	39%	22%	21	
Industrial zones/Industrial development		2% 20%	34%	3	6%	7%
	0%	20%	40%	60%	80%	100%
■Excellent ■Good ■Average	B	Bad Terrible	Difficu	lt to answer	/No answe	r

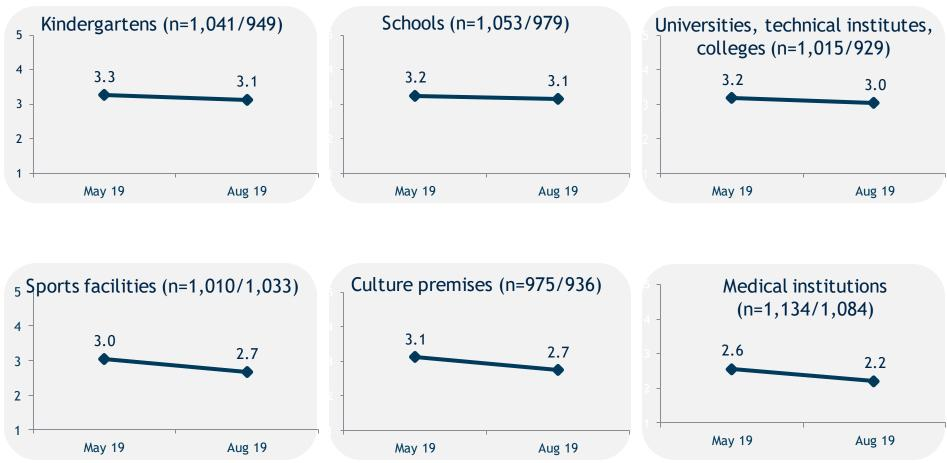
#### August 2019

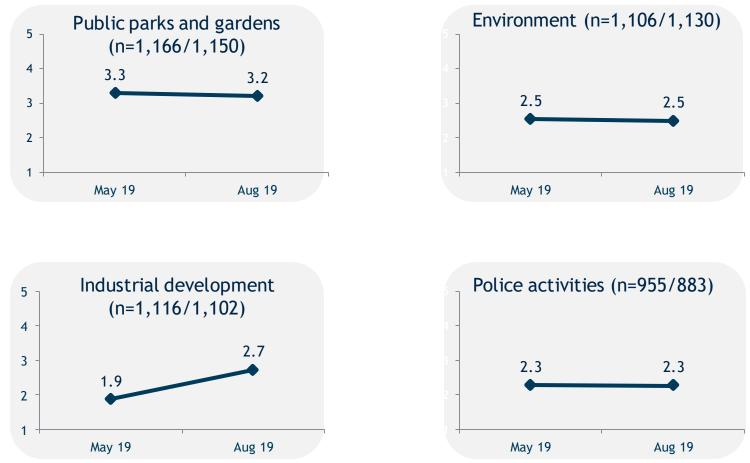
# How would you rate the quality of each of the following services and/or public goods that are available in Bilhorod-Dnistrovskyi?

Street lightir	ng <mark>3%</mark>		35%			39%		16	5%	4% 29
Public parks and garder	ns <u>2</u> %		34%			42%			14%	<mark>3%</mark> 4%
Water supp	ly _1%		34%			30%		21%	1	2% 2%
Street markets and trade premise	es <u>3%</u>		27%			47%		1	6%	<mark>3%</mark> 3%
Sidewall	ks <mark>3%</mark>	225	%		4	5%		18%		<mark>9% 2</mark> %
Schoo	ols _<1%	21%			50	%		9% <	1% 18	8%
Kindergarter	ns <u>1%</u>	21%			47%		Q	9% <mark>1</mark> %	219	0
Heatir	ng <u>6%</u>	14%		19%	13%	6 <b>7</b> %		41%		
Industrial zones / Industrial developme	nt <u>1%</u>	17%			43%			31%		7% 1%
Transportation infrastructure/Public transpo	rt <u>&lt;1%</u>	16%		36%	)		28%		13%	7%
Garbage collection	on <mark>1</mark> %	15%		36%			<b>29</b> %		17	% <mark>2</mark> %
Universities, technical institutes, college	≘s <u>&lt;1%</u>	15%			50%		10%	5 <mark>2%</mark>	23%	
Culture premises (concert halls, libraries, etc	<b>.</b> ) <u>1%</u>	13%		37%		2	1%	6%	22	%
Yards and areas near building	gs <u>1%</u>	12%		44%			27%		8%	10%
Sport facilities (stadiums, sport clubs, etc	.) _<1%	12%		42%			23%	<b>9</b> %		14%
Sewag	ge <u>&lt;1%</u>	11%	25%			28%	1	1 <b>9</b> %	1	7%
Environme	nt <u>&lt;1%</u>	10%		35%			38%		10%	6%
Police activitie			22%		25%		18%		26%	
Medical institution	ns _<1%	7%	29%			31%		24%		10%
Road	-		28%			37%		1	28%	1 <mark>%</mark>
Parking		4% 18%			37%		21%		20	)%
Accessibility for persons with disabilities		9%		37%			38%			14%
	0%		20%		40%	60	)%	80%		100
Excellent Good Average	<b>=</b> E	Bad	■ Te	rrible	= [	Difficult	to answe	er/No a	nswe	r

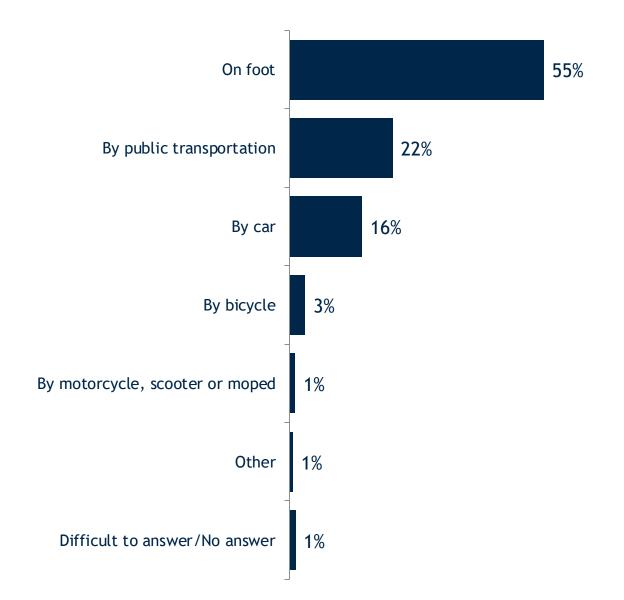








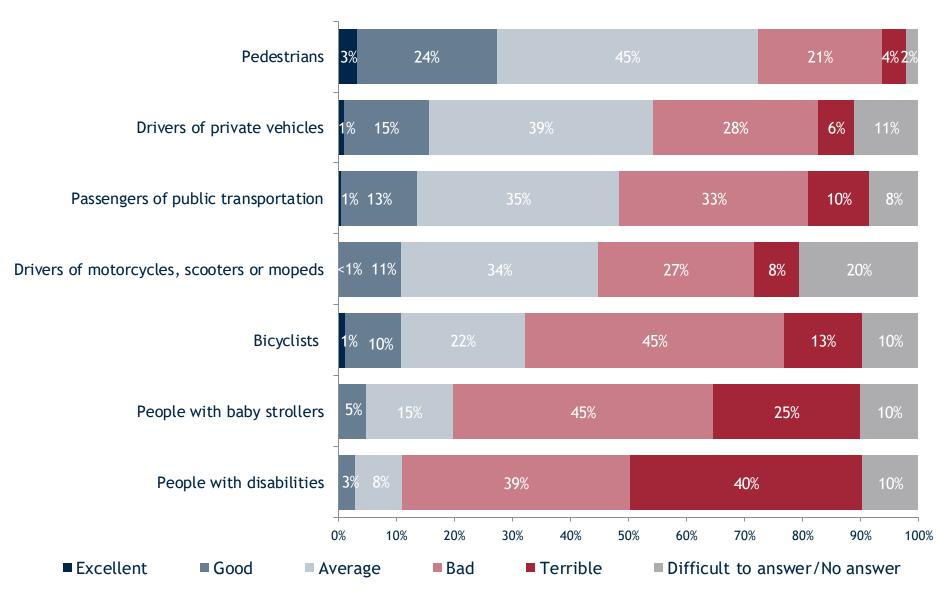
### How do you usually move around Bilhorod-Dnistrovskyi?



### How do you usually move around Bilhorod-Dnistrovskyi?

	18-35	36-50	51+	Food Insecure Income	Subsistence Income	Adequate Income	Secure Income
On foot	<b>62</b> %	51%	54%	58%	58%	55%	47%
By public transportation	16%	17%	30%	30%	23%	18%	16%
By car	18%	25%	8%	5%	11%	22%	33%
By bicycle	2%	4%	4%	3%	5%	2%	3%
By motorcycle, scooter or moped	2%	1%	1%	1%	1%	1%	1%
Other	<1%	<1%	1%	2%	1%	<1%	<1%
Difficult to answer/No answer	<1%	2%	2%	2%	1%	1%	<1%

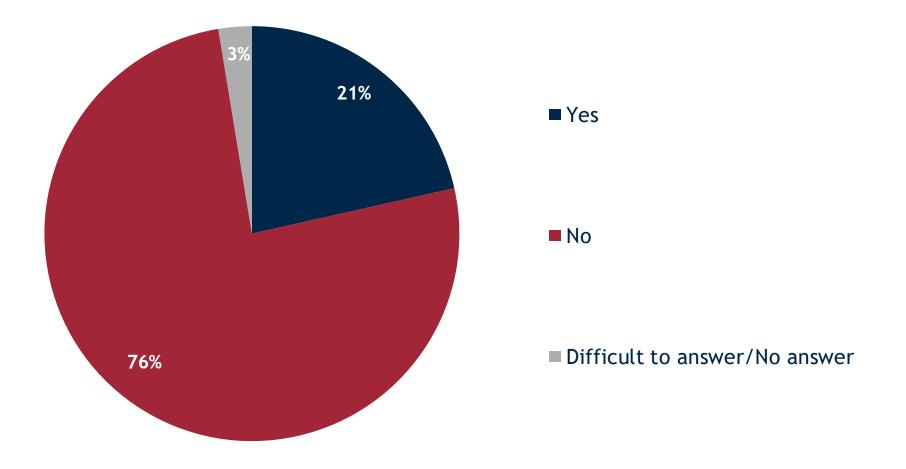
### In your opinion, how convenient is Bilhorod-Dnistrovskyi for ...?



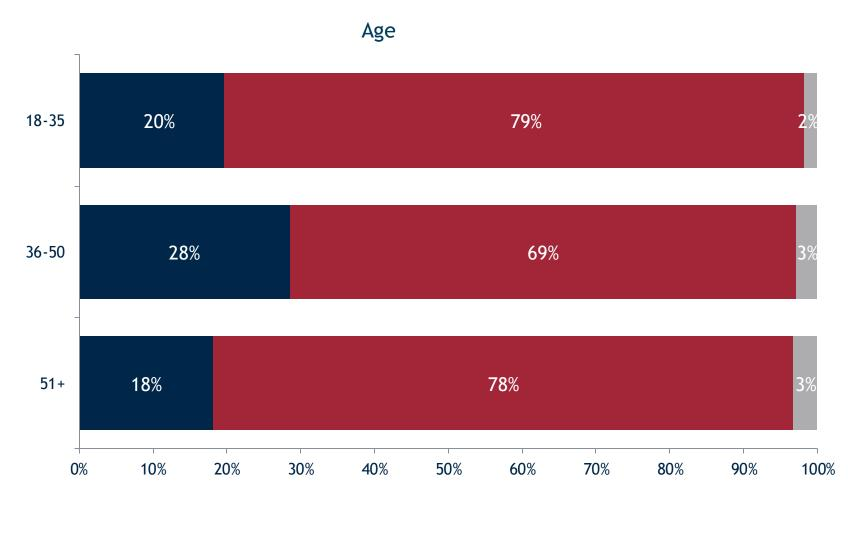
### Civic Engagement



## In the last 12 months, have you taken part in solving the problems of Bilhorod-Dnistrovskyi?



# In the last 12 months, have you taken part in solving the problems of Bilhorod-Dnistrovskyi?

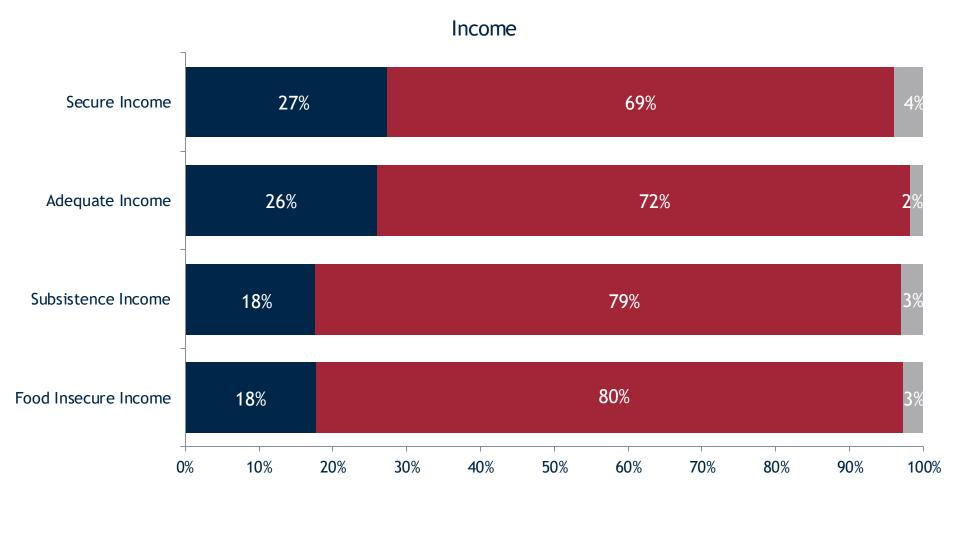


■ Yes

No

Difficult to answer/No answer

# In the last 12 months, have you taken part in solving the problems of Bilhorod-Dnistrovskyi?

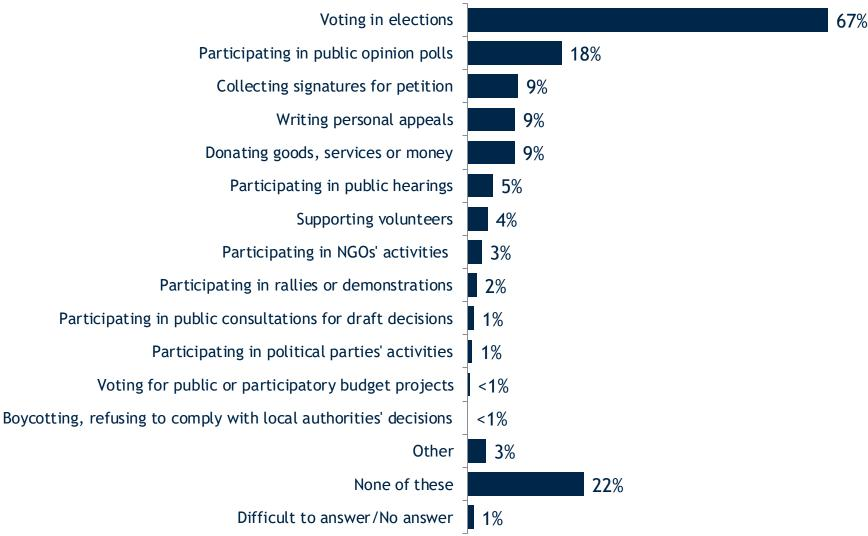


Yes

No

Difficult to answer/No answer

### Which, if any, of the following activities have you participated in?



#### **UP TO 3 RESPONSES**

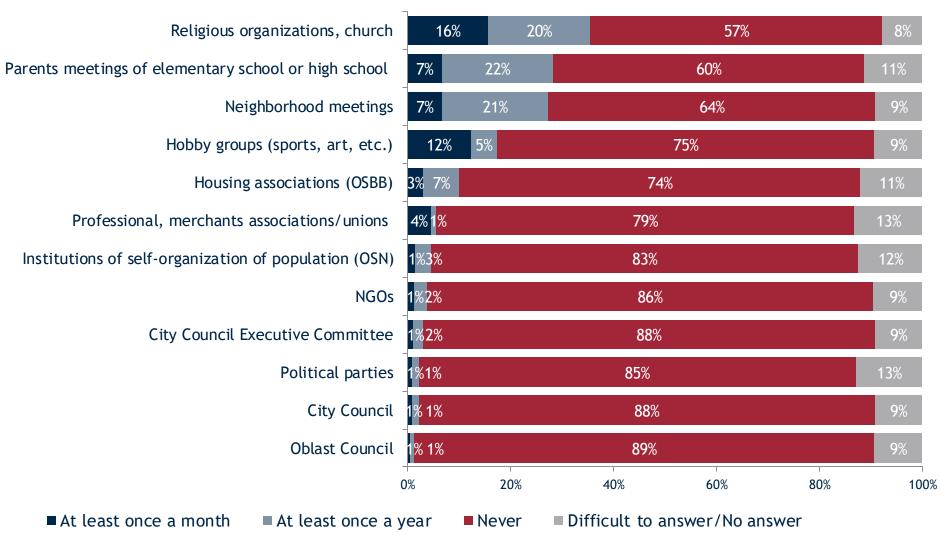
### Which, if any, of the following activities have you participated in?

#### UP TO 3 RESPONSES

	18-35	36-50	51+
Voting in elections	<b>59</b> %	70%	71%
Participating in public opinion polls	15%	17%	19%
Collecting signatures for petition	8%	11%	10%
Writing personal appeals	6%	12%	<b>9</b> %
Donating goods, services or money	11%	11%	6%
Participating in public hearings	4%	5%	5%
Supporting volunteers	5%	4%	3%
Participating in NGOs' activities	2%	3%	3%
Participating in rallies or demonstrations	2%	1%	2%
Participating in public consultations for draft decisions	2%	1%	1%
Participating in political parties' activities	<1%	2%	1%
Voting for public or participatory budget projects	1%	<1%	<1%
Boycotting, refusing to comply with local authorities' decisions	<1%	<1%	<1%
Other	4%	4%	3%
None of these	26%	<b>19</b> %	21%
Difficult to answer/No answer	1%	2%	1%

#### August 2019

# How often, if ever, do you participate in the events/meetings of the organizations and associations listed?



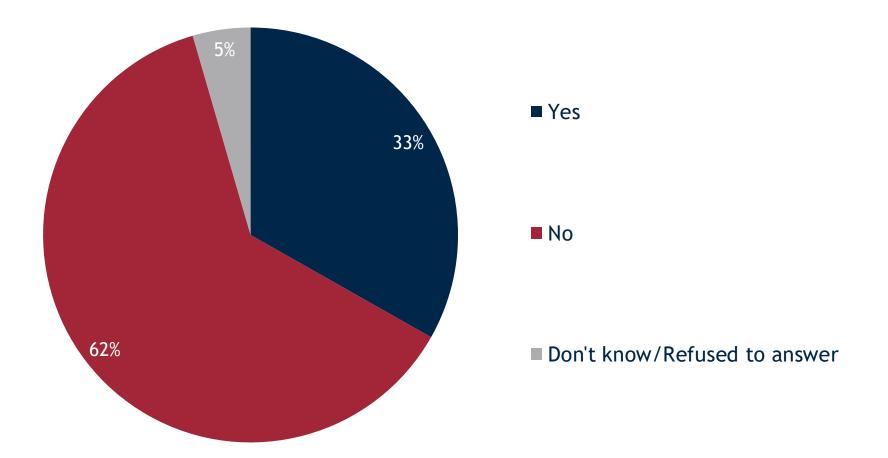
*Note:* Question originally asked with the response options: "once a week," "once a month" (now merged into at least once a month) and "3-4 times a year," "twice a year," "once a year" (now merged into at least once a year)

### **Housing Associations**



# If you live in an apartment building, do you have a housing association established there (OSBB\*)?

(Among those who live in an apartment building, n=755)

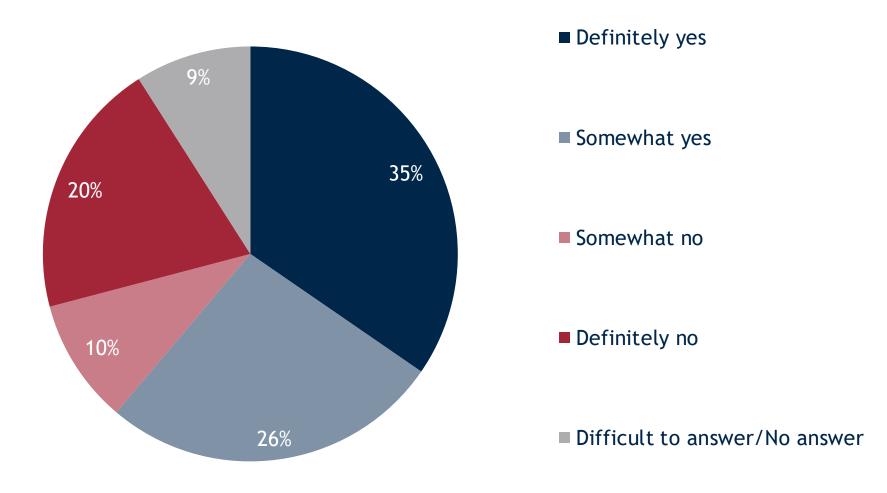


\* Association of Co-owners of Apartment Building (OSBB is the Ukrainian acronym) - a nonprofit entity established by apartment owners to manage and maintain the nonresidential premises of an apartment building, similar to a condominium association. The organization is also used for the legal registration of the owner's property rights to the apartments and adjoining territory.

#### August 2019

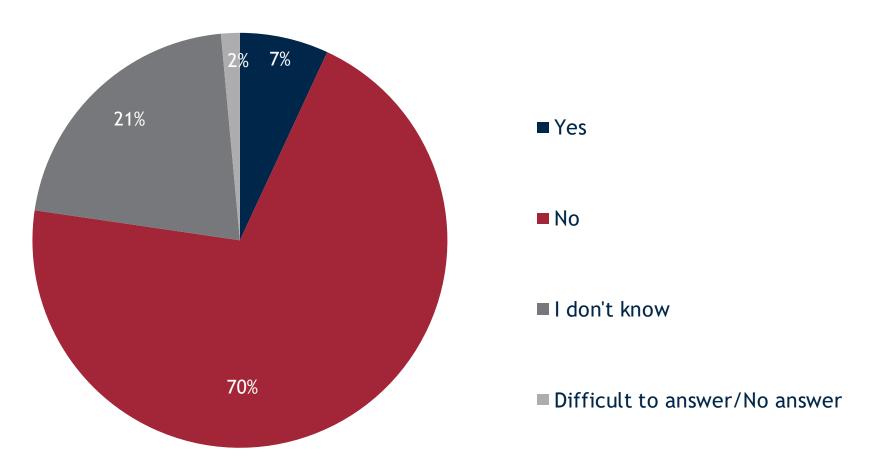
## Has the establishment of the housing association (OSBB) helped to solve problems in your building?

(Among those with OSBB in the building, n=251)



#### August 2019

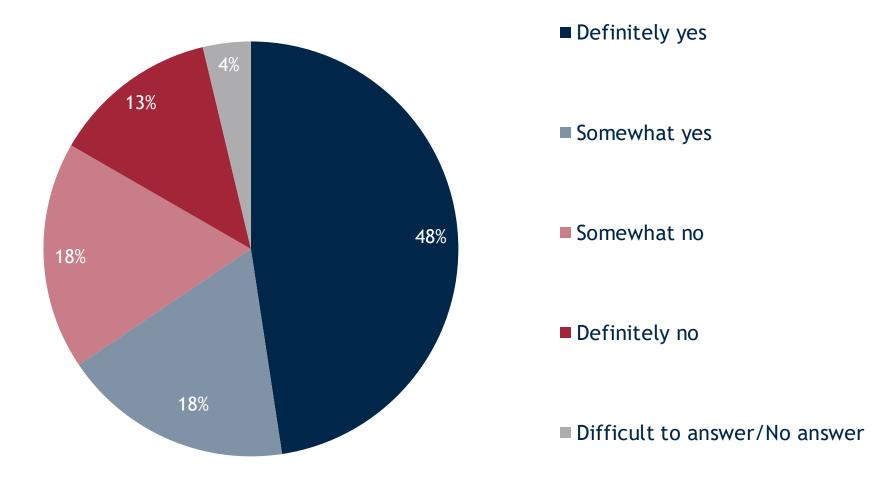
# Do you have a body of self-organization of population (OSN, housing committee, etc.) established in the building, quarter, micro-district where you live?



\*Body of Self-organization of the Population (OSN is the Ukrainian acronym)- a resident-established representative body that addresses local issues (comparable to neighborhood associations in the United States). OSNs can be created as street committees, block committees, committees of districts or village committees.

## Has the establishment of the body of self-organization of the population helped to solve problems in your building, block, micro-district?

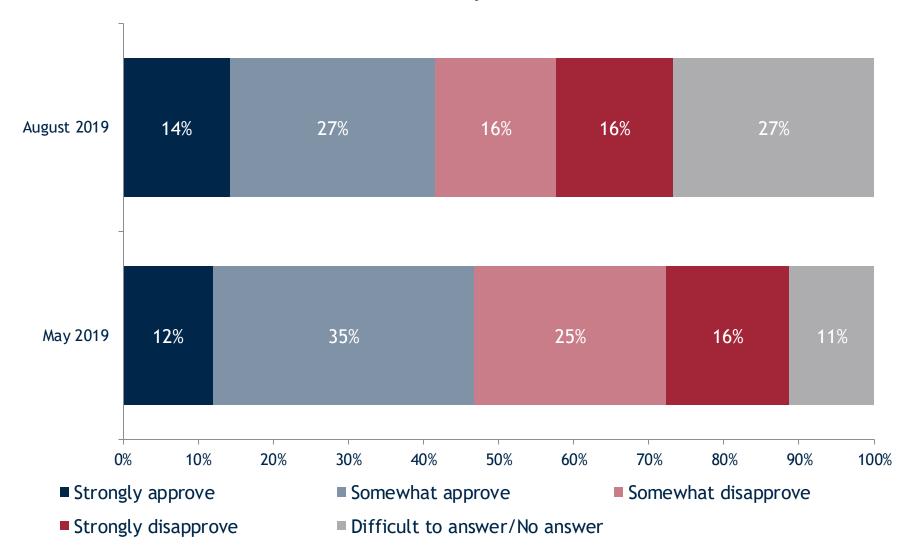
(Among those with OSN, n=83)



### Assessment of the Local Authorities

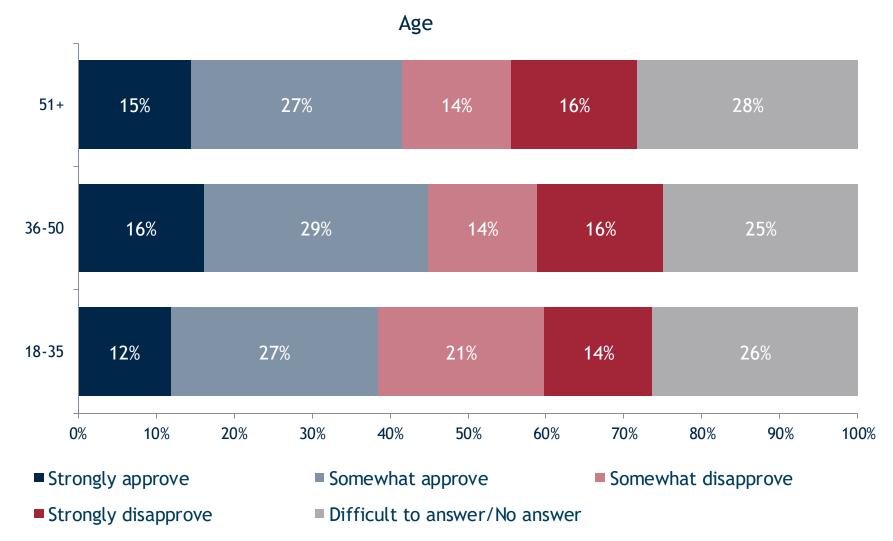


### Do you approve or disapprove of the activities of the Mayor of Bilhorod-Dnistrovskyi?\*



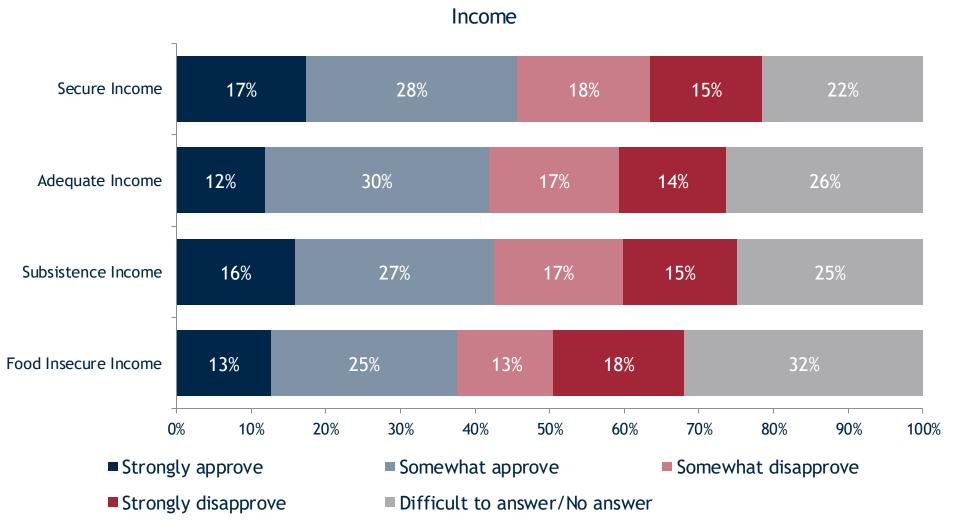
\*Note: The poll was conducted after Mayor Alla Ginak resigned from the position of mayor of Bilhorod-Dnistrovskyi on July 25. Secretary of the Municipal Government, Victor Hrozov, became acting mayor on July 25. This power transition increased uncertainty in data interpretation. 46

### Do you approve or disapprove of the activities of the Mayor of Bilhorod-Dnystrovkyi?\*



\*Note: The poll was conducted after Mayor Alla Ginak resigned from the position of mayor of Bilhorod-Dnistrovskyi on July 25. Secretary of the Municipal Government, Victor Hrozov, became acting mayor on July 25. This power transition increased uncertainty in data interpretation.

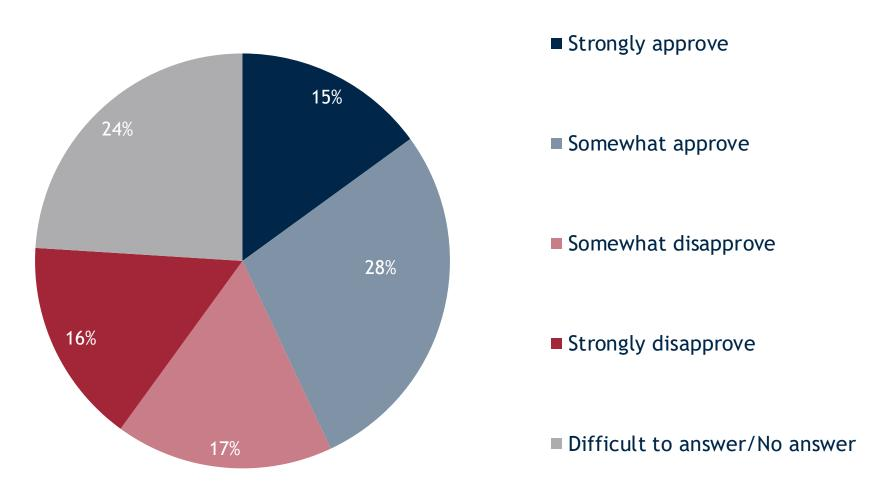
### Do you approve or disapprove of the activities of the Mayor of Bilhorod-Dnistrovskyi?\*



\*Note: The poll was conducted after Mayor Alla Ginak resigned from the position of mayor of Bilhorod-Dnistrovskyi on July 25. Secretary of the Municipal Government, Victor Hrozov, became acting mayor on July 25. This power transition increased uncertainty in data interpretation.

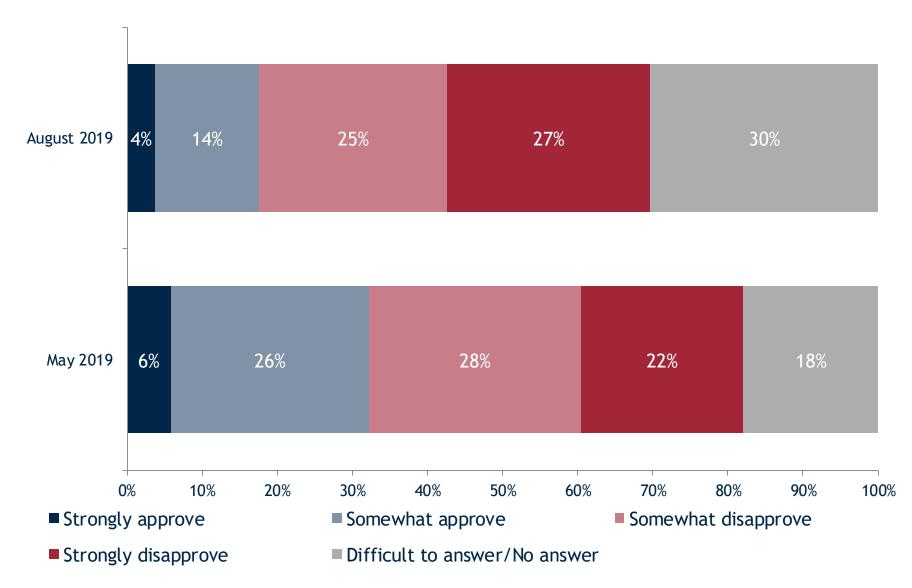
### Do you approve or disapprove the activities of the Mayor of Bilhorod-Dnistrovskyi?\*

Likely Voters

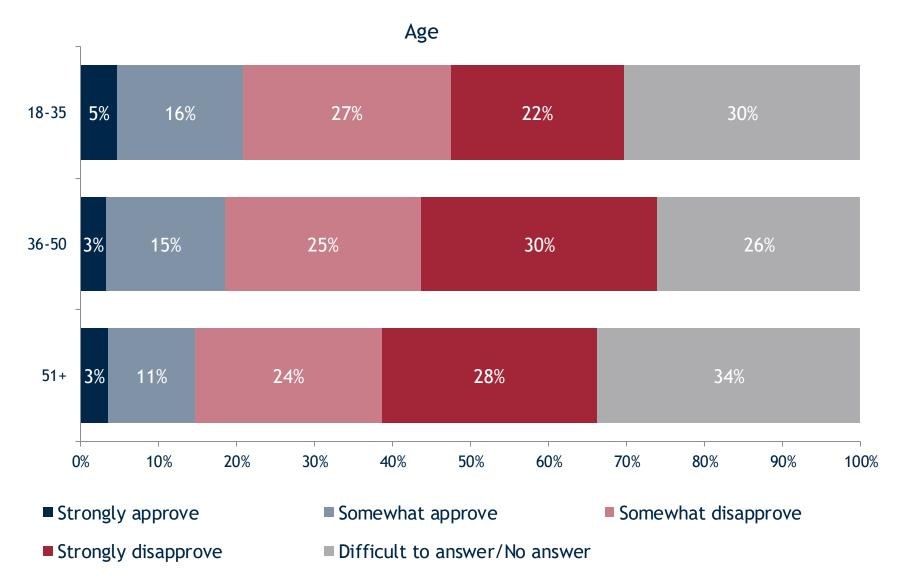


\*Note: The poll was conducted after Mayor Alla Ginak resigned from the position of mayor of Bilhorod-Dnistrovskyi on July 25. Secretary of the Municipal Government, Victor Hrozov, became acting mayor on July 25. This power transition has increased uncertainty in data interpretation.

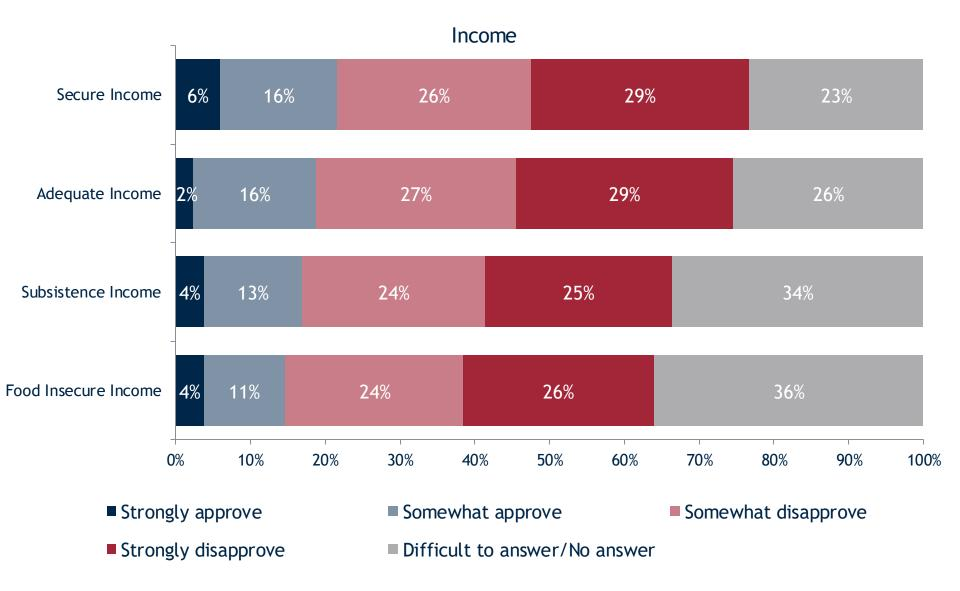
### Do you approve or disapprove of the activities of the Bilhorod-Dnistrovskyi City Council?



### Do you approve or disapprove the activities of the Bilhorod-Dnistrovskyi City Council?

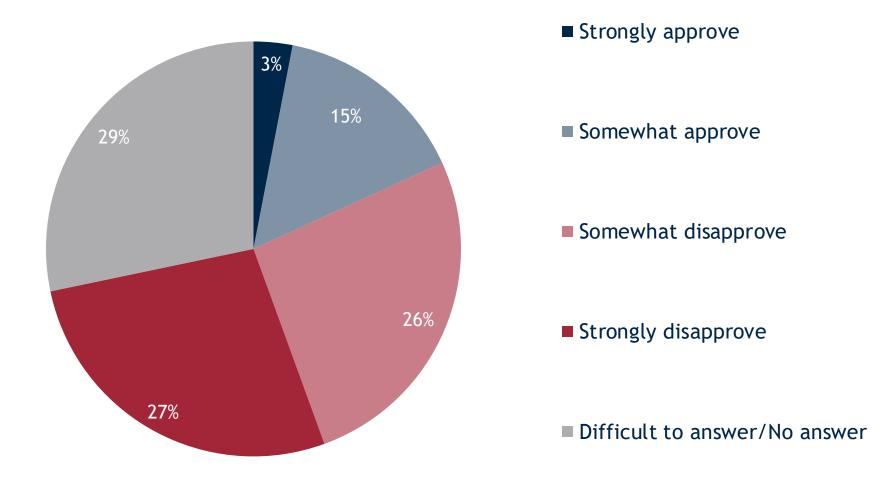


### Do you approve or disapprove the activities of the Bilhorod-Dnistrovskyi City Council?

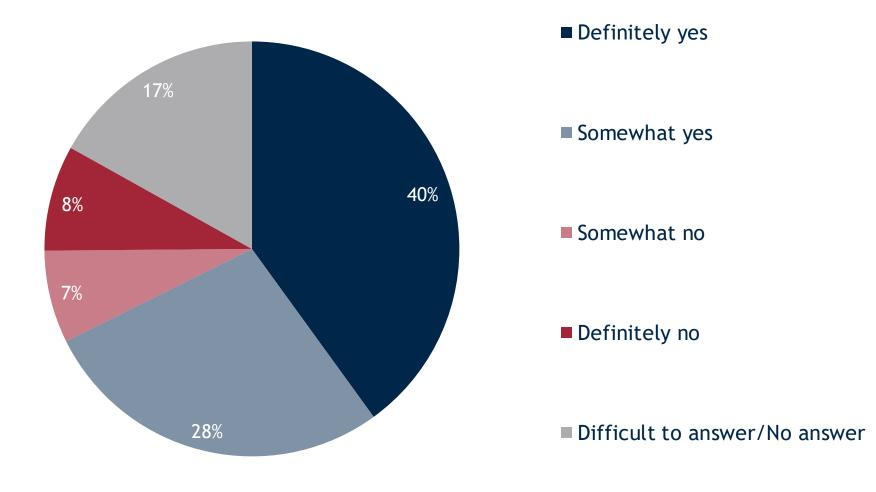


### Do you approve or disapprove the activities of the Bilhorod-Dnistrovskyi City Council?

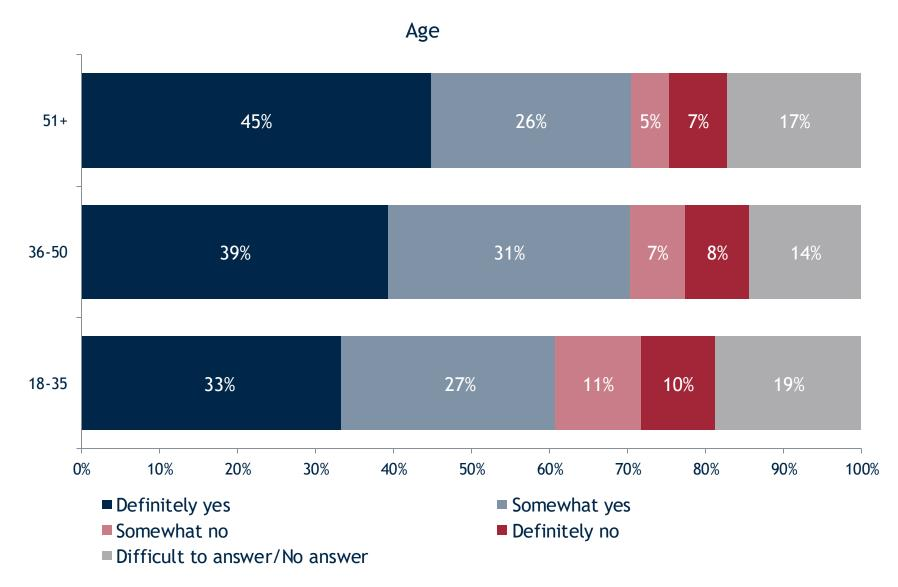
(Among likely voters, n=995)



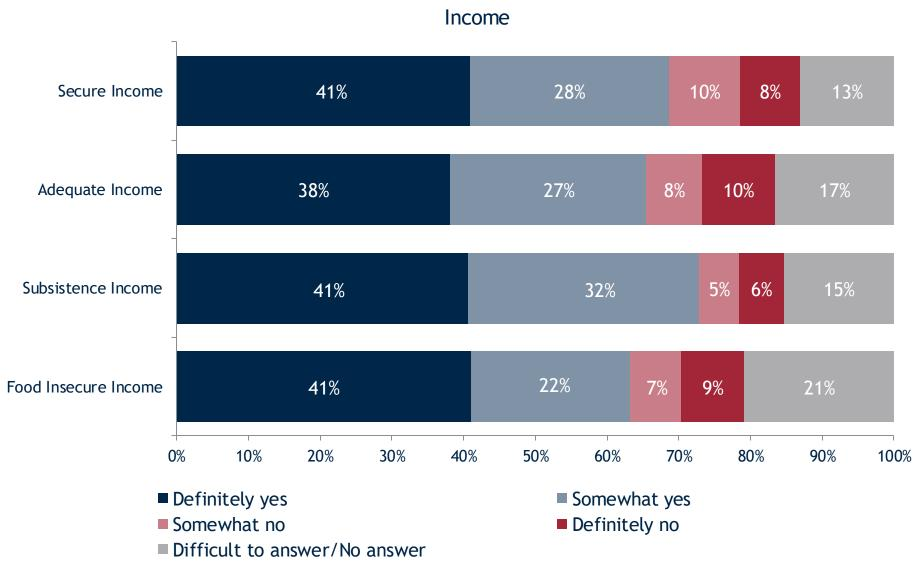
In your opinion, should more rights be transferred from the central authorities to local authorities and communities?



In your opinion, should more rights be transferred from the central authorities to local authorities and communities?

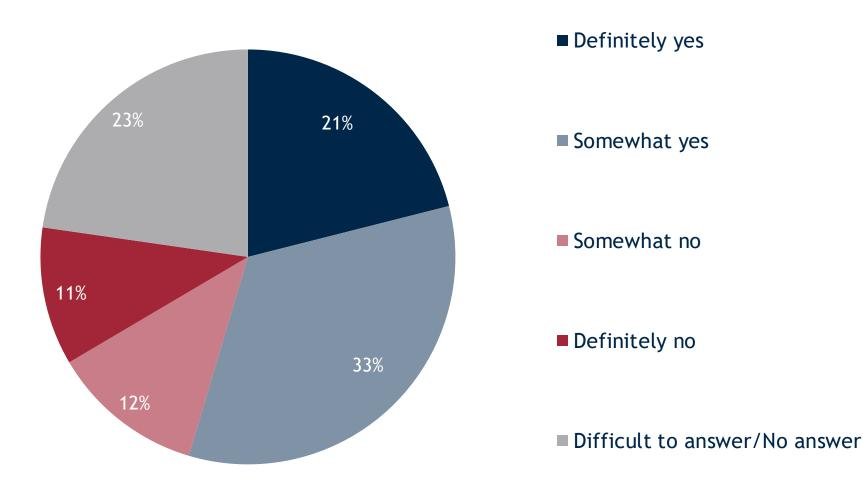


In your opinion, should more rights be transferred from the central authorities to local authorities and communities?

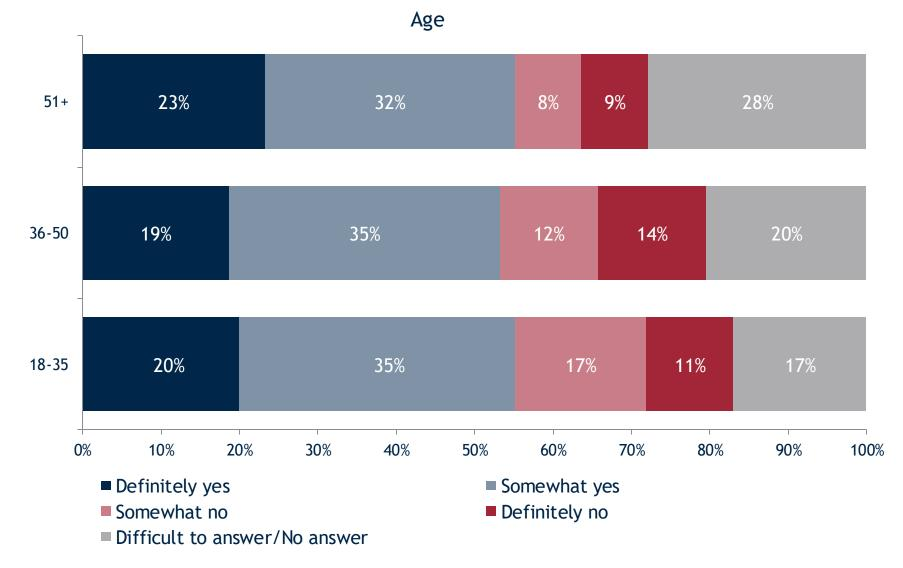


### August 2019

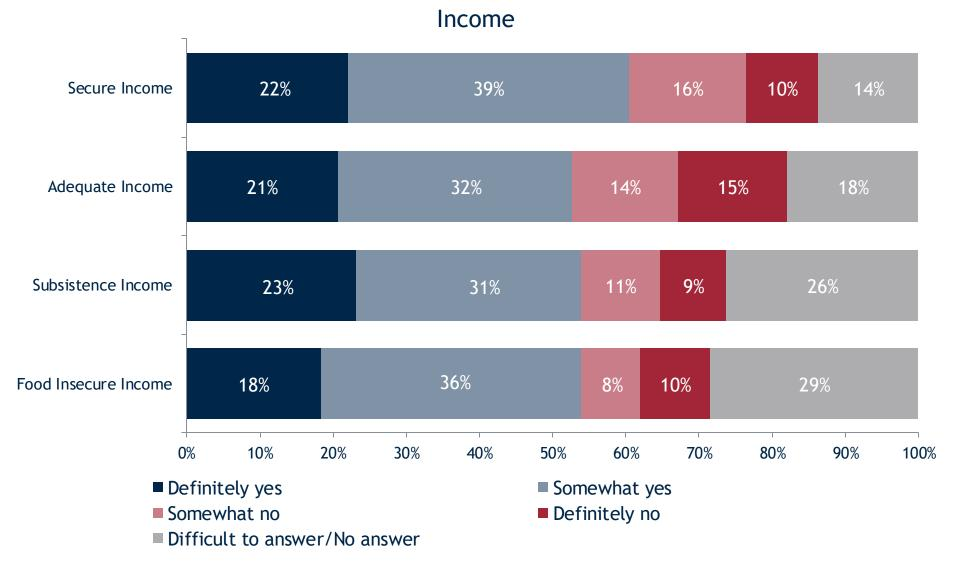
In your opinion, are your local authorities and community able to cope with more responsibilities that might result from the decentralization reform?



In your opinion, are your local authorities and community able to cope with more responsibilities that might result from the decentralization reform?



# In your opinion, are your local authorities and community able to cope with more responsibilities that might result from the decentralization reform?



Which of the following entities do you think should hold the most responsibility for addressing local issues and providing services to your community? MULTIPLE RESPONSES 84% Mayor **City Council** 73% **Oblast Council** 31% **Oblast State Administration** 22% The government and central government agencies 20% 1% Other Difficult to answer/No answer 3%

Which of the following entities do you think should hold the most responsibility for addressing local issues and providing services to your community?

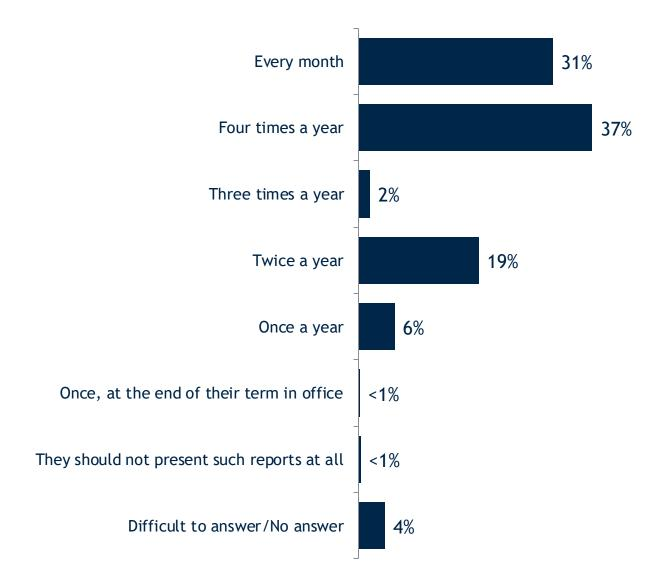
	18-35	36-50	51+	Food Insecure	Subsistence Income	Adequate Income	Secure Income
				Income	income	income	income
Mayor	82%	<b>86</b> %	85%	86%	84%	85%	83%
City Council	68%	75%	75%	77%	65%	76%	77%
Oblast Council	30%	32%	30%	<b>29</b> %	26%	32%	<b>39</b> %
Oblast State Administration	21%	22%	22%	26%	19%	20%	24%
The government and central government agencies	21%	18%	<b>19</b> %	19%	19%	20%	22%
Other	<1%	1%	1%	1%	2%	<1%	<1%
Difficult to answer/No answer	3%	2%	3%	4%	2%	2%	1%

### Interaction with Local Authorities



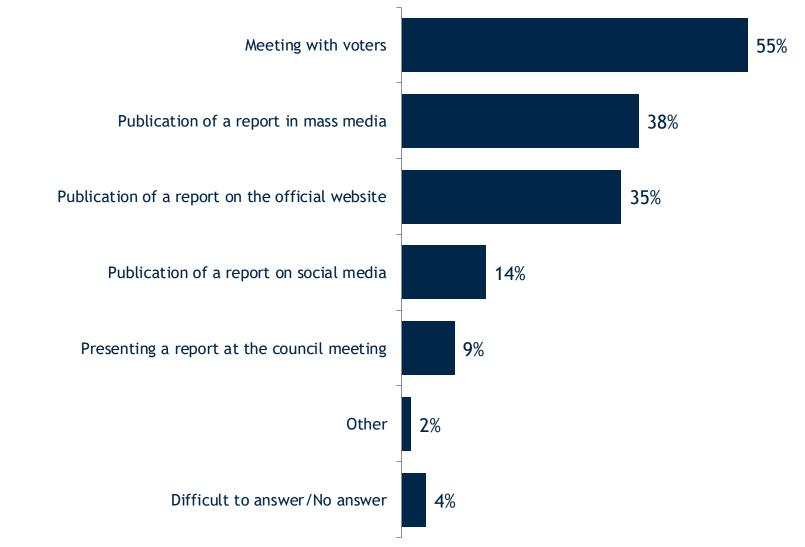
### August 2019

### In your opinion, how often should local councilmembers present reports on their activities to their voters?



## What format of reporting on local councilmembers' activities do you consider to be most accessible for citizens?

#### UP TO 2 RESPONSES

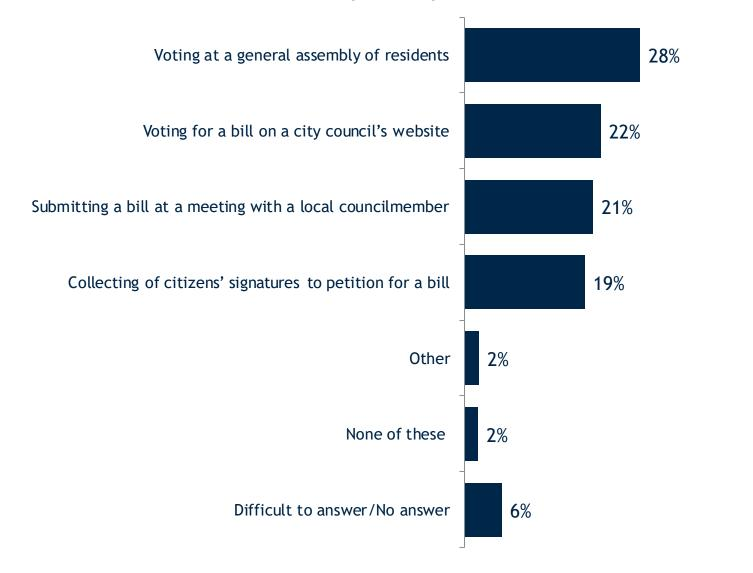


### What format of reporting on local councilmembers' activities do you consider to be most accessible for citizens?

#### UP TO 2 RESPONSES

	18-35	36-50	51+	Food Insecure Income	Subsistence Income	Adequate Income	Secure Income
Meeting with voters	43%	52%	65%	63%	51%	54%	<b>52</b> %
Publication of a report in mass media	27%	36%	<b>46</b> %	48%	36%	30%	36%
Publication of a report on the official website	43%	45%	23%	21%	37%	43%	42%
Publication of a report on social media	22%	11%	10%	<b>9</b> %	13%	17%	16%
Presenting a report at the council meeting	11%	<b>9</b> %	7%	8%	<b>9</b> %	10%	<b>6</b> %
Other	2%	2%	1%	2%	1%	1%	2%
Difficult to answer/No answer	3%	3%	4%	3%	4%	3%	4%

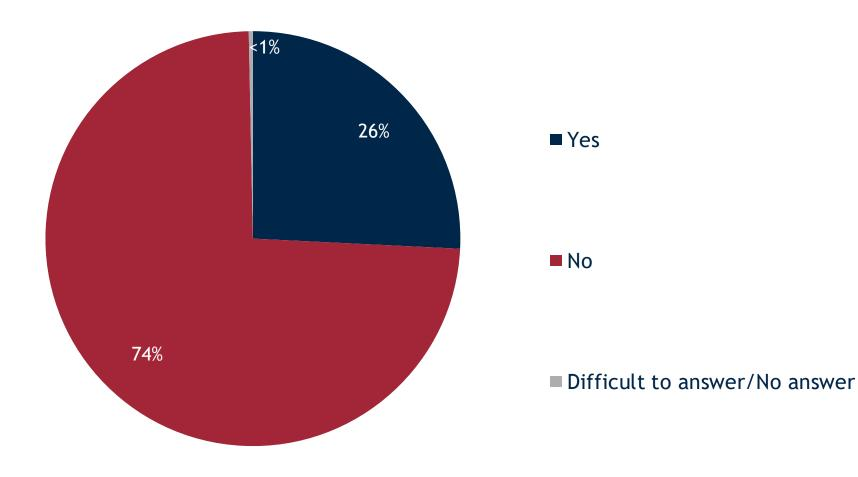
Which method of submitting proposals for a city council's consideration do you consider to be most effective to encourage increased public participation?



Which method of submitting proposals for a city council's consideration do you consider to be most effective to encourage increased public participation?

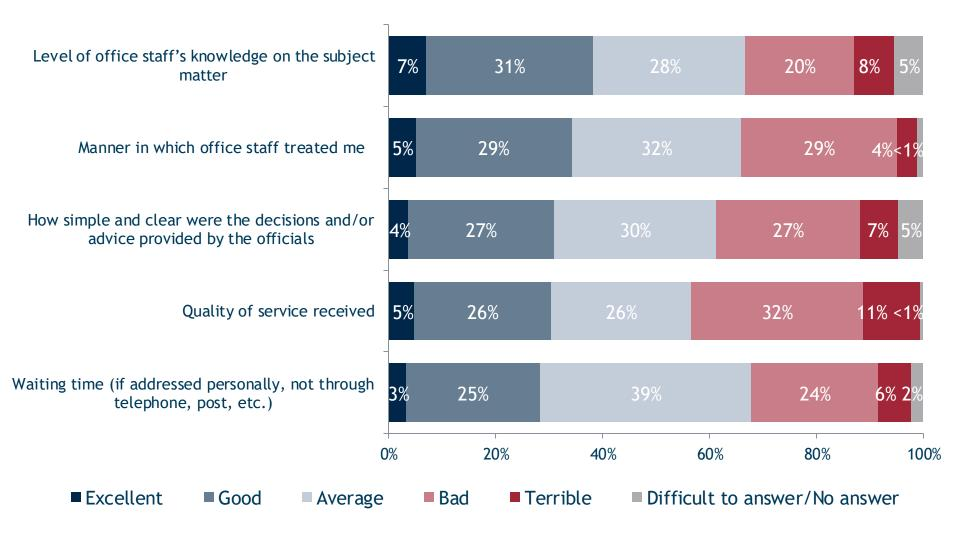
	18-35	36-50	51+	Food Insecure Income	Subsistence Income	Adequate Income	Secure Income
Voting at a general assembly of residents	25%	26%	31%	30%	31%	25%	26%
Voting for a bill on a city council's website	33%	<b>26</b> %	12%	14%	21%	26%	30%
Submitting a bill at a meeting with local councilmember	14%	<b>19</b> %	26%	24%	23%	<b>19</b> %	14%
Collecting of citizens' signatures to petition for a bill	18%	21%	<b>19</b> %	<b>19</b> %	18%	22%	18%
Other	3%	2%	3%	3%	3%	2%	2%
None of these	3%	2%	2%	2%	2%	1%	5%
Difficult to answer/No answer	5%	5%	7%	<b>9</b> %	4%	5%	5%

In the past two years, have you had to interact with Bilhorod-Dnistrovskyi's government offices (mayoral office, executive committee, city council, rayon council, rayon administration, communal enterprises)?



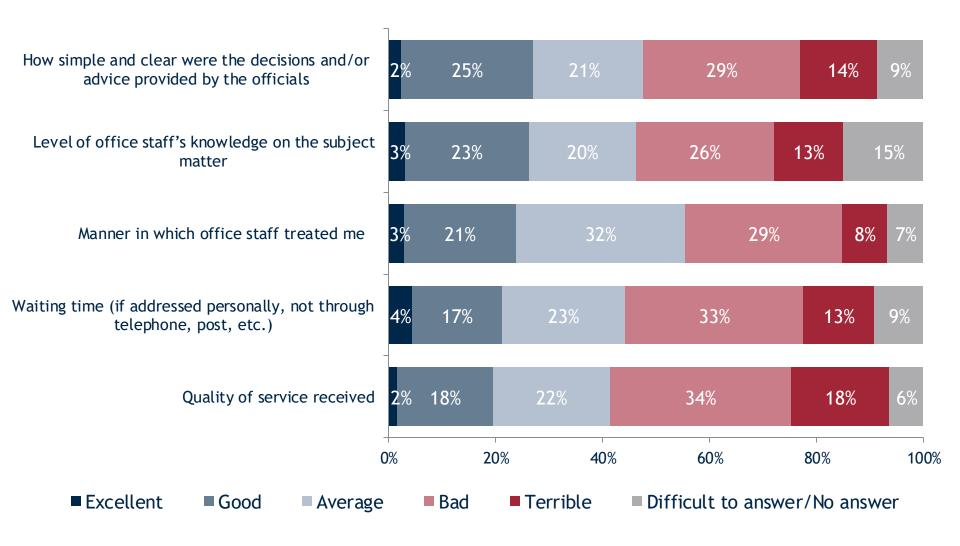
### How would you rate the service you received from the local authorities?

(Among those who have interacted with city government offices in the past two years, n=231)



### How would you rate the service you received from the local authorities?

(Among those who have interacted with city government offices in the past two years, n=309)

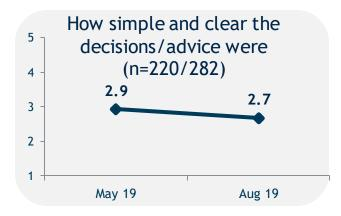



### How would you rate the service you received from the local authorities? (continued)

(Mean (average) of service/public good rating 1 to 5, where 1 is "terrible," and 5 - "excellent"; among respondents who rated the quality of a given service (n=May/Aug))

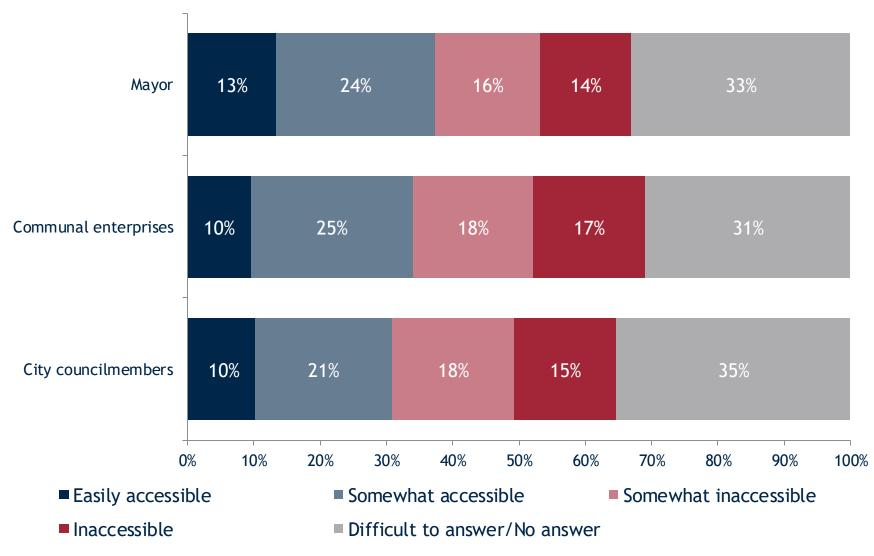
(Among those who have interacted with Bilhorod-Dnistrovskyi's local authorities)



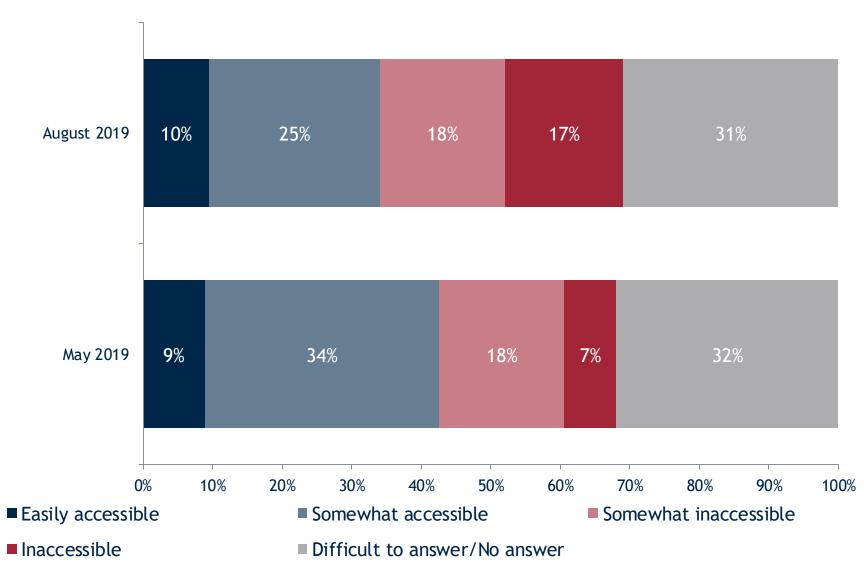




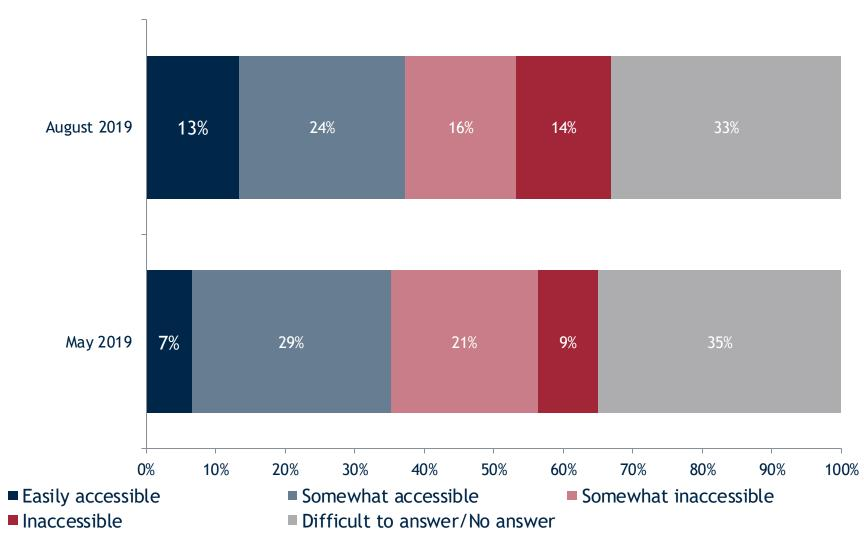
### How would you rate the ease of accessibility of information about your...?



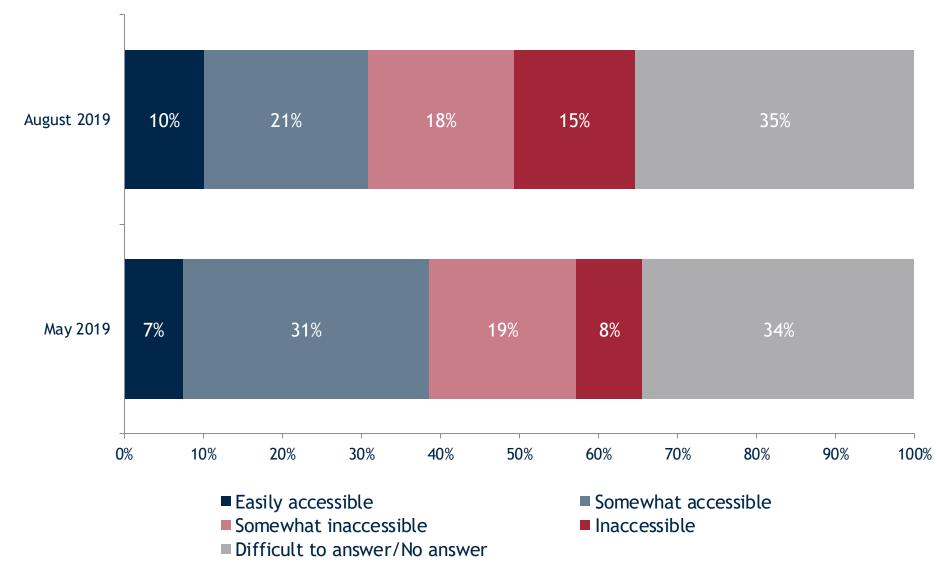
### How would you rate the ease of accessibility of information about your communal enterprises?



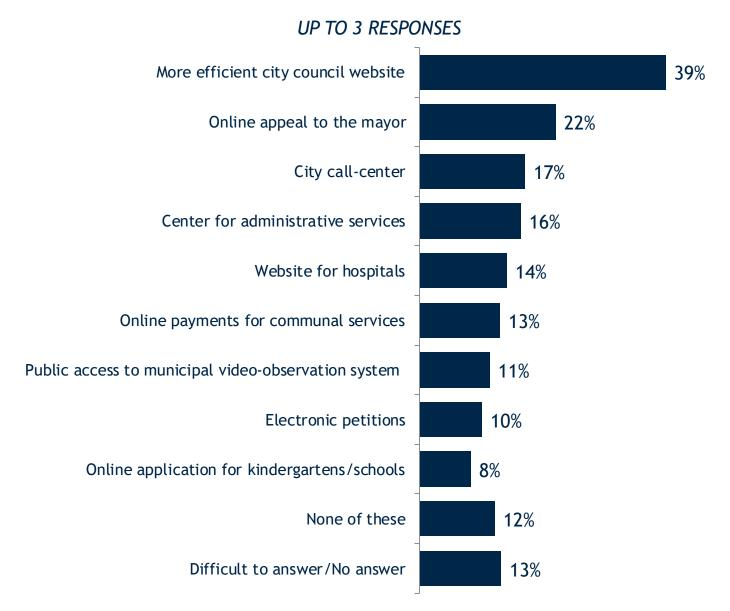
### How would you rate the ease of accessibility to information about your mayor?\*



#### How would you rate the ease of accessibility of information about Bilhorod-Dnistrovskyi City Councilmembers?



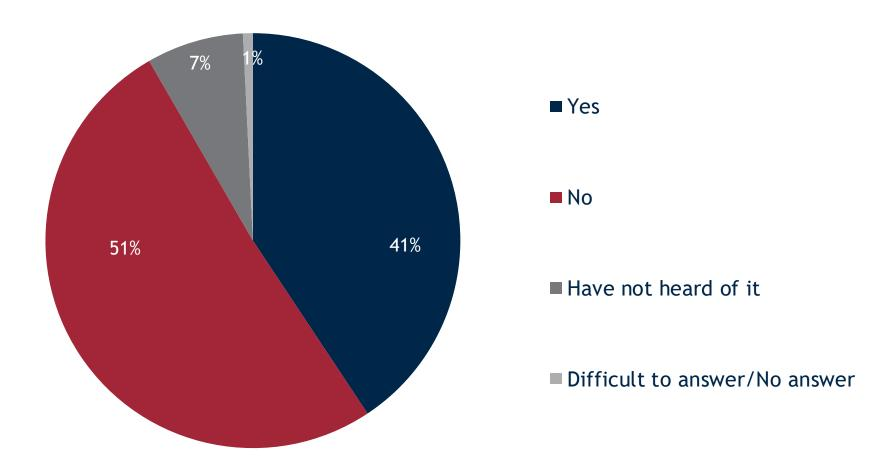
#### In your opinion, which online service your municipal authorities provide would be more valuable for you?



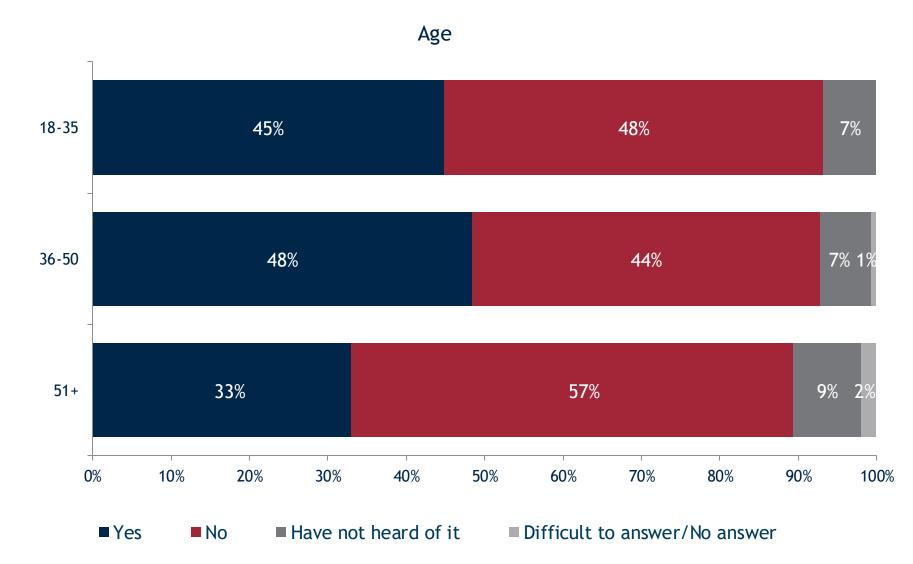
## In your opinion, which online service provided by your municipal authorities would be more valuable for you?

	18-35	36-50	51+	Food Insecure Income	Subsistence Income	Adequate Income	Secure Income
More efficient city council website	51%	42%	30%	<b>29</b> %	40%	43%	<b>49</b> %
Online appeal to the mayor	28%	30%	12%	18%	<b>19</b> %	23%	31%
City call-center	18%	20%	14%	15%	18%	<b>19</b> %	14%
Center for administrative services	17%	18%	14%	12%	17%	<b>19</b> %	17%
Website for hospitals	21%	17%	8%	<b>9</b> %	14%	14%	21%
Online payments for communal services	14%	14%	11%	<b>6</b> %	10%	<b>18</b> %	20%
Public access to municipal video-observation system	11%	12%	11%	13%	11%	8%	12%
Electronic petitions	13%	12%	7%	7%	13%	7%	12%
Online application for kindergartens/schools	15%	10%	3%	4%	8%	10%	12%
None of these	8%	5%	<b>19</b> %	<b>19</b> %	<b>9</b> %	10%	11%
Difficult to answer/No answer	4%	10%	21%	22%	12%	11%	5%

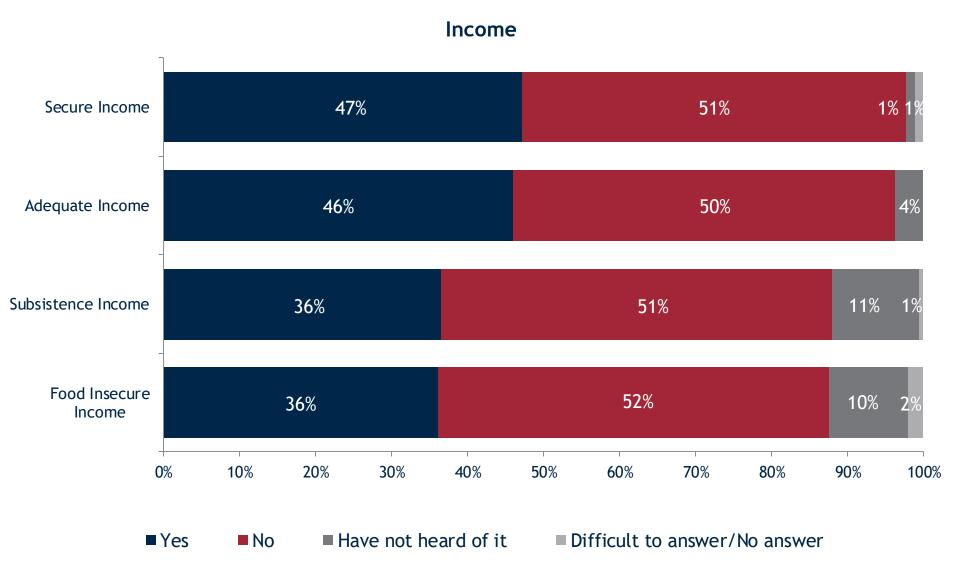
## Have you ever used a center for administrative services to address your needs?



### Have you ever used a center for administrative services to address your needs?

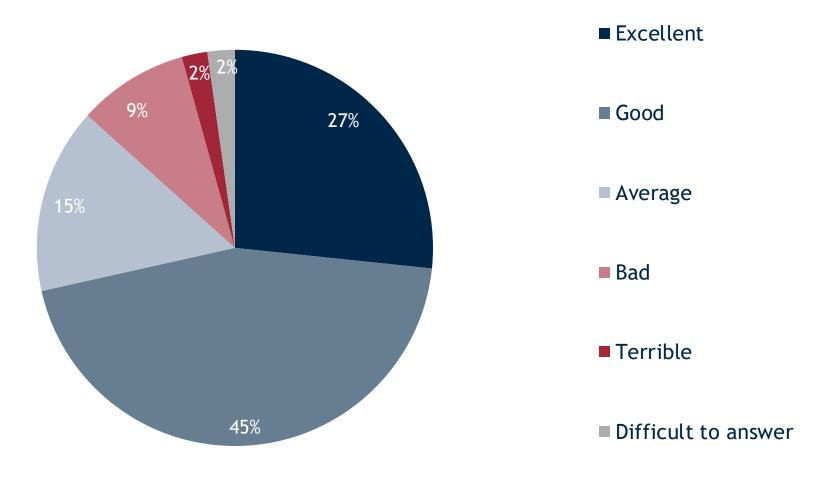


## Have you ever used a center for administrative services to address your needs?



#### How would you rate the quality of service at the center?

(Among those who have used the center, n=487)

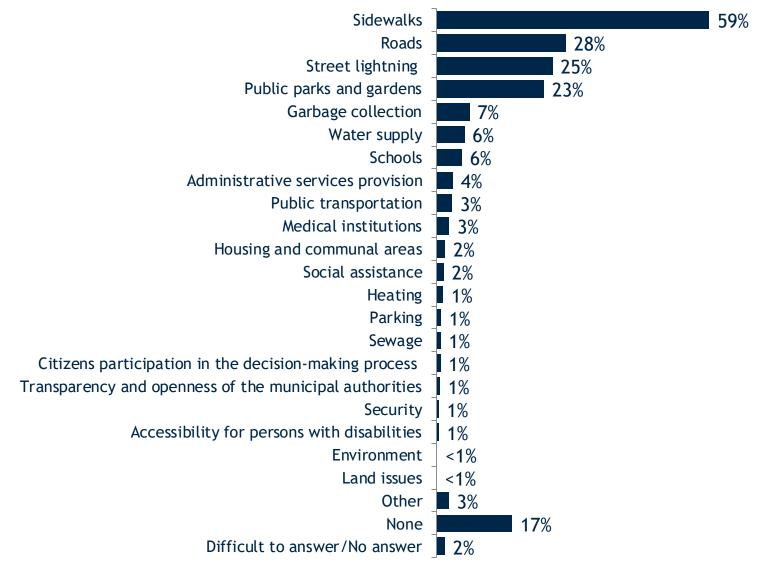


## **City Development**



### Over the last 12 months, which of the following areas, if any, were the most successful in Bilhorod-Dnistrovskyi?

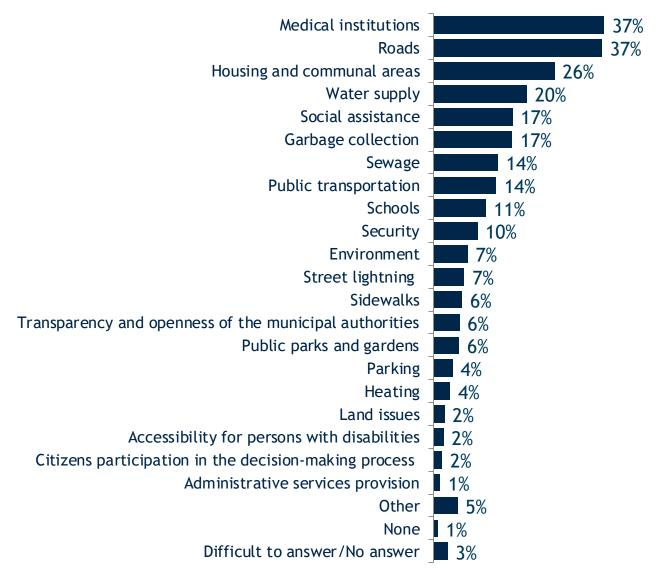




## Over the last 12 months, which of the following areas, if any, were the most successful in Bilhorod-Dnistrovskyi?

	18-35	36-50	51+	Food Insecure Income	Subsistence Income	Adequate Income	Secure Income
Sidewalks	<b>62</b> %	61%	56%	44%	66%	64%	65%
Roads	36%	24%	26%	24%	31%	<b>29</b> %	26%
Street lightning	<b>19</b> %	30%	26%	25%	25%	24%	<b>29</b> %
Public parks and gardens	<b>29</b> %	23%	21%	21%	21%	23%	34%
Garbage collection	5%	<b>9</b> %	7%	7%	7%	8%	7%
Water supply	3%	6%	8%	<b>9</b> %	6%	<b>6</b> %	2%
Schools	10%	5%	3%	3%	3%	8%	<b>9</b> %
Administrative services provision	3%	<b>6</b> %	2%	3%	4%	2%	7%
Public transportation	3%	3%	4%	4%	3%	3%	4%
Medical institutions	5%	3%	1%	1%	2%	4%	4%
Housing and communal areas	2%	3%	1%	1%	2%	2%	3%
Social assistance	1%	3%	1%	2%	1%	2%	2%
Heating	2%	1%	2%	2%	1%	1%	2%
Parking	2%	1%	1%	1%	1%	1%	2%
Sewage	1%	1%	1%	1%	<1%	1%	1%
Citizens participation in the decision- making process	1%	1%	<1%	1%	<1%	1%	2%
Transparency and openness of the municipal authorities	1%	1%	1%	1%	<1%	<1%	3%
Security	2%	<1%	<1%	<1%	<1%	1%	1%
Accessibility for persons with disabilities	1%	<1%	1%	<1%	1%	<1%	1%
Environment	1%	<1%	<1%	<1%	<1%	<1%	1%
Land issues	<1%	<1%	<1%	<1%	<1%	<1%	<1%
Other	2%	2%	4%	5%	2%	1%	3%
None	13%	16%	<b>19</b> %	24%	14%	15%	12%
Difficult to answer/No answer	1%	3%	2%	3%	2%	1%	1%

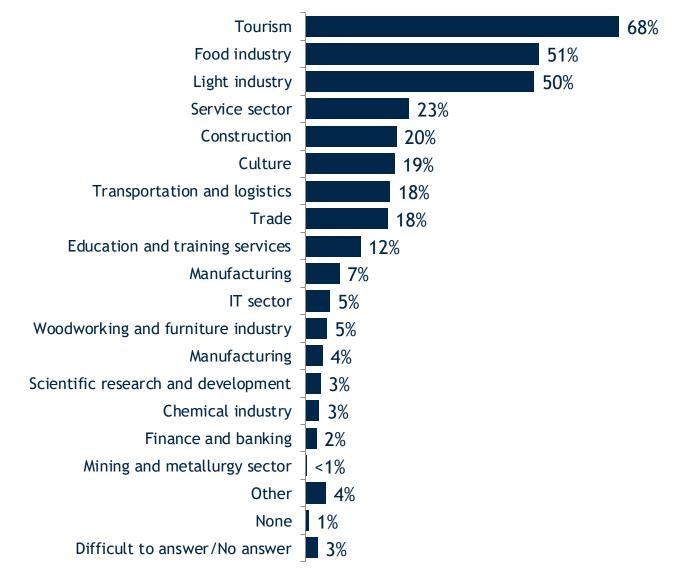
## In your opinion, which of the following areas, if any, should be of top priority for your municipal authorities?



## In your opinion, which of the following areas, if any, should be of top priority for your municipal authorities?

	18-35	36-50	51 +	Food Insecure Income	Subsistence Income	Adequate Income	Secure Income
Medical institutions	38%	35%	38%	38%	38%	33%	<b>39</b> %
Roads	40%	38%	33%	34%	33%	40%	44%
Housing and communal areas	21%	27%	30%	28%	30%	24%	20%
Water supply	17%	24%	<b>19</b> %	23%	16%	22%	23%
Social assistance	15%	14%	21%	22%	15%	14%	17%
Garbage collection	20%	16%	16%	15%	15%	22%	<b>19</b> %
Sewage	14%	17%	12%	15%	12%	16%	15%
Public transportation	14%	12%	14%	13%	14%	17%	9%
Schools	<b>19</b> %	12%	6%	8%	12%	11%	16%
Security	12%	<b>9</b> %	<b>9</b> %	10%	10%	7%	12%
Environment	11%	6%	6%	5%	7%	10%	8%
Street lightning	<b>9</b> %	6%	6%	6%	6%	<b>9</b> %	6%
Sidewalks	7%	3%	8%	7%	7%	6%	3%
Transparency and openness of the municipal authorities	7%	6%	5%	3%	7%	7%	6%
Public parks and gardens	7%	6%	4%	5%	7%	6%	4%
Parking	5%	5%	3%	3%	3%	4%	7%
Heating	6%	3%	2%	3%	3%	4%	5%
Land issues	2%	2%	3%	4%	2%	2%	1%
Accessibility for persons with disabilities	4%	2%	1%	2%	2%	2%	3%
Citizens participation in the decision- making process	2%	3%	1%	1%	4%	1%	1%
Administrative services provision	1%	3%	1%	1%	2%	1%	3%
Other	2%	4%	8%	7%	6%	3%	3%
None	<1%	1%	1%	1%	2%	1%	<1%
Difficult to answer/No answer	1%	3%	4%	3%	3%	2%	2%

# In your opinion, which of the following areas of the economy, if any, should be of top priority for development in Bilhorod-Dnistrovskyi? UP TO 5 RESPONSES



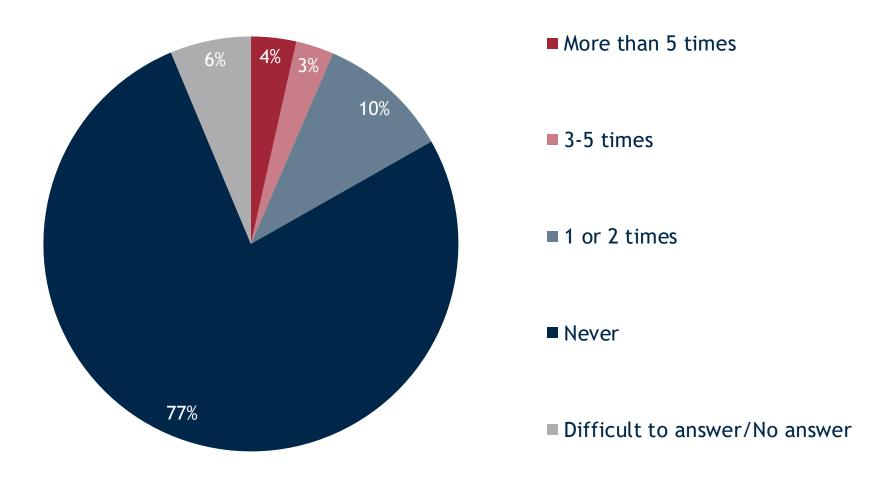
In your opinion, which of the following areas of the economy, if any, should be of top priority for development in Bilhorod-Dnistrovskyi? UP TO 5 RESPONSES

	18-35	36-50	51+	Food Insecure Income	Subsistence Income	Adequate Income	Secure Income
Tourism	66%	74%	66%	61%	68%	71%	74%
Food industry	38%	<b>49</b> %	60%	64%	53%	40%	43%
Light industry	41%	<b>49</b> %	55%	55%	53%	42%	<b>47</b> %
Service sector	<b>29</b> %	23%	18%	21%	<b>19</b> %	25%	30%
Construction	22%	22%	16%	14%	18%	23%	26%
Culture	<b>29</b> %	<b>19</b> %	13%	13%	18%	24%	24%
Transportation and logistics	<b>19</b> %	<b>19</b> %	17%	15%	<b>19</b> %	21%	<b>19</b> %
Trade	27%	21%	10%	11%	18%	23%	20%
Education and training services	22%	11%	6%	<b>9</b> %	12%	14%	14%
Energy	13%	8%	3%	6%	<b>9</b> %	8%	5%
IT sector	<b>9</b> %	<b>7</b> %	2%	1%	<b>6</b> %	8%	5%
Woodworking and furniture industry	5%	7%	3%	3%	2%	6%	8%
Manufacturing	4%	2%	4%	3%	4%	4%	3%
Scientific research and development	6%	3%	2%	3%	2%	5%	4%
Chemical industry	2%	3%	3%	4%	3%	1%	3%
Finance and banking	5%	<1%	2%	2%	2%	3%	2%
Mining and metallurgy sector	<1%	<1%	<1%	<1%	<1%	<1%	<1%
Other	3%	5%	5%	6%	3%	4%	6%
None	1%	<1%	1%	1%	1%	<1%	1%
Difficult to answer/No answer	1%	2%	4%	4%	3%	1%	2%

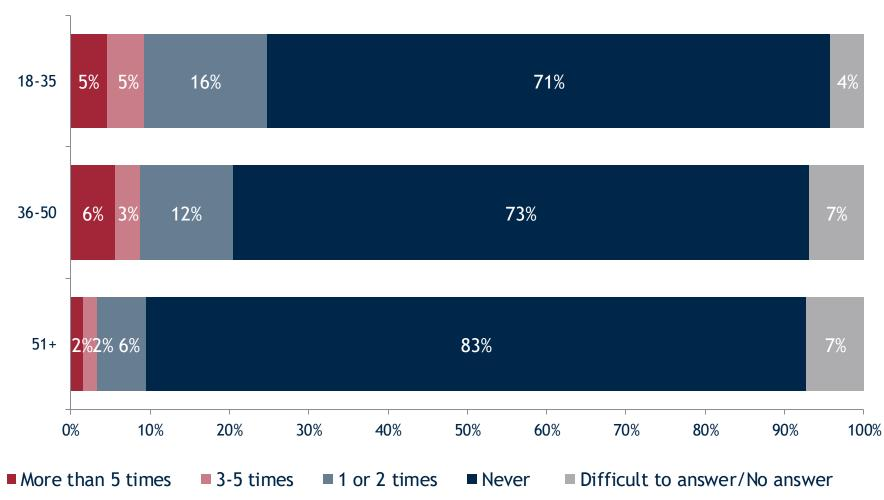
### **Corruption Issues**



In the past two years, how often, if ever, have you or an acquaintance had to do a favor, give a gift or pay a bribe to a local official in order to get services or a document from him or her?

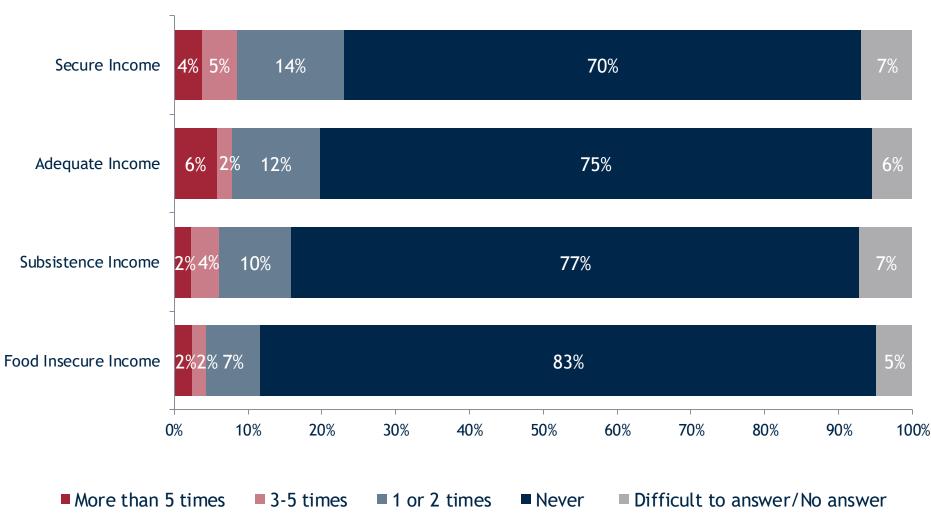


In the past two years, how often, if ever, have you or an acquaintance had to do a favor, give a gift or pay a bribe to a local official in order to get services or a document from him or her?



#### Age

#### In the past two years, how often, if ever, have you or an acquaintance had to do a favor, give a gift or pay a bribe to a local official in order to get services or a document from him or her?

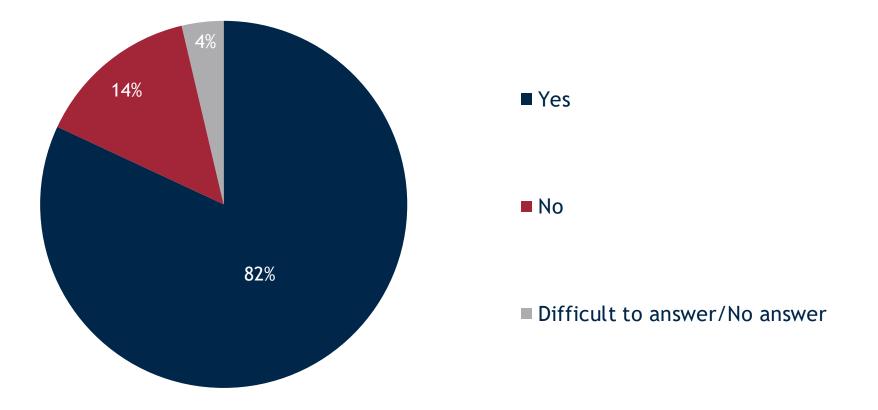


#### Income

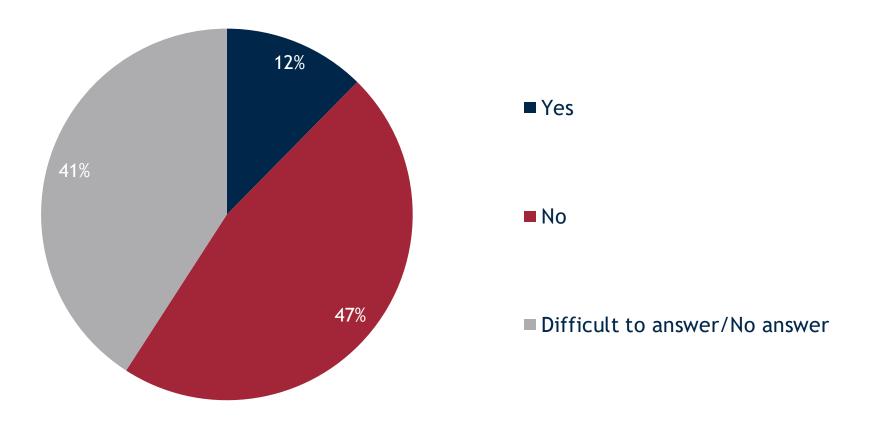
...have you or an acquaintance had to do a favor, give a gift or pay a bribe to a local official in order to get services or a document from him or her?

### Do you consider this to be an act of corruption?

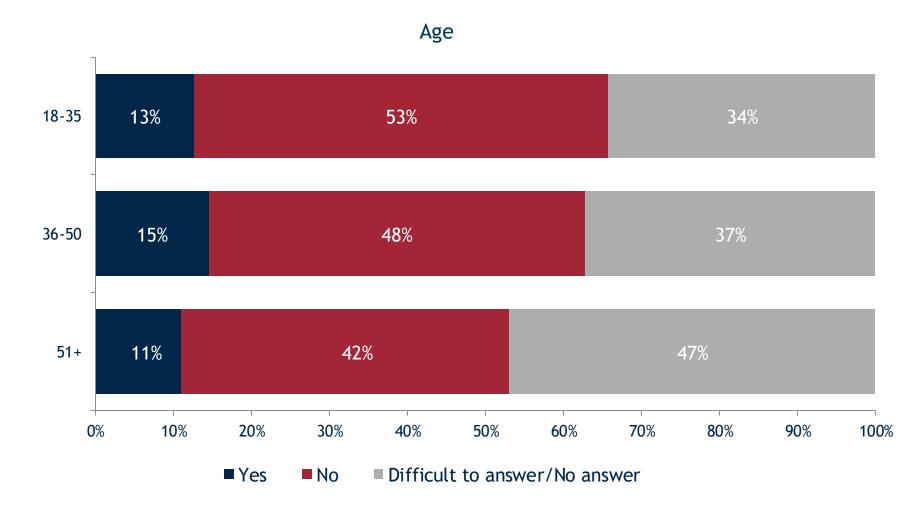
(Among those who have had a relevant experience in the past two years, n=202)



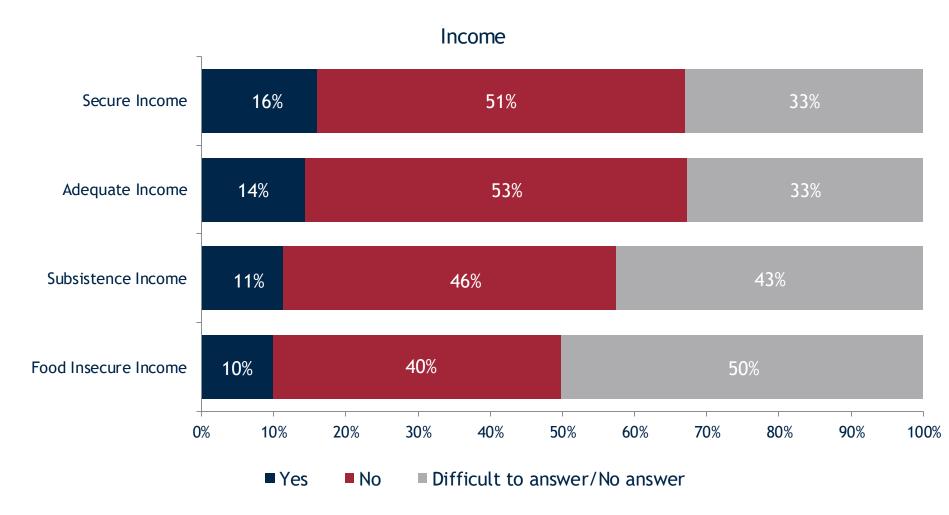
Do you think that the Mayor of Bilhorod-Dnistrovskyi is making an effort to end corruption at the municipal authority level?\*



Do you think that the Mayor of Bilhorod-Dnistrovskyi is making an effort to end corruption at the municipal authority level?\*



#### Do you think that the Mayor of Bilhorod-Dnistrovskyi is making an effort to end corruption at the municipal authority level?\*

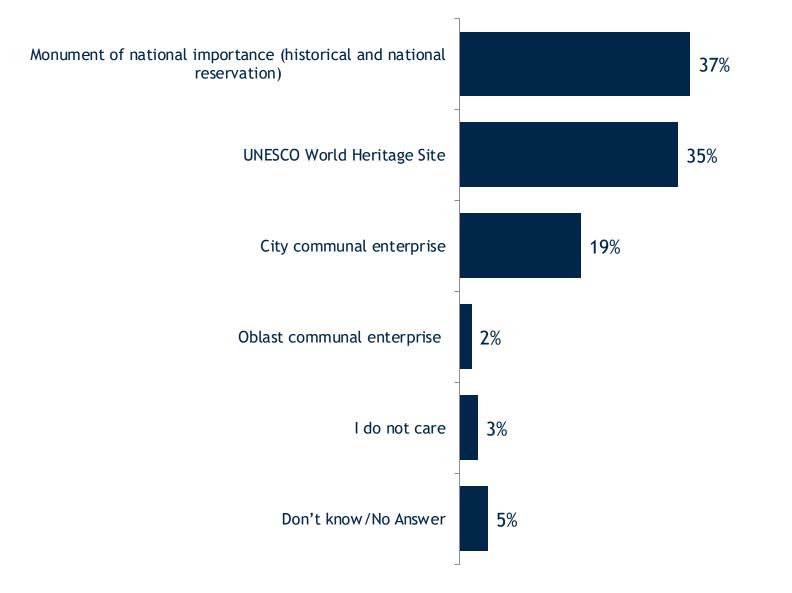


## Bilhorod-Dnistrovskyi Fortress



## In your opinion, what should be the status of the Bilhorod-Dnistrovskyi Fortress?

**ONE RESPONSE** 



98

## In your opinion, what should be the status of the Bilhorod-Dnistrovskyi fortress?

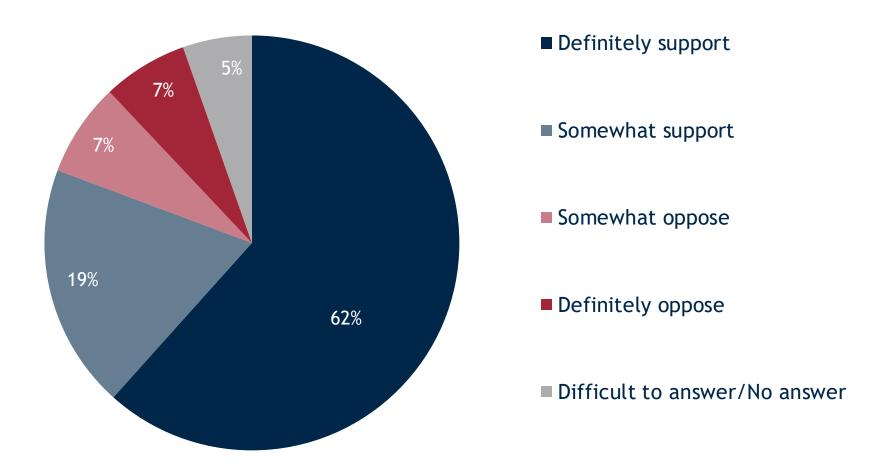
#### **ONE RESPONSE**

	18-35	36-50	51+	Food Insecure Income	Subsistence Income	Adequate Income	Secure Income
Monument of national importance (historical and national reservation)	42%	37%	33%	30%	35%	40%	45%
UNESCO World Heritage Site	32%	40%	33%	35%	33%	36%	37%
City communal enterprise	18%	16%	22%	22%	23%	16%	12%
Oblast communal enterprise	1%	2%	3%	2%	3%	1%	1%
l do not care	2%	2%	4%	5%	3%	2%	1%
Difficult to answer	5%	2%	4%	5%	3%	4%	3%
No answer	<1%	<1%	1%	1%	<1%	1%	<1%

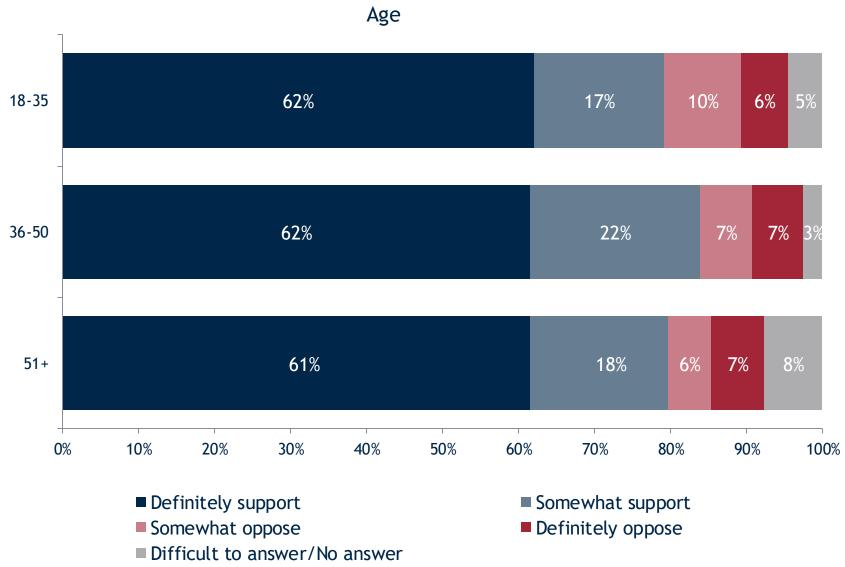
### Language and Education



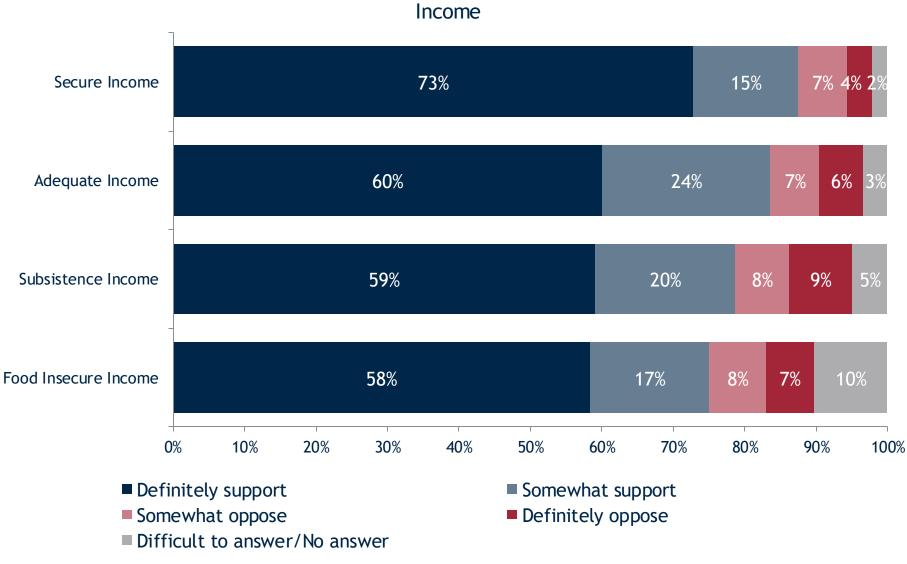
Do you support or oppose keeping languages other than Ukrainian as languages of instruction in primary schools?



Do you support or oppose keeping languages other than Ukrainian as languages of instruction in primary schools?

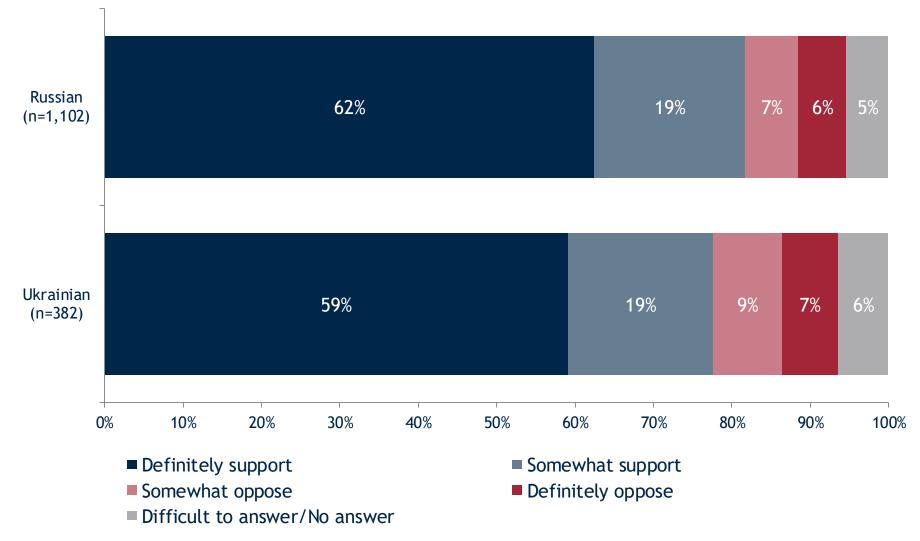


## Do you support or oppose keeping languages other than Ukrainian as languages of instruction in primary schools?



## Do you support or oppose keeping languages other than Ukrainian as languages of instruction in primary schools?

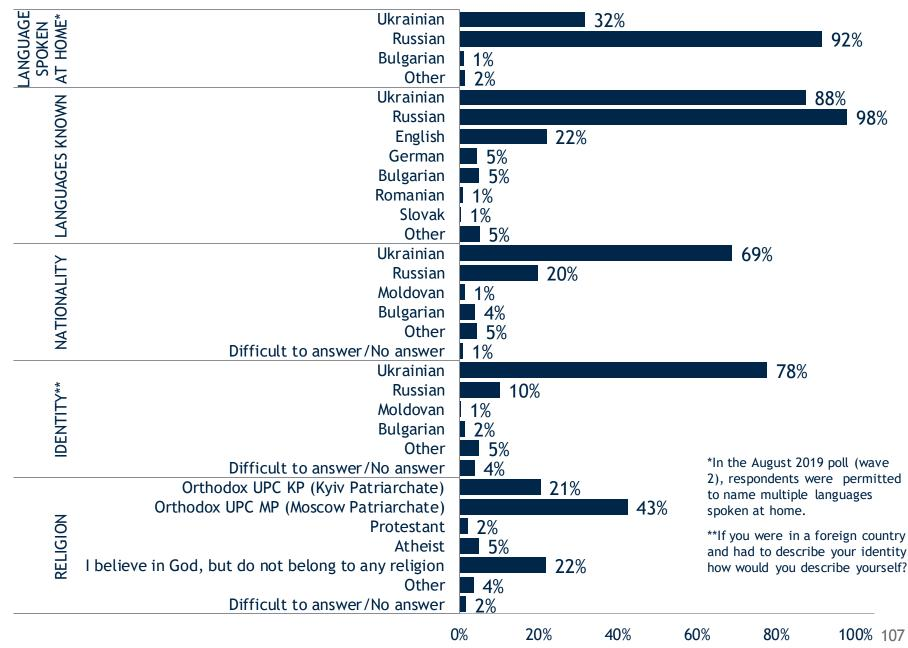
Language spoken at home\*

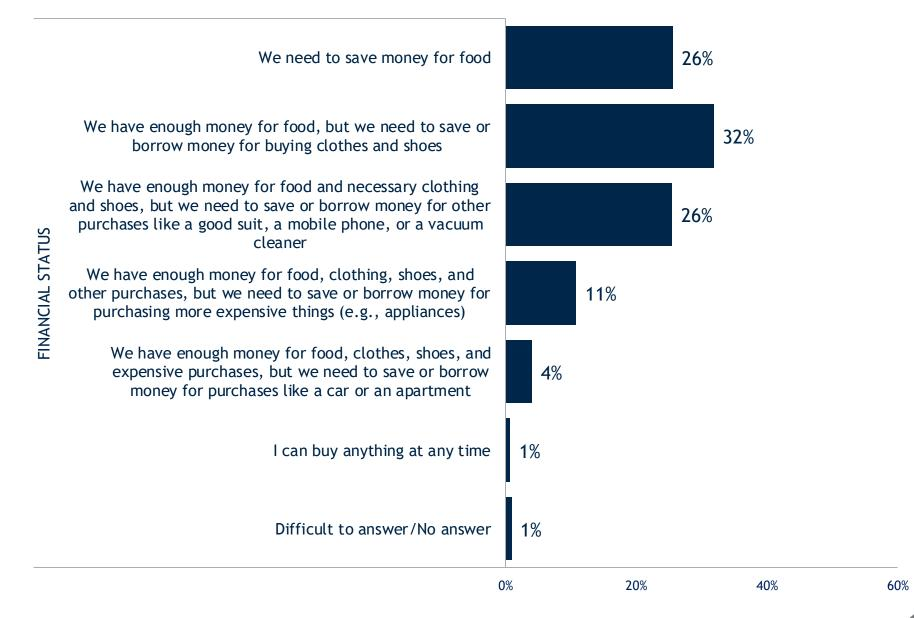


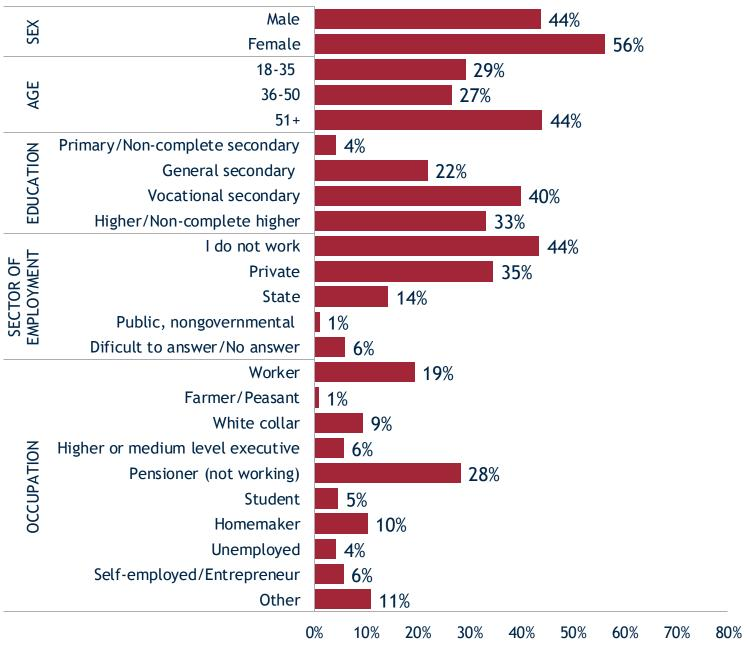
\*Note: Respondents may be double-counted in Ukrainian and Russian language groups. This disaggregate groups correspond to the multiple response question: "Which language do you usually speak at home?"



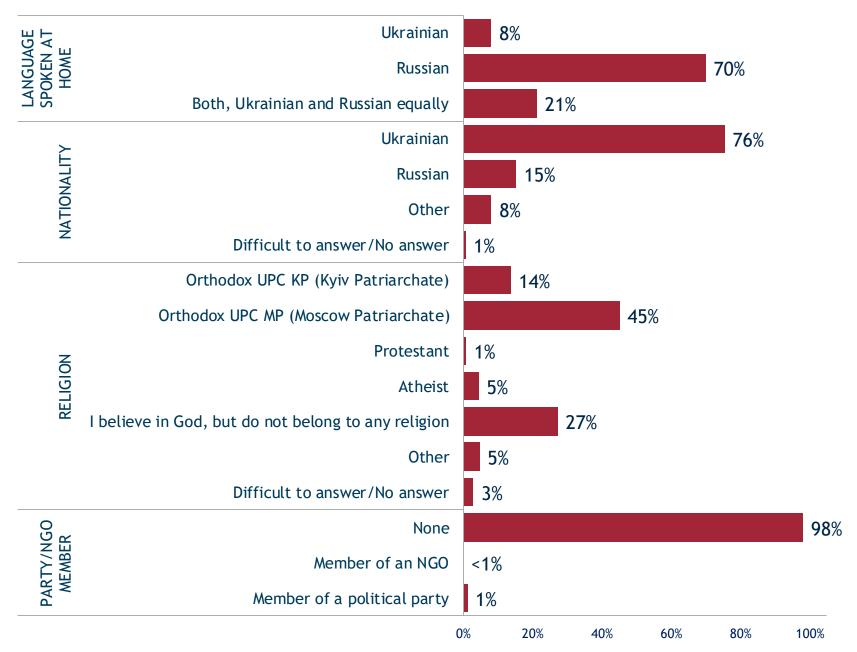
X	Male			44%				
SEX	Female				<b>56</b> %			
	18-35		28%					
AGE	36-50		28%					
4	51+			44%				
N	Primary/Non-complete secondary	2%						
TI	General secondary		28%					
nc	Vocational secondary		3	<b>6</b> %				
ED	Higher/Non-complete higher		339	%				
SECTOR OF EMPLOYMENT EDUCATION	l do not work			45%				
VEI %	Private		30	<b>5</b> %				
ĮΟ	State		17%					
ЪГ ЧЪГ	Public, nongovernmental	<1%						
ы П С С	Dificult to answer/No answer	1%						
	Worker		24%					
	White collar	<b>9</b> %						
7	Higher or medium level executive	<b>5</b> %						
<u>[</u> ]	Pensioner (not working)		27%					
OCCUPATION	Student	4%						
CUI	Homemaker	10	1%					
00	Unemployed	4%						
	Self-employed/Entrepreneur	7%						
	Other	8%						
	Dificult to answer/No answer	1%						
PARTY/NGO MEMBER	None	1.01					98%	
Y/N ABE	Member of a political party	1%						
NE/	Member of NGO	<1%						
PA	Difficult to answer/No answer	<1%						
		0%	20% 40	%	60%	80%	100%	106



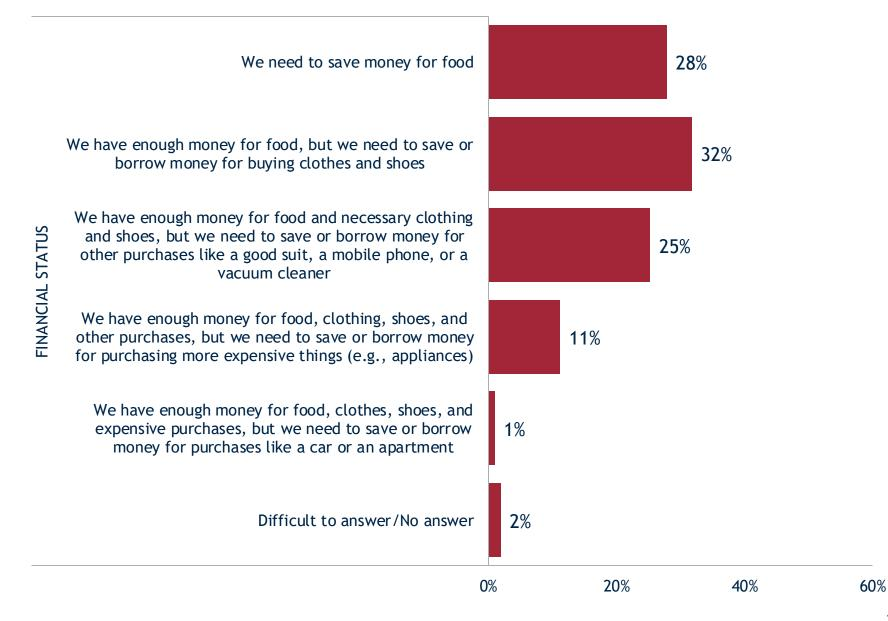




109



110



### Center for Insights in Survey Research 202.408.9450 | info@iri.org www.IRI.org | @IRI\_Polls





A PROJECT OF THE INTERNATIONAL REPUBLICAN INSTITUTE

