## NATIONAL POLL OF KYRGYZSTAN

July 6 - July 16, 2021



A PROJECT OF THE INTERNATIONAL REPUBLICAN INSTITUTE

#### Detailed Methodology

- The survey was conducted on behalf of the International Republican Institute's <u>Center for Insights in Survey</u> <u>Research (CISR)</u> by <u>SIAR Research and Consulting</u>.
- Data was collected between July 6 and July 16, 2021, through computer-assisted telephone interviews administered via mobile and landline numbers.
- The sample consists of n=1,211 residents of Kyrgyzstan, aged 18 and older.
- A multi-stage sampling method was used to design a nationally-representative sample according to the National Statistical Committee of the Kyrgyz Republic's 2019 Demographic Yearbook of the Kyrgyz Republic (January 1, 2019). The sample was stratified by oblast/city and urbanicity.
  - An initial database of mobile and landline numbers was assembled that comprised two separate sources. Twothirds of the database's numbers are sourced from SIAR's proprietary database of previous survey participant phone numbers. SIAR's database is derived from phone numbers collected during nationally-representative surveys conducted throughout the past twelve months. The remaining third of the database's phone numbers are randomly generated from operators' area codes at the time of this study. Numbers were randomly selected from the combined database.
  - The respondent selection methodology depended on the type of line used to contact respondents. For mobile numbers, the mobile phone user is selected. For landline numbers shared by multiple individuals, the last birthday protocol is used for randomized respondent selection.
  - The data was weighted by age and gender according to the 2019 Demographic Yearbook of the Kyrgyz Republic.
- The response rate for the survey was 40%. The margin of error at the mid-range of the full sample does not exceed ±2.8 points at the 95% confidence level.
- Interviews were conducted in Kyrgyz (73%), Russian (25%), and Uzbek (2%).
- Cited bases are unweighted. Charts and graphs may not add up to 100% due to rounding.
- The survey was funded by the U.S. Agency for International Development.

#### Frequently Cited Disaggregate Bases

Disaggregate	Category	Base
	Age 18-35	n = 606
Age Brackets	Age 36-55	n = 404
	Age 56+	n = 201
Gender	Men	n = 563
	Women	n = 648
Urbanicity	Urban	n = 430
	Rural	n = 781
	Bishkek City	n = 213
	Chui Oblast	n = 183
	Issyk-Kul Oblast	n = 92
	*Naryn Oblast	n = 52
Oblast/City	*Talas Oblast	n = 47
	Osh Oblast	n = 240
	Jalal-Abad Oblast	n = 225
	Batken Oblast	n = 140
	Osh City	n = 140

Margin of error will vary with sample size n. Cited bases are unweighted.

\*Disaggregates for Naryn and Talas Oblasts should be interpreted with caution due to small sample size n.

### Geographical Key: 7 Oblasts and 2 Cities



Poll	Fieldwork Dates	Total Sample Size
Public Opinion Poll: Residents of Kyrgyzstan	Feb. 21 - Mar. 5, 2021	n = 1,200
Public Opinion Poll: Residents of Kyrgyzstan	Dec. 12 - Dec. 21, 2020	n = 1,200
Public Opinion Poll: Residents of Kyrgyzstan	Aug. 6 - Aug. 15, 2020	n = 1,223
Public Opinion Poll: Residents of Kyrgyzstan	Nov. 21 - Dec. 3, 2019	n = 1,483
Public Opinion Poll: Residents of Kyrgyzstan	Nov. 22 - Dec. 4, 2018	n = 1,500
Public Opinion Poll: Residents of Kyrgyzstan	Nov. 19 - Dec. 2, 2017	n = 1,500

#### About the Center for Insights In Survey Research (CISR)



Research and qualitative and quantitative public opinion data is a cornerstone of IRI's approach to programming. Our data ensures citizens' needs are at the center of the political debate and guide our projects' goals. To date, IRI has conducted more than 900 polls in over 100 countries, surveying more than 1.5 million people and measuring community attitudes on a wide range of issues.

IRI's research approach integrates CISR's methodological polling best practices protocol and field partner in-depth knowledge of the local research environment. This close collaboration begins at project design, with carefully calibrated sampling and instrument development, and continues throughout the entire fieldwork cycle to ensure the collection of reliable qualitative and quantitative data.

← For more of IRI's public opinion research, see <u>CISR's content</u>.

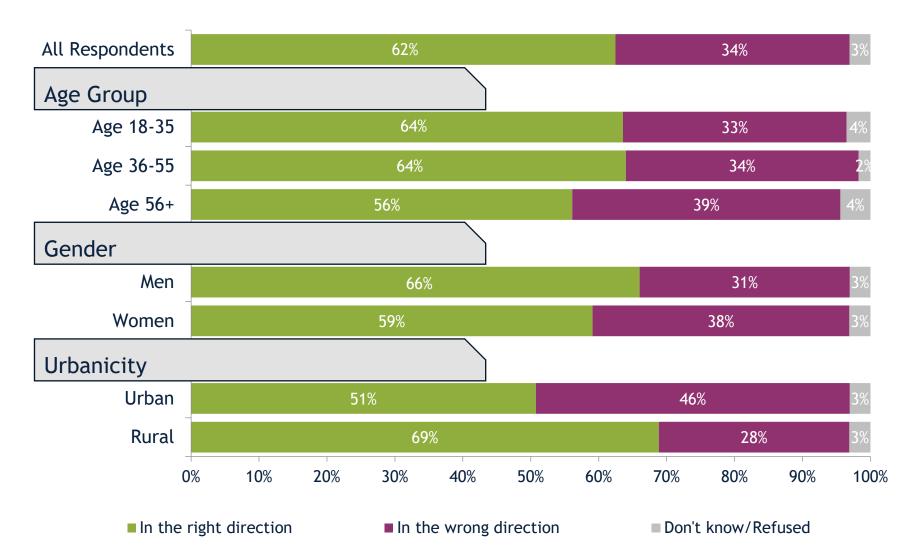
# National Outlook



A PROJECT OF THE INTERNATIONAL REPUBLICAN INSTITUTE

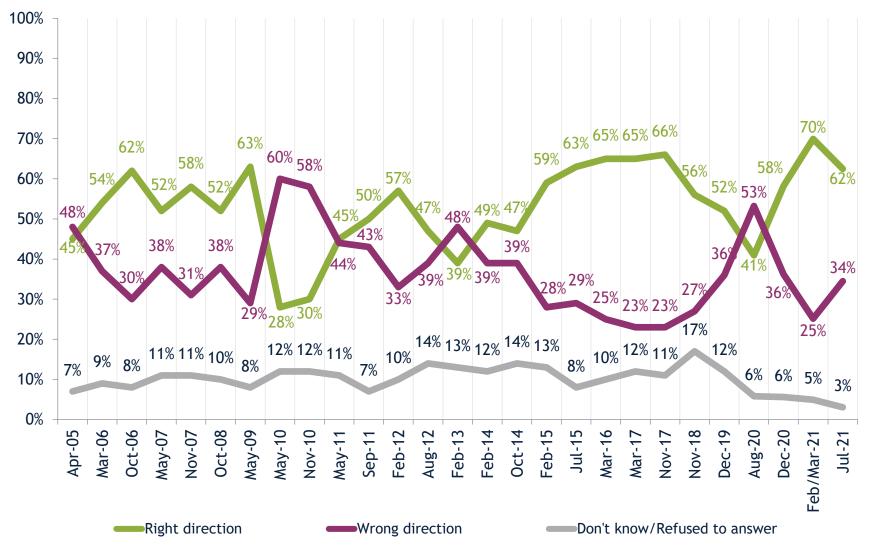


### In general, would you say that our country is heading in the right direction or in the wrong direction?



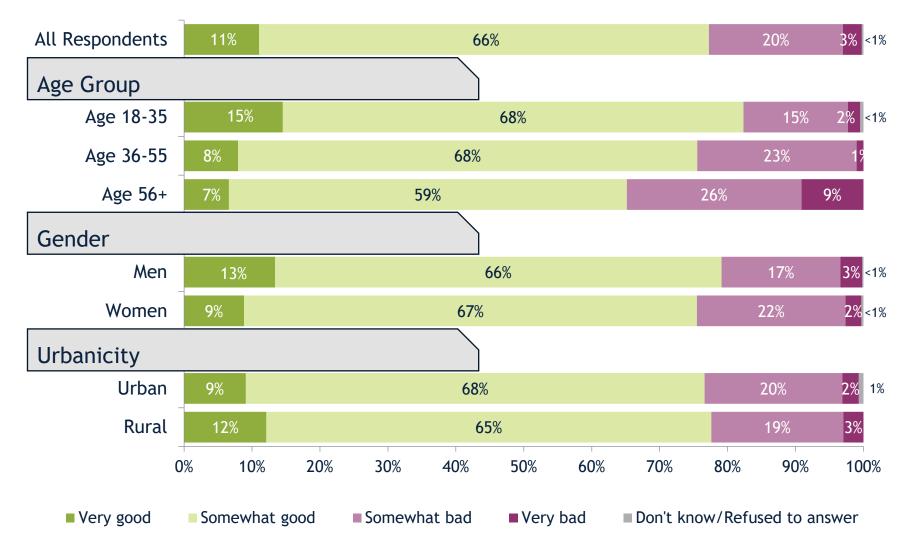
7

#### In general, would you say that our country is heading in the right direction or in the wrong direction?



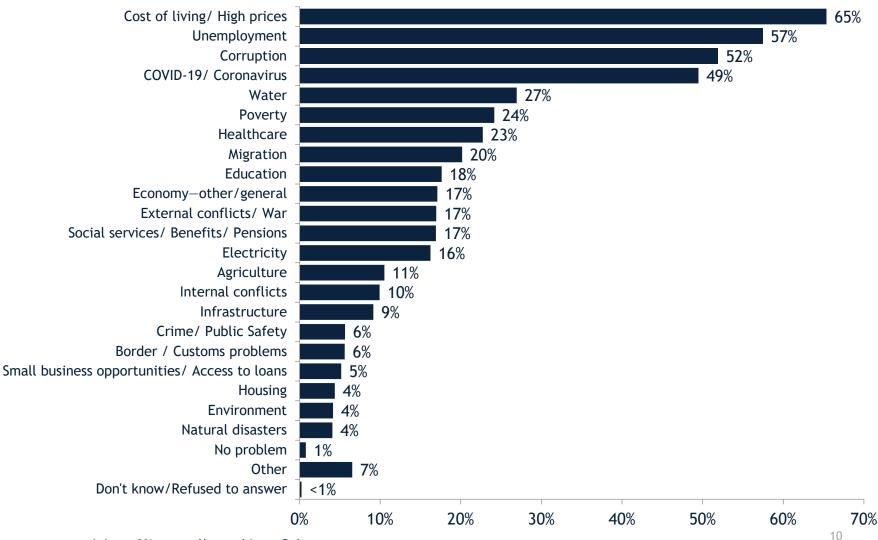
\*Comparison between polls in August 2020 or after, and polls before August 2020 should be treated with caution due to differing methodologies. The polls done before August 2020 were conducted via face-to-face interviews at respondents' homes. 8

#### How would you describe the current economic situation of your household?



#### What is the most important problem facing our country today?

#### (Spontaneous response; multiple responses permitted)



\*Responses receiving <3% are collapsed into Other.

# Democracy and Political Interest



A PROJECT OF THE INTERNATIONAL REPUBLICAN INSTITUTE



### Do you believe that democracy is the best possible form of government for our country today?



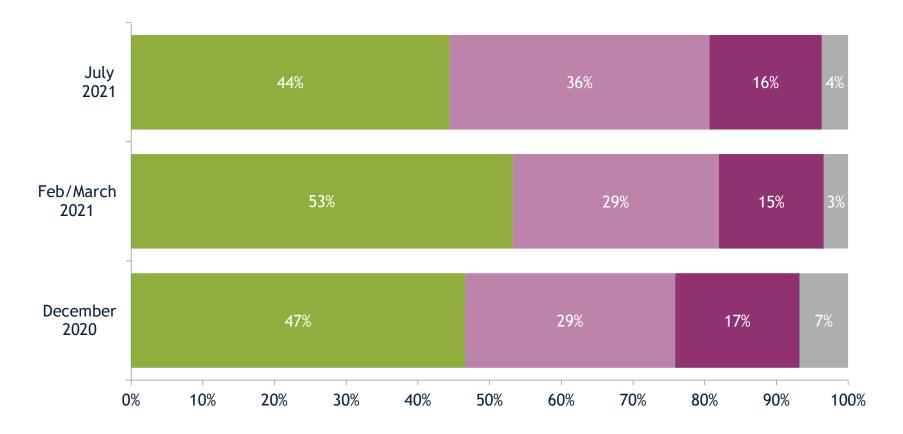
Yes, it is the best possible form of government for our country

No, there are other forms of government that could be equally good for our country

■ No, there are other forms of government that are better than democracy

Don't know/Refused to answer

### Do you believe that democracy is the best possible form of government for our country today?



Yes, it is the best possible form of government for our country

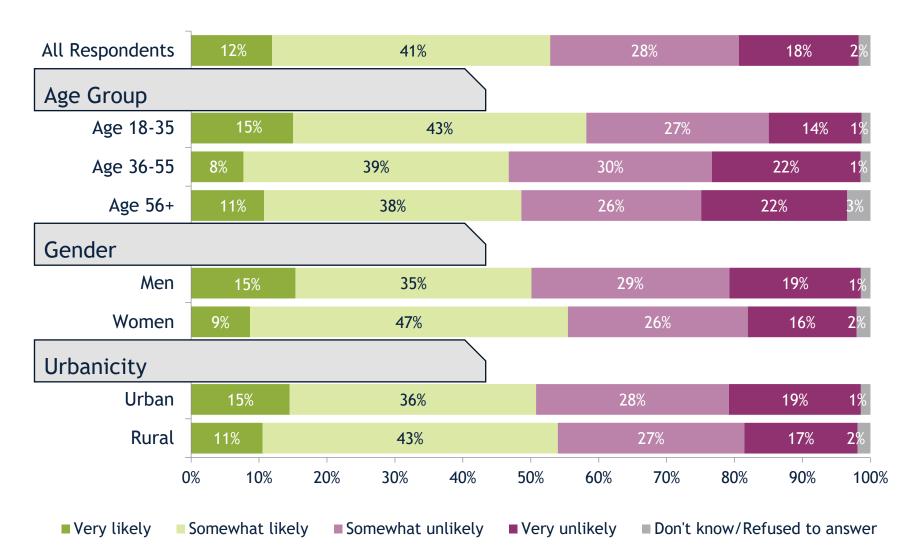
■ No, there are other forms of government that could be equally good for our country

■ No, there are other forms of government that are better than democracy

Don't know/Refused to answer

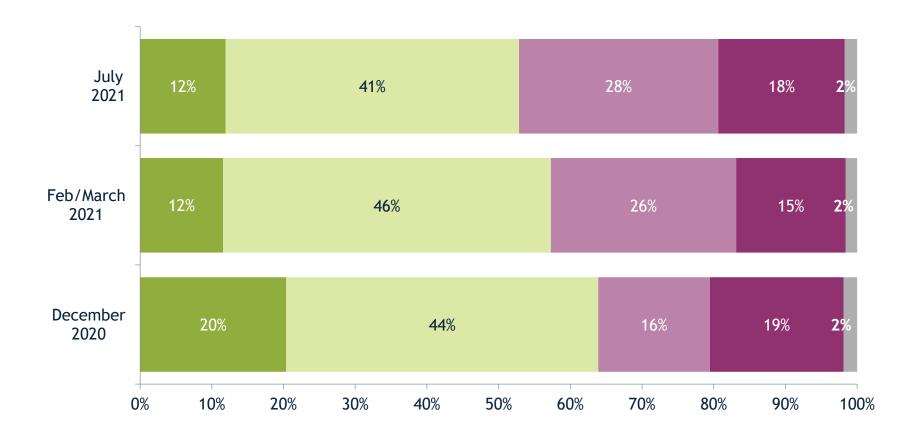
#### Political Influence 1/2

### How likely or unlikely are ordinary people to be able to influence decisions made in our country?



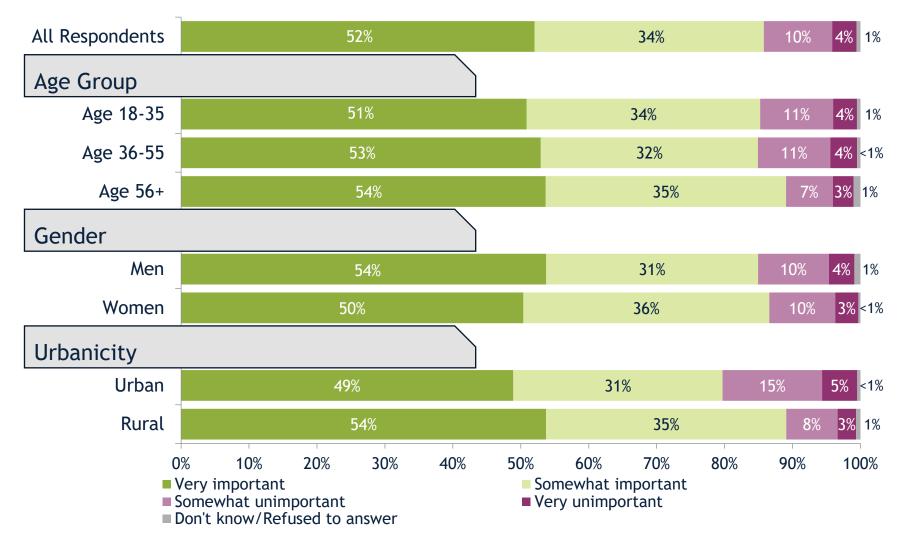
#### Political Influence 2/2

### How likely or unlikely are ordinary people to be able to influence decisions made in our country?



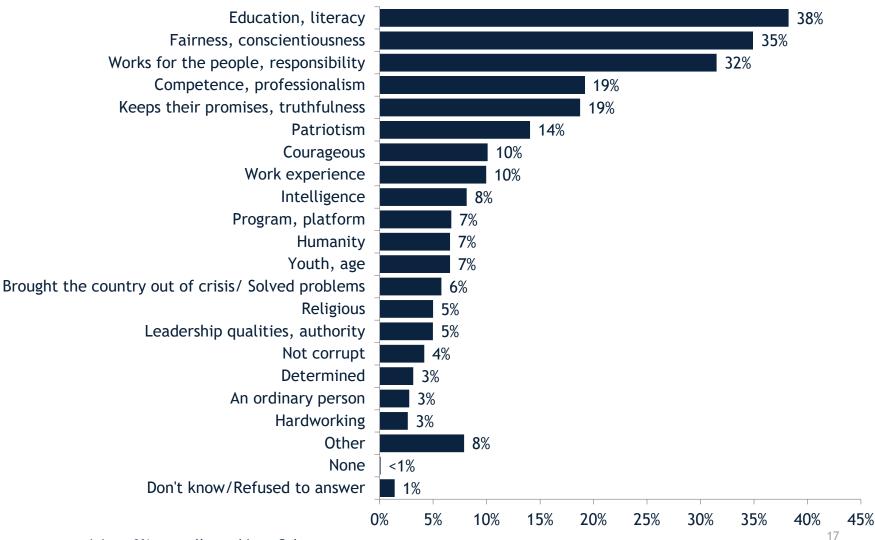
Very likely Somewhat likely Somewhat unlikely Very unlikely Don't know/Refused to answer

How important or unimportant is it that all members of our country's adult population, including women, young adults, minorities, and people with disabilities, are included in political decision making?



### What factors are most important to you in determining whether or not you will vote for a candidate?

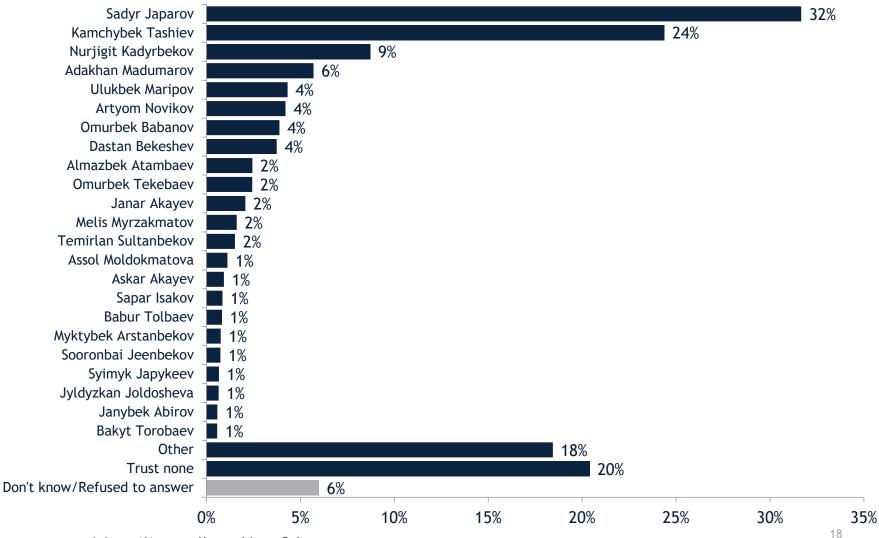
(Spontaneous response; multiple responses permitted)



\*Responses receiving <3% are collapsed into Other.

#### Which politicians or public persons do you trust the most?

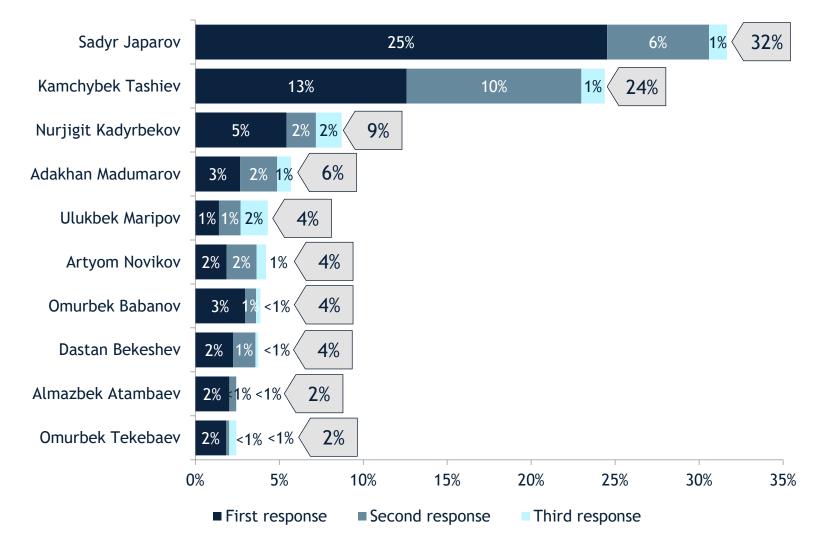
#### (Spontaneous response; multiple responses permitted)



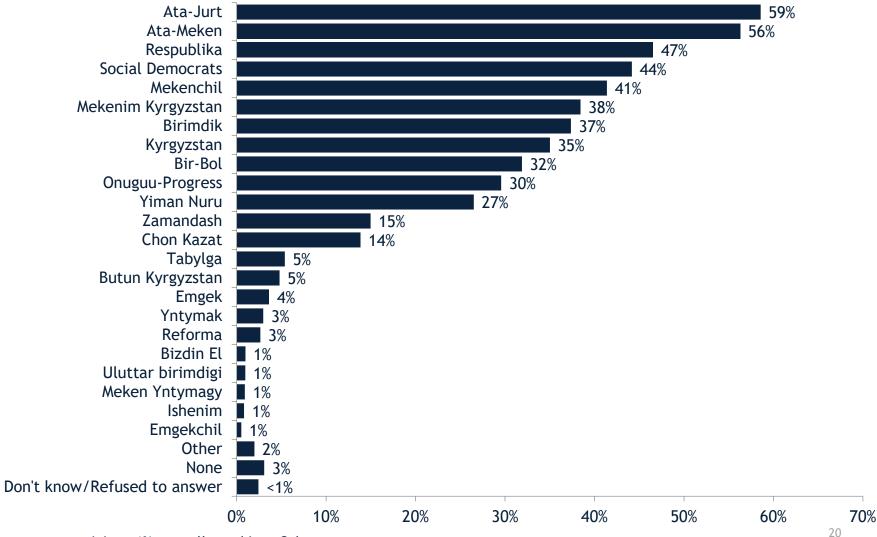
\*Responses receiving <1% are collapsed into Other.

#### Which politicians or public persons do you trust the most?

#### (Up to three responses permitted; Top-10 most trusted politicians displayed)

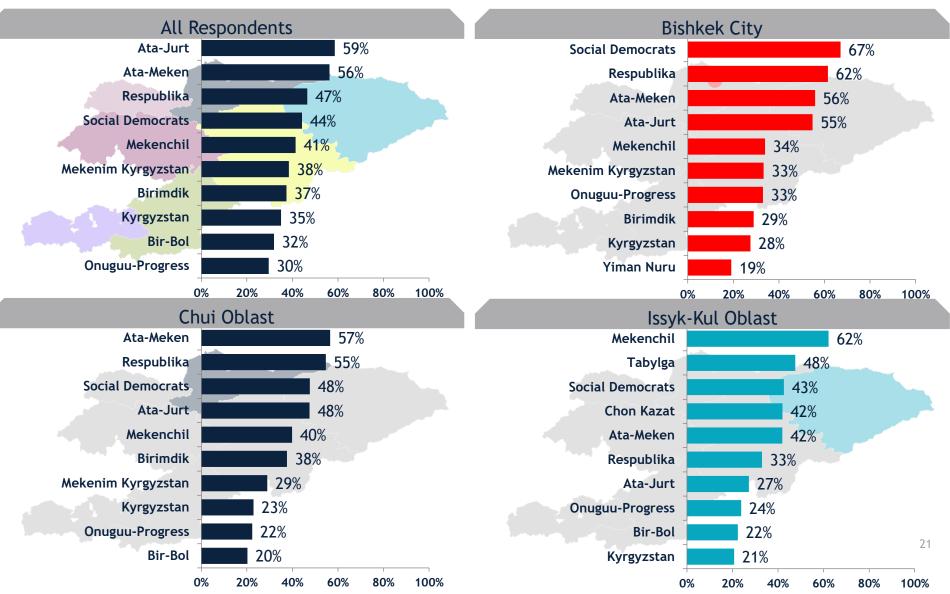


#### (Spontaneous response; multiple responses permitted)

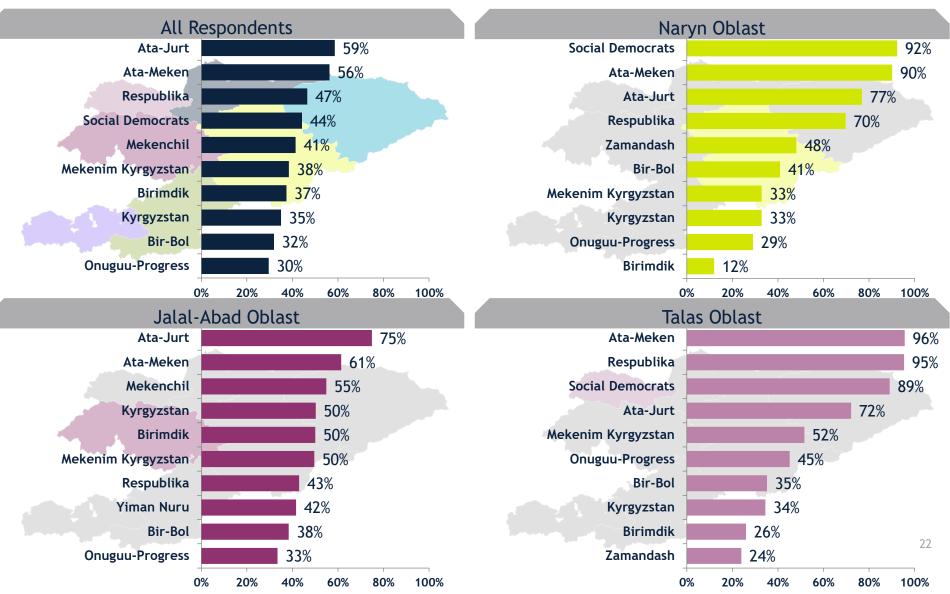


\*Responses receiving <1% are collapsed into Other.

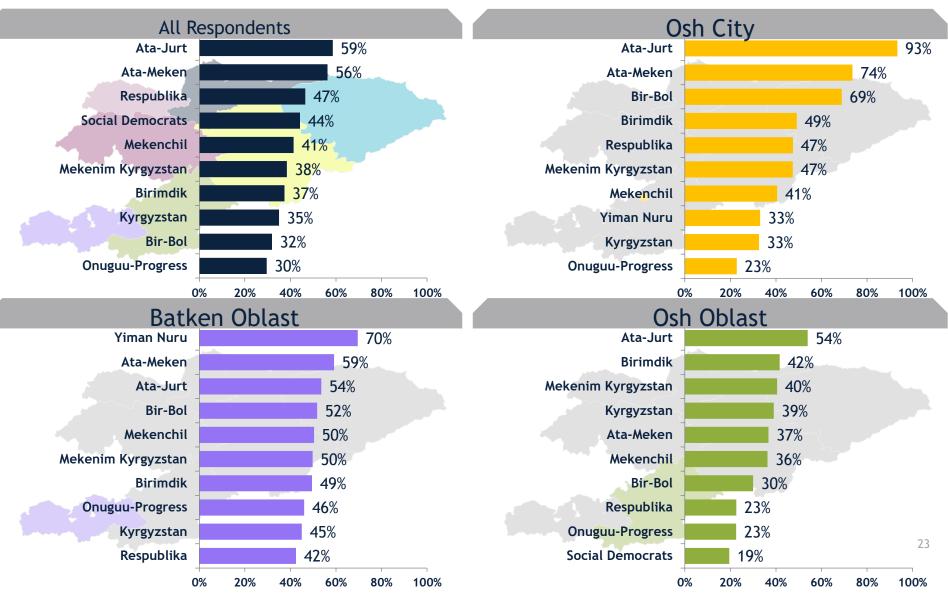
(Spontaneous response; multiple responses permitted; *Top-10 responses displayed*)



(Spontaneous response; multiple responses permitted; *Top-10 responses displayed*)



(Spontaneous response; multiple responses permitted; Top-10 responses displayed)



#### For each of following items, [... do] they have great influence, some influence, not much influence, or no influence at all on your views of political parties?

Opinions of respected people	19%			<b>39</b> %	<b>19</b> %	22%	1%
Meetings with politicians	15%	15%		37% 24%		23%	1%
Candidates/politicians debates	16%		34%		22%	26%	1%
Social media	13%		31%		24%	30%	2%
Visits of party or candidate representatives to your house	6%	24%		22%		46%	2%
Candidates giving away food or supplies in your district	6%	21%	1	8%	Ę	53%	2%
Personal letters to you from the candidate	<mark>3% 19%</mark> 21%		/ 0	54%		2%	
TV ads	5%	16%	<b>19</b> %		58	%	1%
Phone calls to your house from the political party or candidate	<mark>3%</mark> 1	8%	20%		57	%	<b>2</b> %
Articles in newspapers about the candidates	2 <mark>% 13%</mark>		18%		66%		1%
Billboards	<mark>3%</mark> 11%		21%		64%		1%
Brochures, pamphlets	<mark>2% 11%</mark>		22%		64%		1%
Slogans, text messages on vehicles	<mark>2% 11%</mark>	19	9%		67%		1%
Radio ads	2% 10%	14%			73%		2%
Paid ads in newspapers for the candidate or party	1% <b>8</b> %	16%			74%		1%
	)%	20%	, )	40%	60%	80%	100

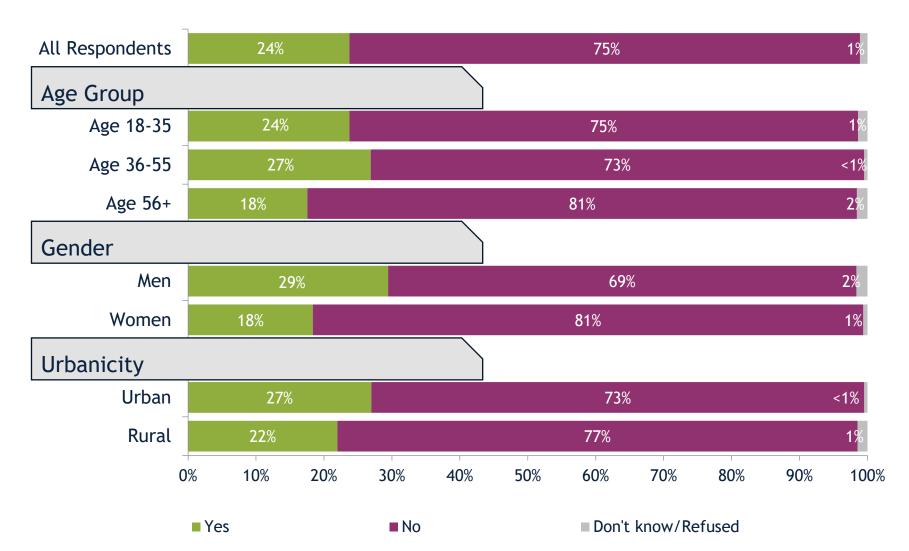
■ Great influence ■ Some influence ■ Not much influence ■ No influence at all ■ Don't know/Refused to answer

# Electoral Confidence and Integrity



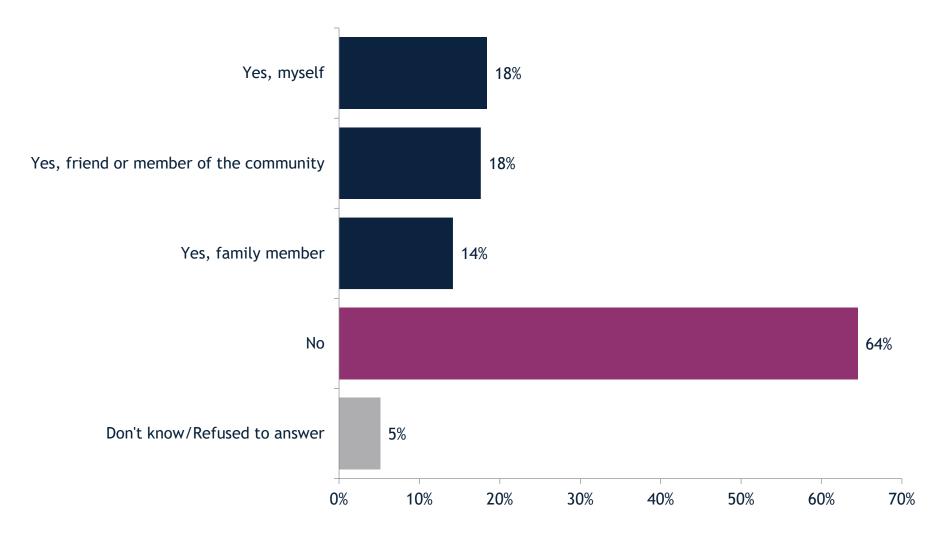
A PROJECT OF THE INTERNATIONAL REPUBLICAN INSTITUTE

During the last local election, did anyone offer you money, gifts, or some other incentive in exchange for your vote?



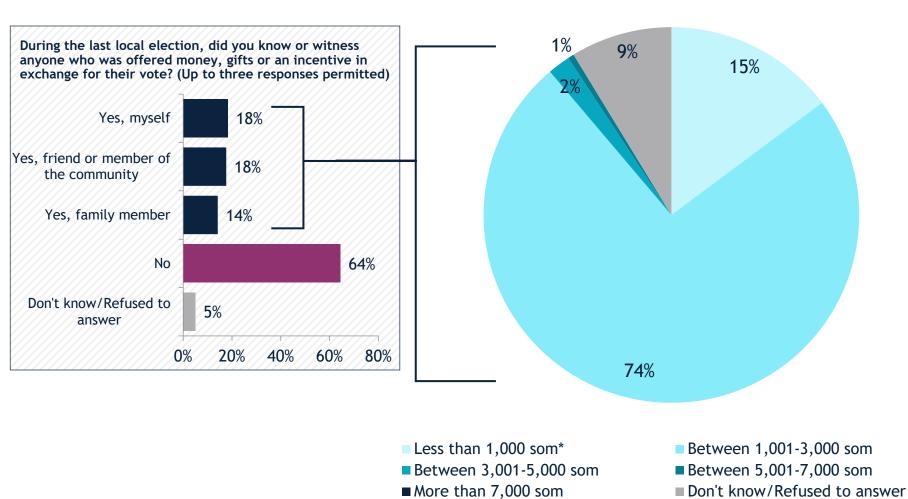
During the last local election, did you know or witness anyone who was offered money, gifts or an incentive in exchange for their vote?

(Up to three responses permitted)



#### If yes, how much were [you/they] offered in exchange for [your/their] vote?

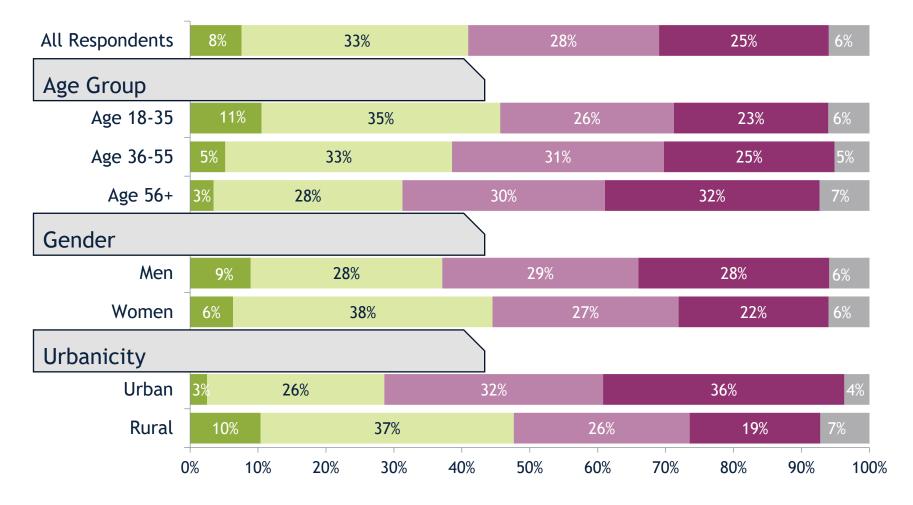
(Among those who know of or witnessed money, gifts or an incentive being offered in exchange for votes, n=367)



\**Note*: Exchange rate of 1,000 som to \$11.81 USD as of August 5, 2021 per OANDA

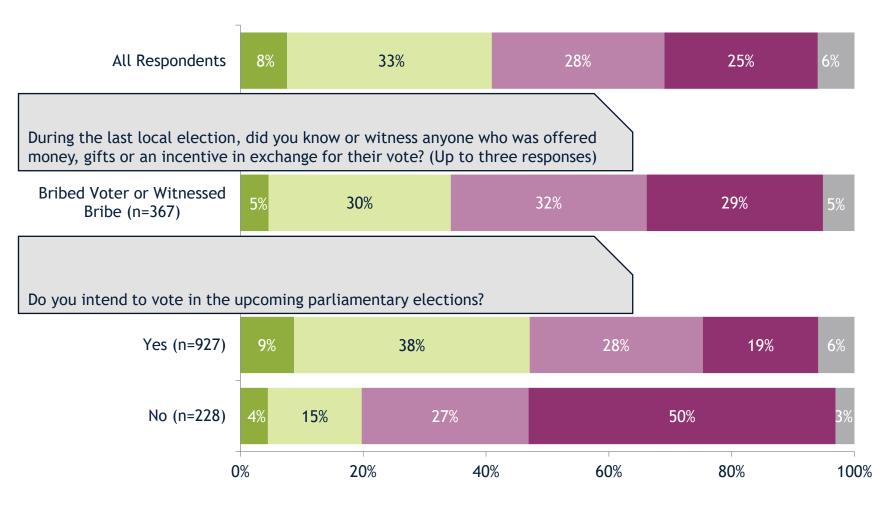
CEC E

How effective or ineffective do you believe the Central Election Commission is in the management and oversight of elections in Kyrgyzstan?



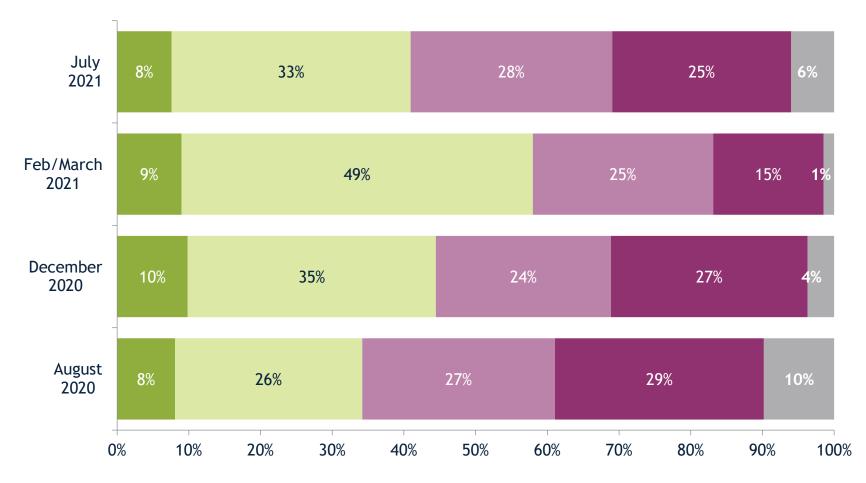
■ Very effective ■ Somewhat effective ■ Somewhat ineffective ■ Very ineffective ■ Don't know/Refused to answer

How effective or ineffective do you believe the Central Election Commission is in the management and oversight of elections in Kyrgyzstan?



■ Very effective ■ Somewhat effective ■ Somewhat ineffective ■ Very ineffective ■ Don't know/Refused to answer

How effective or ineffective do you believe the Central Election Commission is in the management and oversight of elections in Kyrgyzstan?



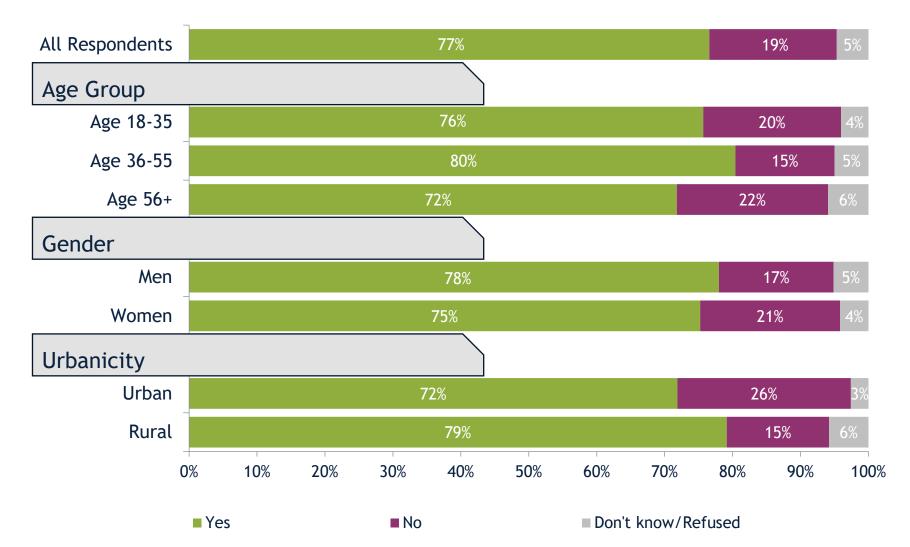
Very effective Somewhat effective Somewhat ineffective Very ineffective Don't know/Refused to answer

# **Upcoming Elections**



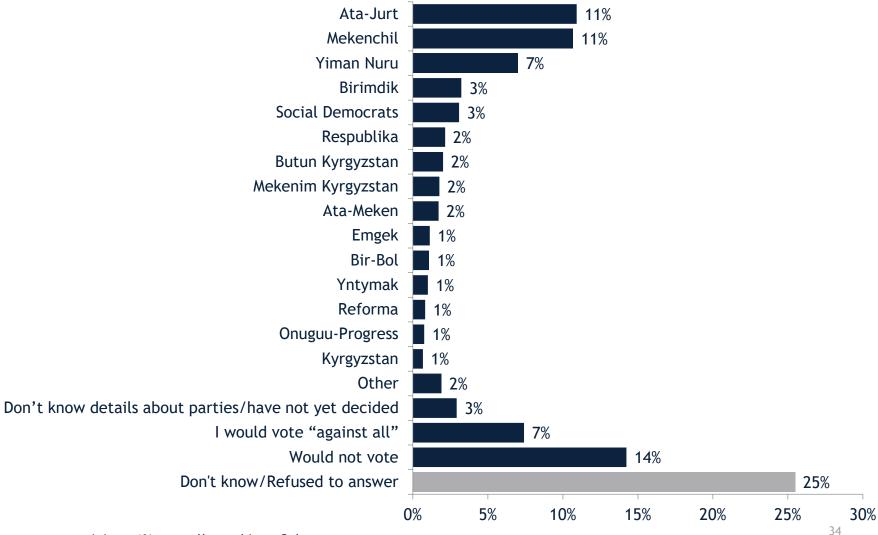
A PROJECT OF THE INTERNATIONAL REPUBLICAN INSTITUTE

### Do you intend to vote in upcoming elections?



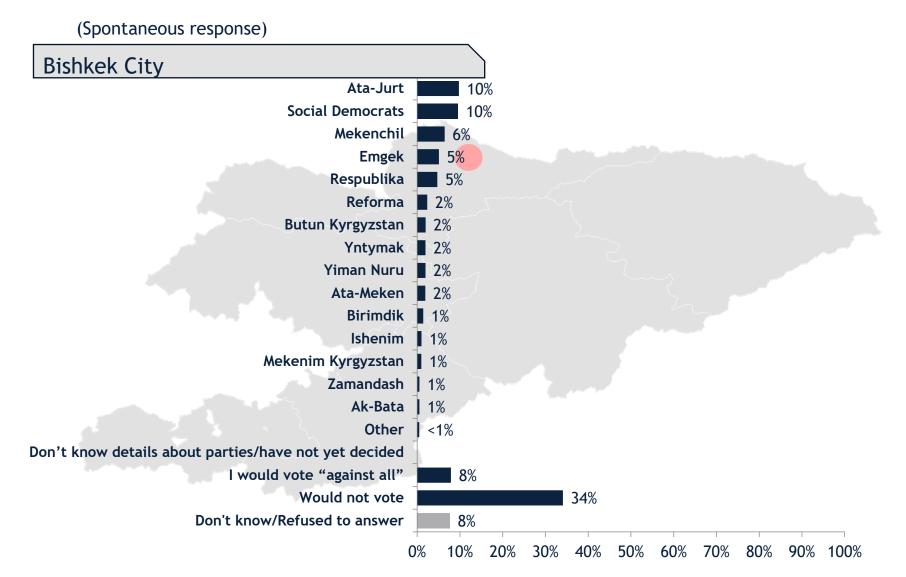
### If the parliamentary elections were held next Sunday, for which party would you vote?

(Spontaneous response)

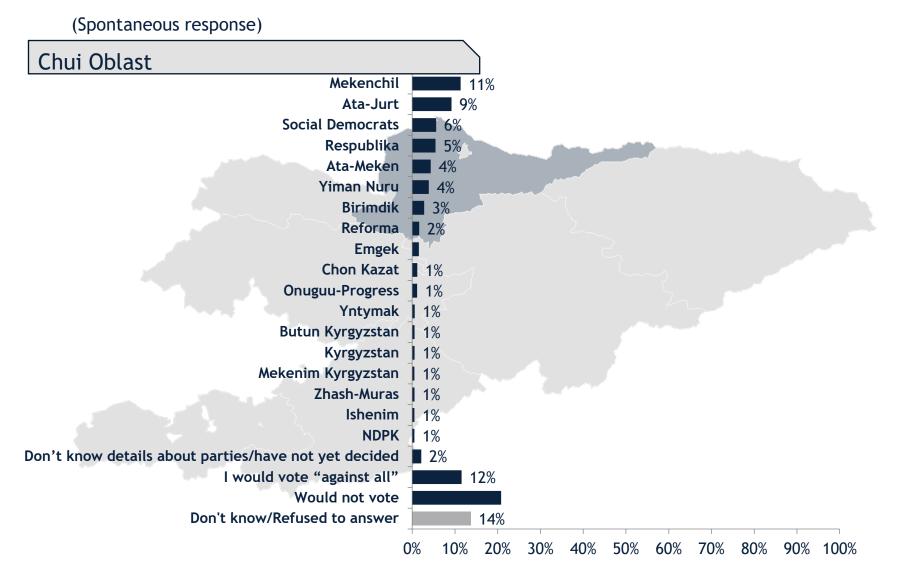


\*Responses receiving <1% are collapsed into Other.

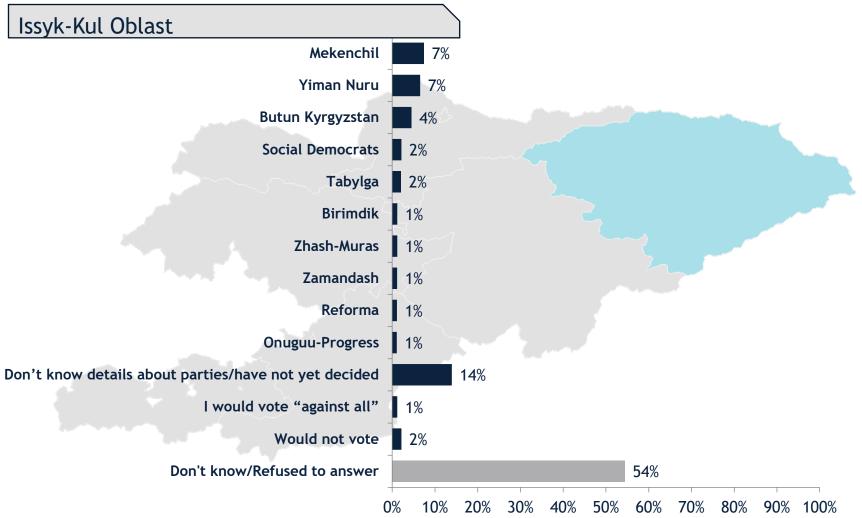
### If the parliamentary elections were held next Sunday, for which party would you vote?

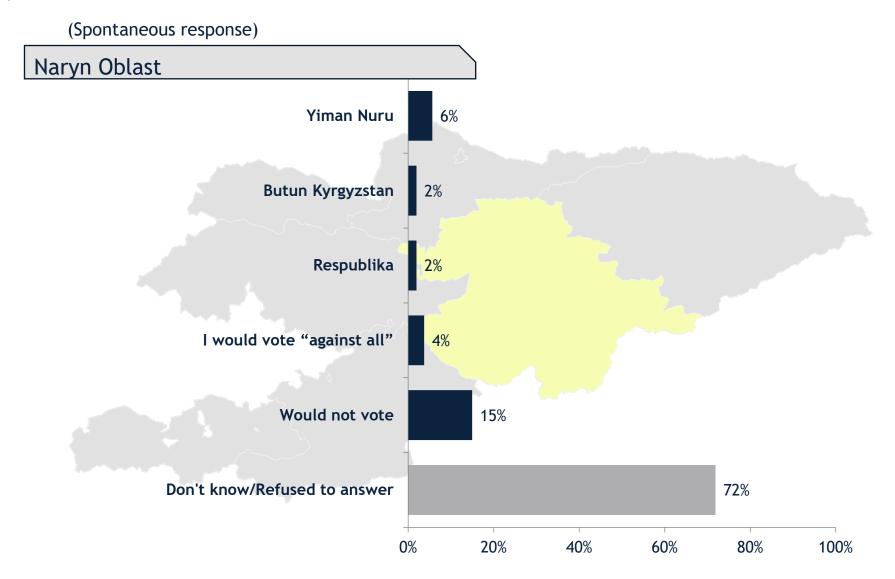


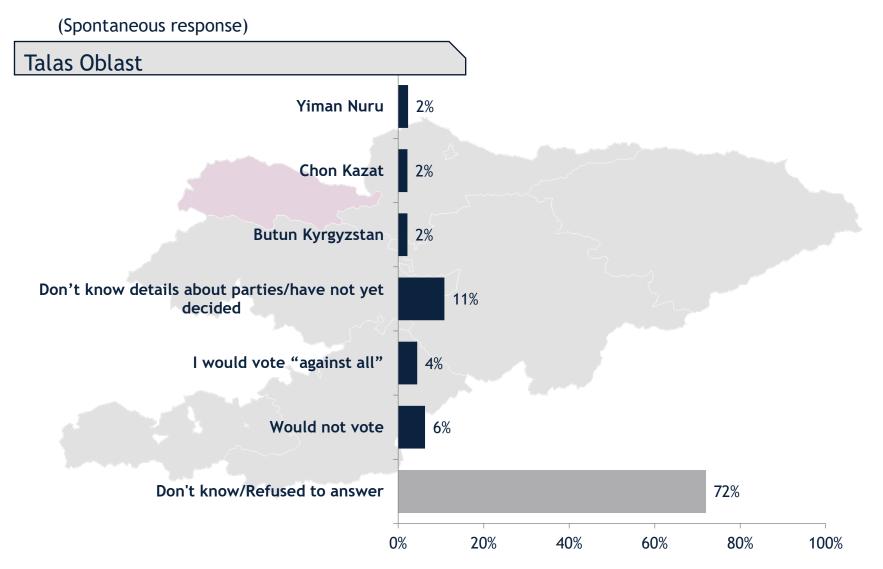
## If the parliamentary elections were held next Sunday, for which party would you vote?

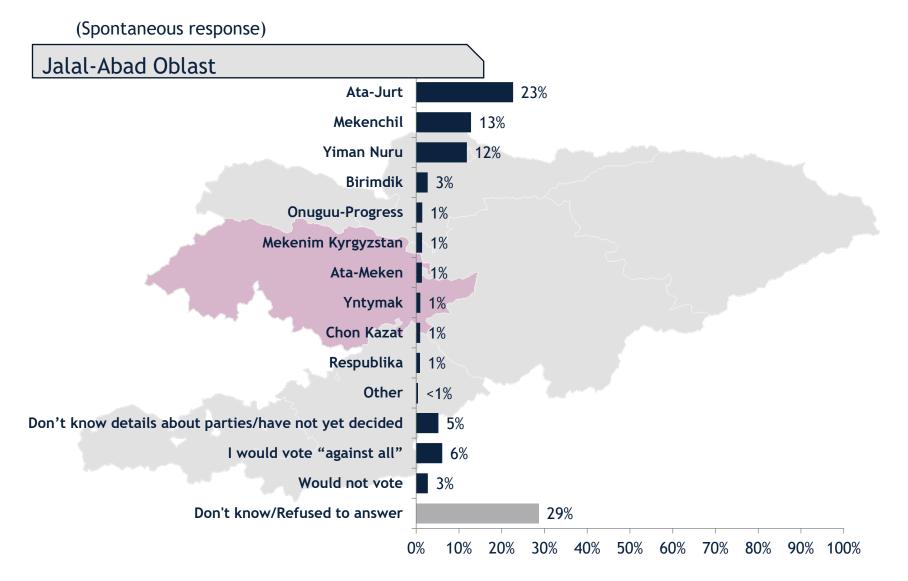


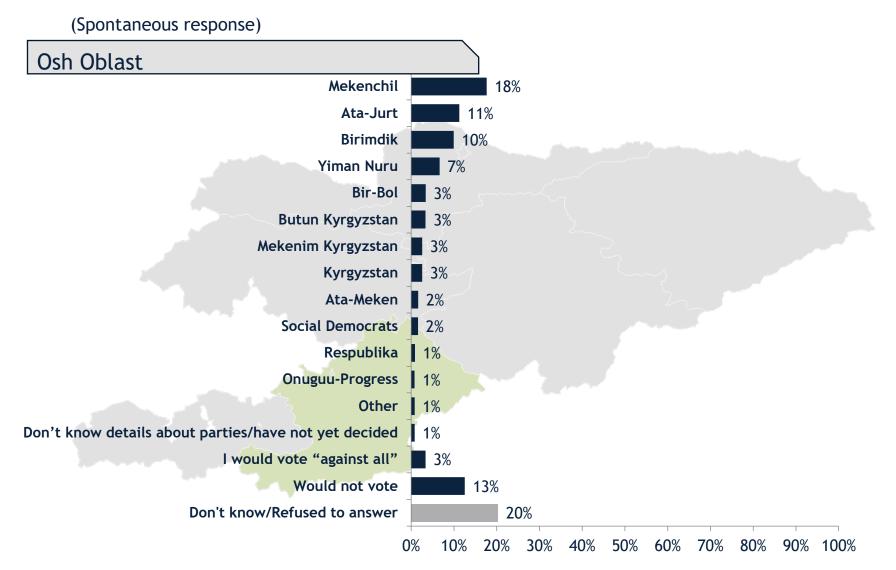


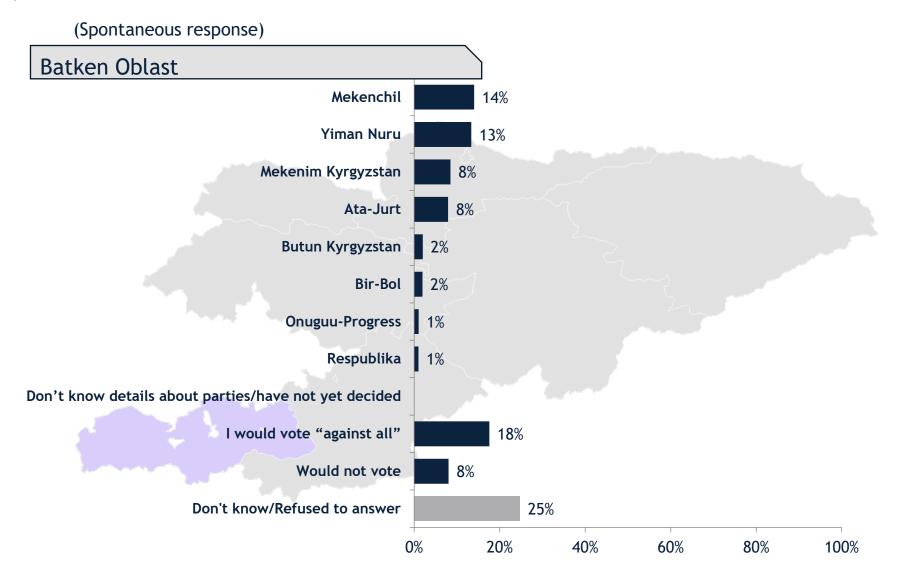


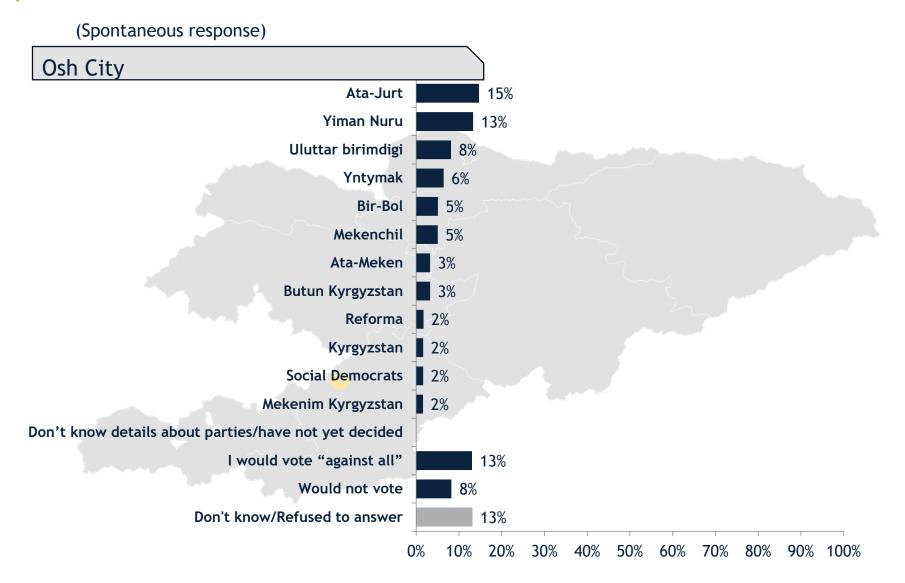












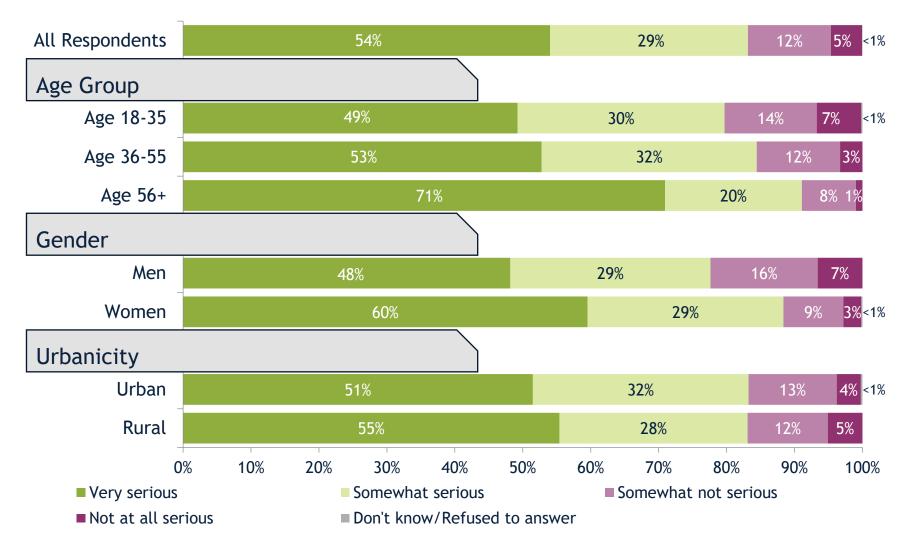
# Coronavirus



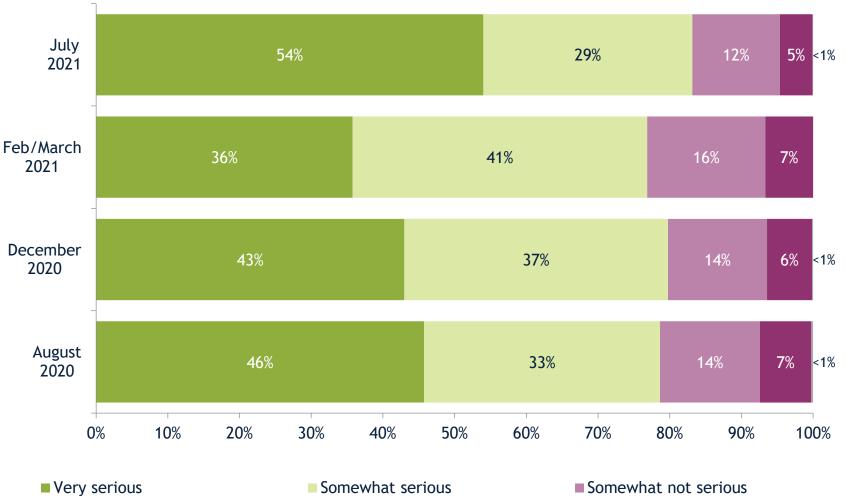
A PROJECT OF THE INTERNATIONAL REPUBLICAN INSTITUTE



### To what extent is the Coronavirus a concern for you?



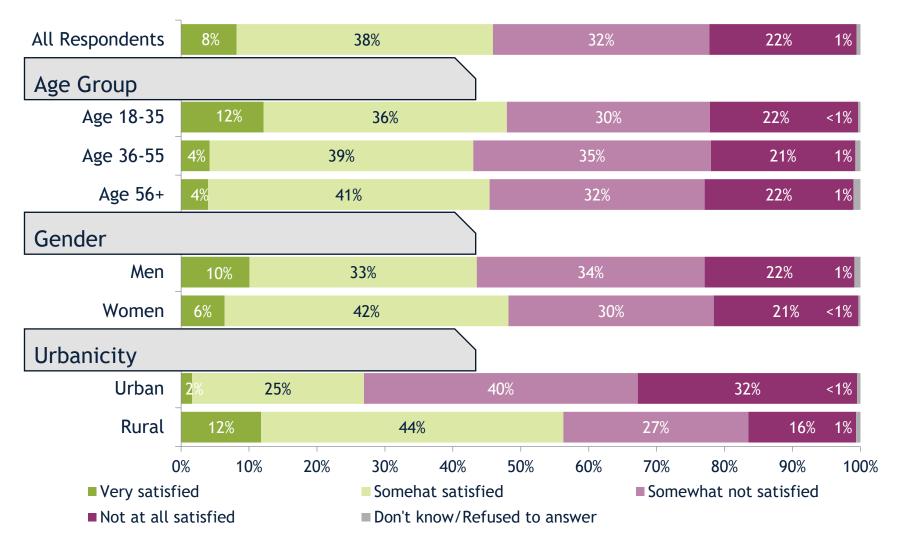
### To what extent is the Coronavirus a concern for you?



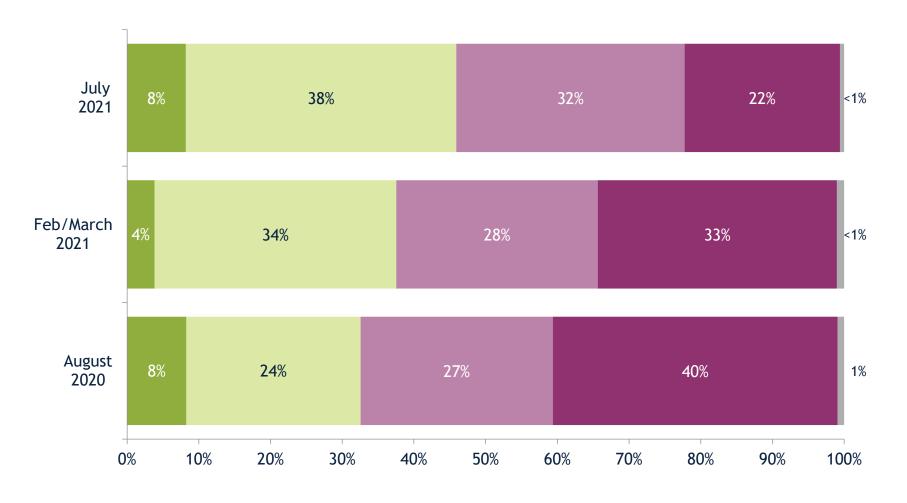
Not at all serious

Don't know/Refused to answer

## To what extent are you satisfied with the government's response to the Coronavirus?



## To what extent are you satisfied with the government's response to the Coronavirus?



Very satisfied

Somehat satisfied
Don't know/Refused to answer

Somewhat not satisfied

Not at all satisfied

48

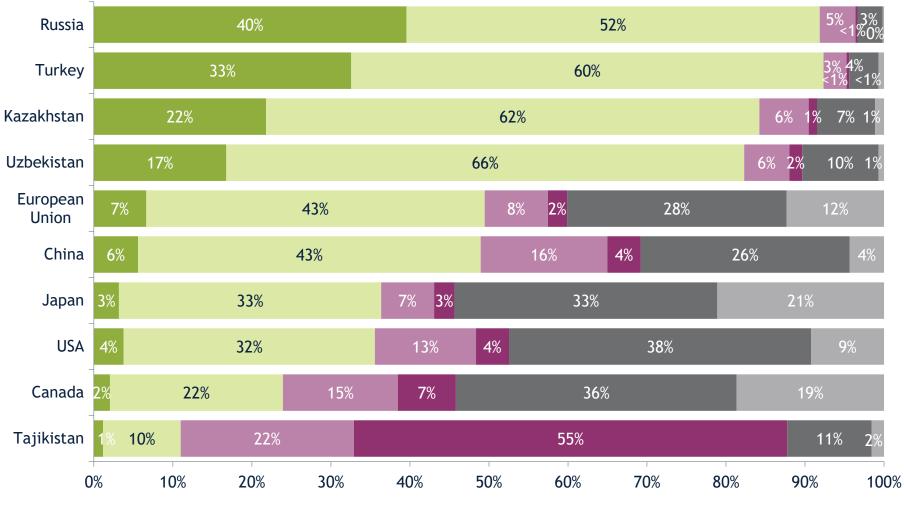
# Foreign Relations



A PROJECT OF THE INTERNATIONAL REPUBLICAN INSTITUTE

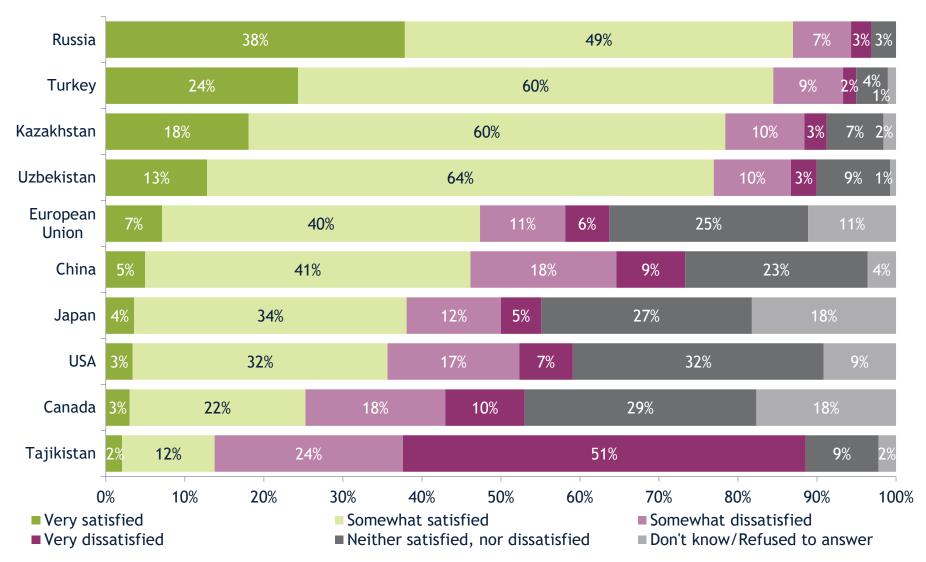


### How would you assess the current relations between Kyrgyzstan and...



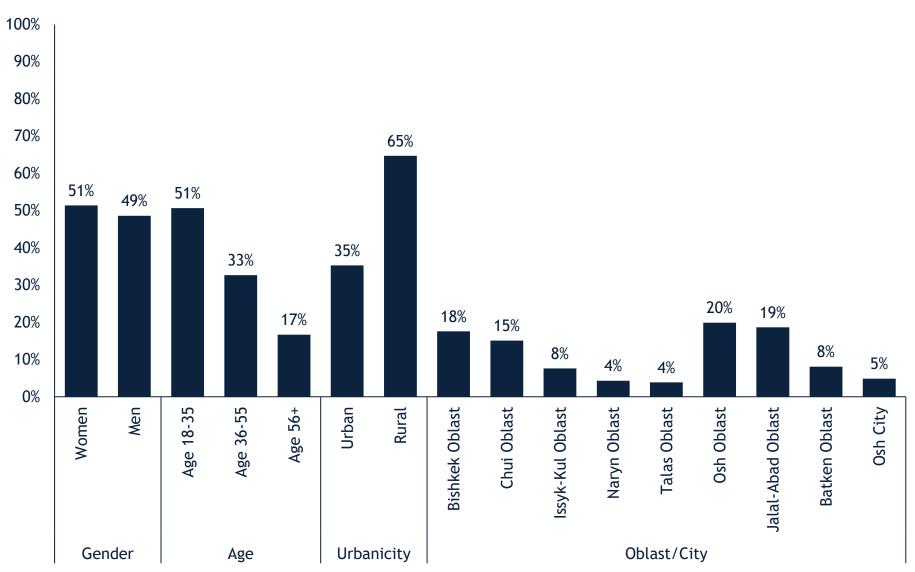
■ Very good ■ Somewhat good ■ Somewhat bad ■ Very bad ■ Neither good nor bad ■ Don't know/Refused to answer

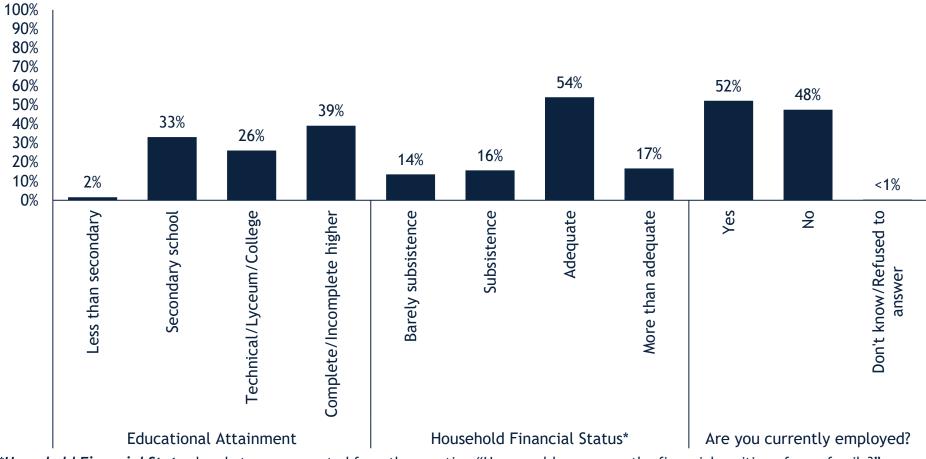
To what extent are you satisfied with the national government's policy towards...





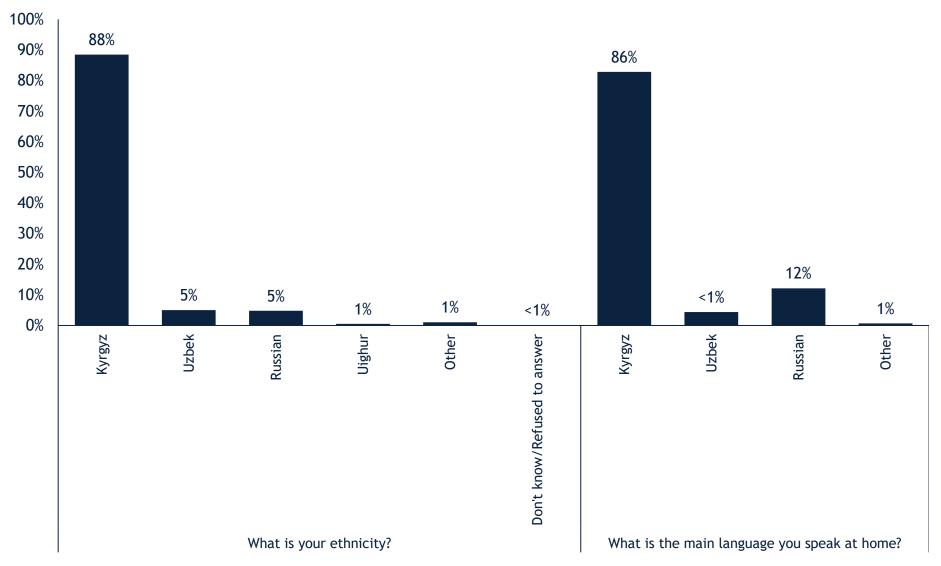
A PROJECT OF THE INTERNATIONAL REPUBLICAN INSTITUTE





\*Household Financial Status brackets are generated from the question "How would you assess the financial position of your family?"

- **Barely subsistence** = "Money does not suffice even for food stuffs" and "Money suffices only for food, but nothing else, it does not suffice to pay the utilities bills"
- Subsistence = "Money suffices for food, but purchase of clothes causes difficulties"
- *Adequate* = "Income suffices for food and clothes, but purchase of expensive durable things, such as TV set, refrigerator is a problem"
- *More than adequate* = "We can easily get durable things, but purchase of really expensive things, such as car, is a big problem for us" and "At the present time we can afford much a car, a summer residence, travel abroad"



Center for Insights in Survey Research 202.408.9450 | info@IRI.org

www.IRI.org | @IRI\_Polls







